#### **UNITED STATES** SECURITIES AND EXCHANGE COMMISSION

Washington, DC 20549

#### FORM 8-K

#### CURRENT REPORT Pursuant to Section 13 OR 15 (d) of the Securities Exchange Act of 1934

Date of Report (Date of Earliest Event Reported): April 13, 2020

#### **OCUGEN, INC.**

(Exact Name of Registrant as Specified in its Charter)

Delaware (State or Other Jurisdiction of Incorporation)

001-36751 (Commission File Number)

04-3522315 (I.R.S. Employer Identification Number)

5 Great Valley Parkway, Suite 160 Malvern, Pennsylvania 19355 (484) 328-4701 (Addresses, including zip code, and telephone numbers, including area code, of principal executive offices)

N/A

(Former Name or Former Address, if Changed Since Last Report)

Check the appropriate box below if the Form 8-K filing is intended to simultaneously satisfy the filing obligation of the registrant under any of the following provisions:

0 Written communications pursuant to Rule 425 under the Securities Act (17 CFR 230.425)

0 Soliciting material pursuant to Rule 14a–12 under the Exchange Act (17 CFR 240.14a–12)

0 Pre-commencement communications pursuant to Rule 14d-2(b) under the Exchange Act (17 CFR 240.14d-2(b))

0 Pre-commencement communications pursuant to Rule 13e-4(c) under the Exchange Act (17 CFR 240.13e-4(c))

#### Securities registered pursuant to Section 12(b) of the Act:

Title of each class	Trading Symbol(s)	Name of each exchange on which registered
Common Stock, \$0.01 par value per share	OCGN	The Nasdaq Stock Market LLC
		(The Nasdaq Capital Market)

Indicate by check mark whether the registrant is an emerging growth company as defined in Rule 405 of the Securities Act of 1933 (§230.405 of this chapter) or Rule 12b-2 of the Securities Exchange Act of 1934 (§240.12b-2 of this chapter).

Emerging growth company 0

\_

If an emerging growth company, indicate by check mark if the registrant has elected not to use the extended transition period for complying with any new or revised financial accounting standards provided pursuant to Section 13(a) of the Exchange Act. 0

#### Item 7.01 Regulation FD Disclosure

Attached as Exhibit 99.1 and furnished for purposes of Regulation FD is a presentation that Ocugen, Inc. ("Ocugen") will post on its website on April 13, 2020 and may use from time to time in presentations or discussions with investors, analysts and other parties.

The information in this Item 7.01 (including Exhibit 99.1) is being furnished solely to satisfy the requirements of Regulation FD and shall not be deemed to be "filed" for the purposes of Section 18 of the Securities Exchange Act of 1934 (the "Exchange Act") or otherwise subject to the liabilities of that Section, nor shall it be deemed to be incorporated by reference in any filing under the Securities Act of 1933 or the Exchange Act.

1

#### Item 9.01 Financial Statements and Exhibits

The following exhibit is being filed herewith:

#### (d) Exhibits

Exhibit No. 99.1

Ocugen, Inc. Presentation

Document

#### SIGNATURE

By:

Pursuant to the requirements of the Securities Exchange Act of 1934, as amended, the registrant has duly caused this report to be signed on its behalf by the undersigned hereunto duly authorized.

Date: April 13, 2020

OCUGEN, INC.

/s/ Shankar Musunuri

Name: Shankar Musunuri Title: Chief Executive Officer and Chairman

2



# Developing Transformative Therapies to Treat the Whole Eye

NASDAQ: OCGN



Corporate Deck


### **Forward Looking Statement**

This presentation contains forward-looking statements that involve substantial risks and uncertainties. All statements, other than statements of historical facts, contained in this presentation, including statements regarding our business strategy, future results of operations and financial position, prospective products, product approvals, research and development costs, timing and likelihood of success, estimated market size or growth, and plans and objectives of management for future operations, are forward-looking statements. When used in this presentation, the words "anticipate," "believe," "contemplate," "continue," "could," "estimate," "expect," "intend," "may," "plan," "potential," "predict," "project," "should," "target," "would," and similar expressions are intended to identify forward-looking statements, although not all forward-looking statements contain these identifying words.

Forward-looking statements involve known and unknown risks, uncertainties and other factors, including those risks set forth in the Company's filings with the Securities and Exchange Commission, which are available at www.sec.gov, that may cause our actual results, performance or achievements to be materially different from any future results, performance or achievements expressed or implied by the forward-looking statements. Forward-looking statements are based on our management's beliefs and assumptions and information available to management as of the date of this presentation. Our actual future results may be materially different from what we expect. Except as required by law, we assume no obligation to update these forward-looking statements publicly, or to update the reasons actual results could differ materially from those anticipated in the forward-looking statements, even if new information becomes available in the future.

This presentation includes estimates by us of statistical data relating to market size and growth and other estimated data about our industry. This data involves a number of assumptions and limitations, and you are cautioned not to give undue weight to such estimates. This presentation also includes statistical and other industry and market data that obtained from industry publications and research, surveys and studies conducted by third parties. Industry publications and third-party research, surveys and studies generally indicate that their information has been obtained from sources believed to be reliable, although they do not guarantee the accuracy or completeness of such information. While believe these industry publications and third-party research, surveys and studies are reliable, we have not independently verified such data.

This communication shall not constitute an offer to sell or the solicitation of an offer to sell or the solicitation of an offer to buy any securities, nor shall there be any sale of securit in any jurisdiction in which such offer, solicitation or sale would be unlawful prior to registration or qualification under the securities laws of any such jurisdiction. No offering of securities shall be made except by means of a prospectus meeting the requirements of Section 10 of the Securities Act of 1933, as amended.





Company Highlights						
OCG (NASD	B	Diversified Portfolio				
THREE WAVES OF TECHNOLOGICAL INNOVATION						
	SMALL MOLECULE PHASE 3 RARE DISEASE ASSET OCU300 for ocular Graft Versus Host Disease (oGVHD)	Strategic Gene Therap Manufacturing Partners				
	MODIFIER GENE THERAPY PLATFORM OCU400 for Inherited Retinal Diseases OCU410 for Dry AMD					
	NOVEL BIOLOGIC THERAPIES FOR RETINAL DISEASES OCU200 for DME, Diabetic Retinopathy, Wet AMD	CanSinoBIO				
Socugen ©2	020 Ocugen. All Rights Reserved.	4				

### **Experienced Leadership Team**

- Diverse experience in large pharma, signature biotech, and small companies
- Development, Manufacturing and Commercialization expertise provides know-how to take pipeline from preclinical to market

Shankar Musunuri, PhD, MBA Chairman, CEO and Co-Founder		Pfizer	AMYLIN
Sanjay Subramanian, MBA Chief Financial Officer	Pharmaceuticals	BAUSCH He	ealth <u>GM</u>
Daniel Jorgensen, MD, MPH, MBA Chief Medical Officer	CDC	Pfizer	Aventis
Rasappa Arumugham, PhD Chief Scientific Officer		Pfizer	
Vijay Tammara, PhD Senior Vice President, Regulatory & Quality	FDA		
Kelly Beck, MBA Vice President, Investor Relations & Administration	tengion Reperudor moderne Bogen to Me	DrugDev - Schult over	PRAHEALTHSCIENCES
COCUZED ©2020 Ocugen. All Rights Reserved.			

## **Three Waves of Technological Innovation**

<b>9</b>	Indication		Prevalence (US)	Preclinical	Phase 1	Phase 2	Phase
OCULAR SURFACE L	DISEASE (small molecule)		ία.				
OCU300	oGVHD	Orphan US	63,000				
NODIFIER GENE TH	ERAPY PLATFORM						
	NR2E3 Mutation-Associated Retinal Degeneration	Orphan US	500-600				
OCU400 AAV-NR2E3	CEP290 Mutation-Associated Retinal Degeneration	Orphan US	2,500-3,000				
	RHO Mutation-Associated Re tinal Degeneration		10,400-12,700				
OCU410 AAV-RORA	Dry AMD		9-10M				
RETINAL DISEASES	(novel biologics)						
	Diabetic Macular Edema		745,000				
OCU200 Tumstatin-	Diabetic Retinopathy		7.7M				
Transferrin	Wet AMD		1.1M				
💿 ocuge							

### OCU300: oGVHD

Near-term Commercialization Opportunity Potential to be First FDA Approved Treatment

### OCU300 for oGVHD: Unmet Need for Patients with Rare Ocular Disease

#### **Ocular Graft vs Host Disease (oGVHD)**

- Autoimmune disease that occurs in allogeneic bone marrow transplant (BMT) patients
  - Donor derived leukocytes attack recipient ocular tissue
- Patients encounter dry, tearless eyes, vision issues, severe pain, discomfort, and potential ocular scarring
- May lead to significant vision loss and irreparable ocular surface damage

#### Ocugen is the **first and only company to receive orphan drug designation** from FDA for treatment of oGVHD



©2020 Ocugen. All Rights Reserved.

**~60%** of allogeneic bone marrow transplan patients will develop oGVHD

### ~63,000 patients in the US



**~3-6 months** from transplant is when patients will develop oGVHD

# Top 30 BMT centers treat majority of patients with oGVHD

Source: Prevalence of Hematopoietic Cell Transplant Survivors in the United States, Majhail N et al Oct 201 Source: https://bethematch.org/tcdirectory/search/advanced/II-/-/false/-/TotalTransplants-

### Phase 3 Study With Topline Results Expected 2H2020 Over 95% planned enrollment completed

# Indication: Treatment of ocular discomfort and ocular redness in patients with oGVHD

- 84-day, Randomized, Double-Masked, Placebo-Controlled Study
- Key inclusion criteria: diagnosis of 'definite' oGVHD using the International Chronic Ocular GVHD Consensus Group revised diagnostic criteria (Ogawa, 2013)
- Patients referred to specialty BMT centers; 10+ centers are active in this study

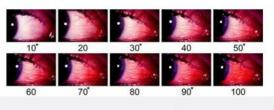
#### Co-primary endpoints include:

 <u>Symptom</u>: Ocular discomfort based on Visual Analog Scale (VAS)

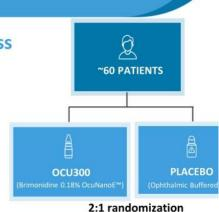
On a scale from 0-10, what was the intensity of your Ocular Discomfort, at its worst, over the past 24 hours?



 <u>Sign</u>: Ocular redness based on Validated Bulbar Redness (VBR) Score



Enrollment as of March 20, 2020



(OCU300 n=40; Placebo n=20)

### **Active Ingredient Proven Safe and Effective**

### Safety

#### **Existing Molecule (Brimonidine)**

- 505(b)(2) regulatory pathway allows use of safety data already available for brimonidine
- Brimonidine approved for chronic treatment in glaucoma

#### Efficacy

Early stage clinical studies led to Phase 3 design

OcuNanoE<sup>™</sup> drug delivery system improves overall effic

#### OCU300 is preservative-free (no BAK)

BAK (benzalkonium chloride) is damaging to the corner

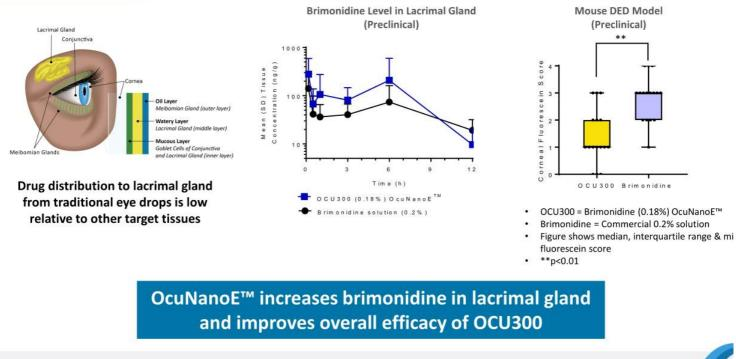
### **Generic substitution prohibited**


- Generic brimonidine (0.2%) not approved for oGVHD
- Concentration/formulation different from OCU300
- Contains BAK preservative
- OCU300 completing controlled studies in oGVHD patients
- AB criteria not applicable





### OcuNanoE<sup>™</sup> Drug Delivery System Improves Overall Efficacy





4





### **Breakthrough Modifier Gene Therapy Platform Addressing Multiple Diseases with One Product**

### **NHRs as Modifier Gene Therapeutics**


### **Nuclear Hormone Receptors (NHRs)**

NHRs such as *NR2E3* play a critical role in modulating cellular homeostasis by regulating basic biological processes

- Development
- Metabolism
- Circadian cycle
- Energy homeostasis
- Steroidogenesis
- Lipid metabolism
- Xenobiotics

Nr0b2 Nr0b2 Nr0b2 Nr0b2 Nr0b2 Nr0b1 Nr0b2 Nr0b1 Nr0b2 Nr0b2 Nr0b1 Nr0b2 Nr0b2

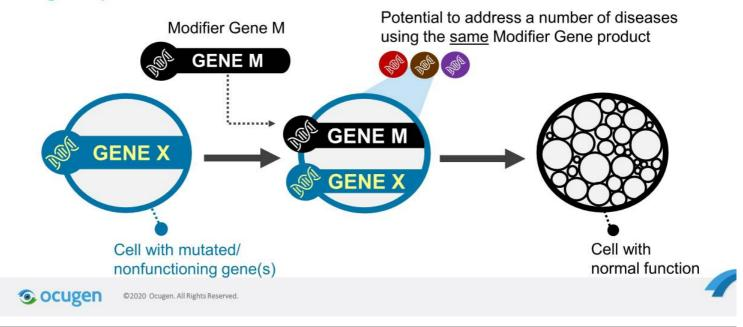
NHRs such as NR2E3, NR1D1, RORA and NR2C1 are important modulators of retinal development, function and thereby disease





### **Potential to Treat Many Diseases with One Product**

# **Modifier Gene Therapy**: Introduce a functional gene to modify the expression of many genes and gene-networks, and regulate basic biological processes in retina



### Preclinical Data Published in Nature Gene Therapy

#### Efficacy results in 5 unique mouse models of retinitis pigmentosa (RP)

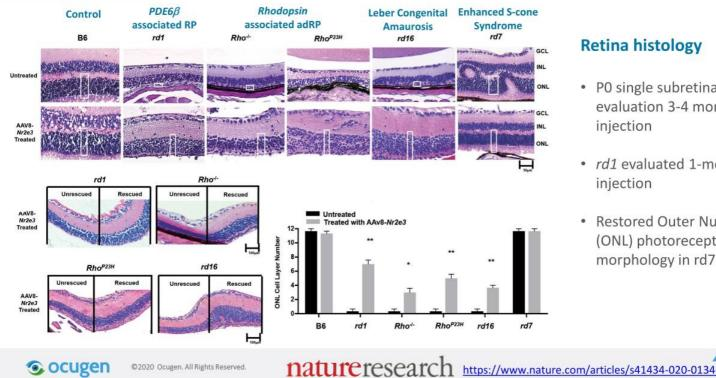
Underwent administration of AAV-NR2E3 by subretinal injection

# Study demonstrates potency of novel modifier gene therapy to elicit broad-spectrum therapeutic benefits in early and intermediate stages of RP

- Important milestone for development of therapy; demonstrated proof of principle
- Protection elicited in multiple animal models of degeneration caused by different mutations
- Potential to represent first broad-spectrum therapy and to provide rescue even after disease on



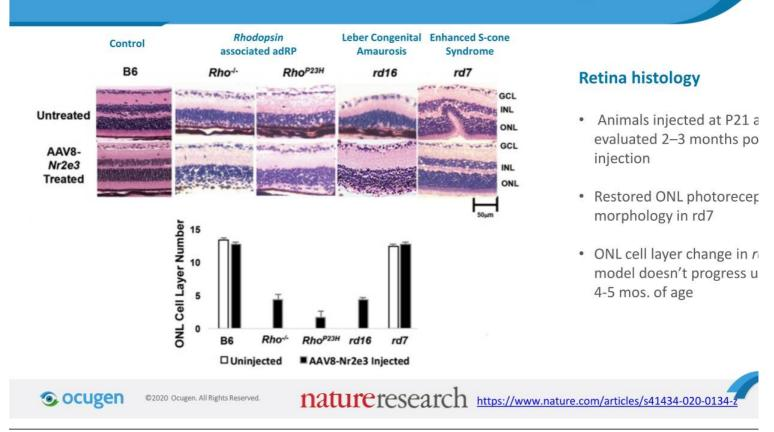
### **OCU400 Preserves Photoreceptors in Early Stage of Disease**



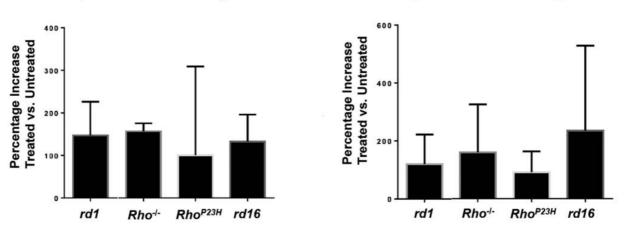
#### **Retina histology**

- P0 single subretinal inje evaluation 3-4 months injection
- rd1 evaluated 1-month injection
- Restored Outer Nuclea (ONL) photoreceptors morphology in rd7

### **OCU400 Preserves Photoreceptors in Advanced Stage of Disease**



### **OCU400** Demonstrates Improved Vision Signals in Retina



Scotopic ERG B-wave Percentage Increase

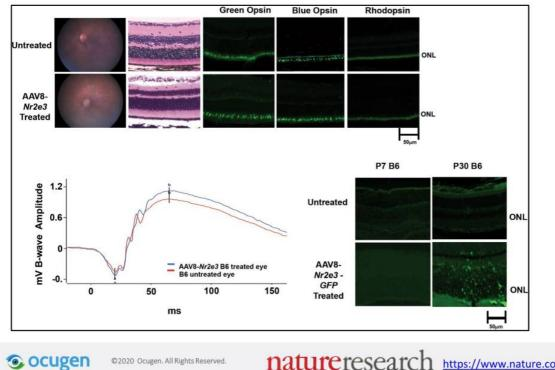
Photopic ERG B-wave Percentage Increase

• ERG response: P0 single subretinal injection, evaluation 3-4 months post injection

rd1 evaluated 1- month post injection

💿 ocugen	©2020 Ocugen. All Rights Reserved.	natureresearch	https://www.nature.com/articles/s41434-020-0134-z
----------	------------------------------------	----------------	---------------------------------------------------

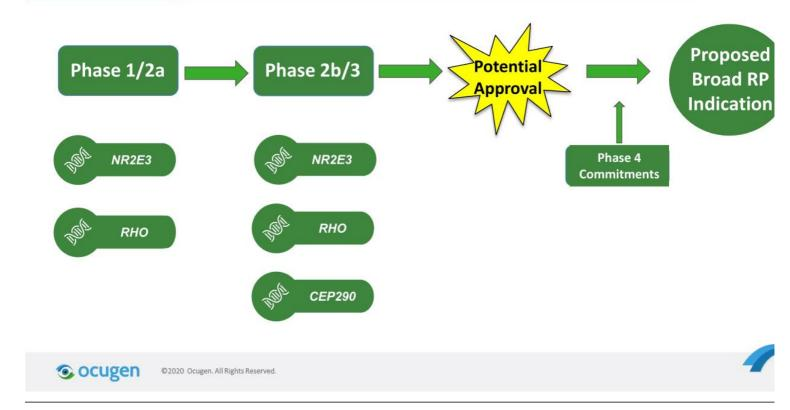
### **OCU400 Demonstrated Safety in Mouse Model**



Study results confi overexpression o Nr2e3 by subretin AAV8-Nr2e3 injecti is not detrimental retina

natureresearch https://www.nature.com/articles/s41434-020-0134-©2020 Ocugen. All Rights Reserved.

### **OCU400 Regulatory Strategy**



### Gene Therapy Manufacturing: Plagued by Backlog and Timing Delays

### Cell & gene therapy manufacturing demand continues to increase

- 1,060 clinical trials globally; 80 cell and gene therapy trials in Phase 3
- Large pharma acquiring companies to support internal programs
  - eg: Roche acquired Spark; Pfizer acquired Bamboo; Celgene acquired Juno
- Others being acquired by major CMOs to establish their presence in the gene therapy
  - eg: Thermo Fisher acquired Brammer Bio; Catalent acquired Paragon

### Gene therapy companies facing manufacturing bottleneck & costs

- Long wait in the queue for CMO while large pharma can bypass (due to scope and financial power)
- Traditional CMO model not appropriate for implementing specialized process optimization steps
- High cost for the CMC development and clinical supplies; approximately:
  - \$7M \$10M for Phase 1
  - \$8M \$10M for late stage
  - \$10M \$15M for scale-up development for commercialization/BLA filing

### Critical to find a Strategic and Reliable Partner that also shares costs

© OCUGEN ©2020 Ocugen. All Rights Reserved.

Source: Manufacturing Cures: Infrastructure Challenges Facing Cell And Gene Therapy Developers In Vivo June 2019 invivo.pharmaintelligence.informa.com



### OCU400 Gene Therapy Manufacturing: Strategic Partnership with CanSinoBIO

### CanSinoBIO

- Biotech company publicly-listed on Hong Kong exchange (6185.HK) with market cap of ~\$2 Billion USD
- State-of-the-art facilities with world class team
- Provides scalable GMP cell lines (such as HEK293 suspension culture adopted) for commercial manufacturing


### CanSinoBIO to perform CMC development & manufacturing of clinical supplies

- CanSinoBIO responsible for all associated costs
- Option for commercial manufacturing agreement

# CanSinoBIO has rights to develop, manufacture and commercialize OCU400 for Greater China market



Partnership paves a path for Ocugen to advance OCU400 into the clinic with significantly reduced capital and resources



### OCU410 (AAV-RORA): Dry AMD

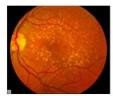
### Dry Age-Related Macular Degeneration (AMD)

· Leads to irreversible blindness due to degeneration of the retina

#### ~9-10M patients in the US



Normal Retina



Dry AMD

Ocugen

#### **Contributing Factors**

- Aging
- Genetics
- Environmental Factors



Inflammation

### Currently no approved treatment for Dry AMD

©2020 Ocugen. All Rights Reserved.

Sources: https://www.brightfocus.org/macular/article/age-related-macular-facts-figures https://www.uniprot.org/uniprot/P35398#function OCU200: Diabetic Macular Edema (DME) Diabetic Retinopathy (DR) Wet AMD

Novel Biologic Offering Benefits Beyond Anti-VEGF

### DME, DR & Wet AMD are Leading Causes of Blindness

### Diabetic Macular Edema (DME) Diabetic Retinopathy (DR) Wet AMD

- Most common causes of vision loss in patients with diabetes and aging population
- Anti-VEGF & corticosteroids therapies not effective in approximately 50% of patients
- Leakage and fluid accumulation continues in sub-retinal space even after many months of treatment





~7.7M DR patients in the US



~1.1M Wet AMD patients in the US

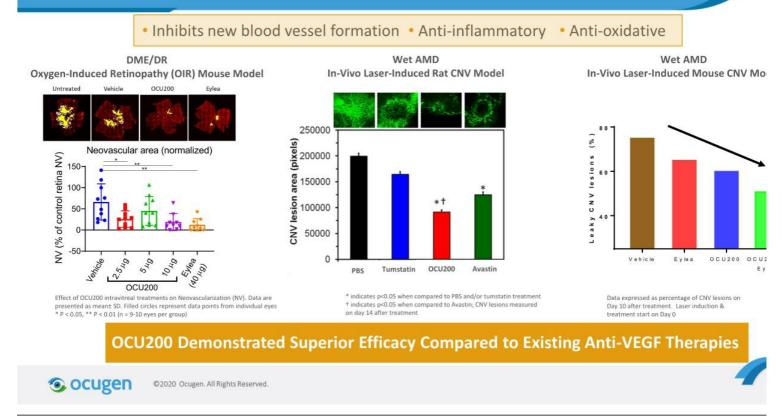


### **Targeting Integrin Pathways Offer New Opportunities**





### **OCU200: Tumstatin-Transferrin Fusion Protein**



# **Summary of Near-Term Milestones**

OCU300	OCU400 (AAV-NR2E3)	OCU200
ocular GVHD	Retinal Degenerative Diseases	DME, DR, Wet AMD
(Phase 3 small molecule)	(gene therapy)	(novel biologic)
✓ Mar 2020: Over 95% Planned	✓ Mar 2020: Preclinical Data Published	• 2020-2021: Continue IND-E
Enrollment Achieved	in Nature Gene Therapy	Studies
• 2H2020: Topline Results Expected	<ul> <li>2020: Continue IND-Enabling Studies</li> <li>✓ Initiated Tox Studies</li> <li>2021: Target Phase 1/2a Clinical Trial</li> </ul>	• 2022: Target Phase 1/2a Cli
	,	

Note: Check mark (  $\checkmark$  ) denotes completed milestone. All other milestones are anticipated future milestones.



©2020 Ocugen. All Rights Reserved.



# A Bold Vision to Treat the Whole Eye



For more information, contact:

**Kelly Beck** 

Vice President, Investor Relations & Administration kelly.beck@ocugen.com