UNITED STATES SECURITIES AND EXCHANGE COMMISSION

Washington, D.C. 20549

FORM 10-K

(Mark	ANNUAL REPORT PURSUANT TO SECTION 13 OR 1	15(d) OF THE SECURITIES EXCHANGE ACT OF 1934
		For the fiscal year ended December 31, 2017 or
		OR 15(d) OF THE SECURITIES EXCHANGE ACT OF 1934 transition period from
	TT!	
		togenics Corporation ct name of registrant as specified in its charter)
	Delaware (State or other jurisdiction of incorporation or organization)	04-3522315 (I.R.S. Employer Identification Number)
	830 Winter Street, 3rd Floor Waltham, Massachusetts (Address of principal executive offices)	02451 (Zip Code)
		(781) 547-7900
	· •	istrant's telephone number, including area code)
	Securiti Common Stock, \$0.01 par value per share (Title of each class)	ies registered pursuant to Section 12(b) of the Act: The NASDAQ Stock Market LLC (Name of each exchange on which registered)
	· · · · · · · · · · · · · · · · · · ·	ies registered pursuant to Section 12(g) of the Act:
		None
	Indicate by check mark if the registrant is a well-known seasoned	issuer, as defined in Rule 405 of the Securities Act. Yes □ No ⊠
	-	rts pursuant to Section 13 or Section 15(d) of the Act. Yes □ No ⊠
(or for	Indicate by check mark whether the registrant (1) has filed all rep	orts required to be filed by Section 13 or 15(d) of the Securities Exchange Act of 1934 during the preceding 12 months s), and (2) has been subject to such filing requirements for the past 90 days. Yes ⊠ No □
		ronically and posted on its corporate Website, if any, every Interactive Data File required to be submitted and posted le preceding 12 months (or for such shorter period that the registrant was required to submit and post such
registra		to Item 405 of Regulation S-K (§ 229.405 of this chapter) is not contained herein, and will not be contained, to the best corated by reference in Part III of this Form 10-K or any amendment to this Form 10-K. \Box
definiti		ed filer, an accelerated filer, a non-accelerated filer, a smaller reporting company, or an emerging growth company. See the geompany," and "emerging growth company" in Rule 12b-2 of the Exchange Act. (Check one):
Large a	ccelerated filer	Accelerated filer \Box
Non-ac	celerated filer	ting company) Smaller reporting company $oximes$
Emergi	ng growth company ⊠	
standar	If an emerging growth company, indicate by check mark if the reg ds provided pursuant to Section 13(a) of the Exchange Act.	gistrant has elected not to use the extended transition period for complying with any new or revised financial accounting
	Indicate by check mark whether the registrant is a shell company	
held by to own	imately \$14.9 million, based on the closing price of the registrant's C each executive officer, director, stockholders known by the registran 20% or more of the outstanding stock based on public filings and oth ination of affiliate status is not necessarily a conclusive determination	
	As of March 13, 2018 there were 28,687,412 shares of the registra	ant's Common Stock issued and outstanding. UMENTS INCORPORATED BY REFERENCE
		t's 2018 Annual Meeting of Stockholders, which is to be filed pursuant to Regulation 14A within 120 days after the end of the

Histogenics Corporation

Form 10-K

Table of Contents

		Page
	Part I	
	Special Note Regarding Forward-Looking Statements	2
	Industry and Market Data	3
Item 1.	<u>Business</u>	4
Item 1A.	Risk Factors	38
Item 1B.	<u>Unresolved Staff Comments</u>	79
Item 2.	<u>Properties</u>	79
Item 3.	<u>Legal Proceedings</u>	79
Item 4.	Mine Safety Disclosures	79
	Part II	
Item 5.	Market for Registrant's Common Equity, Related Shareholder Matters and Issuer Purchases of Equity Securities	80
Item 6.	Selected Consolidated Financial Data	80
Item 7.	Management's Discussion and Analysis of Financial Condition and Results of Operations	81
Item 7A.	Qualitative and Quantitative Disclosures about Market Risk	95
Item 8.	Financial Statements and Supplementary Data	95
Item 9.	Changes in and Disagreements with Accountants on Accounting and Financial Disclosure	95
Item 9A.	Controls and Procedures	96
Item 9B.	Other Information	97
	Part III	
Item 10.	<u>Directors, Executive Officers and Corporate Governance</u>	98
Item 11.	Executive Compensation	98
Item 12.	Security Ownership of Certain Beneficial Owners and Management and Related Stockholder Matters	98
Item 13.	Certain Relationships and Related Transactions, and Director Independence	98
Item 14.	Principal Accountant Fees and Services	98
	Part IV	
Item 15.	Exhibits and Financial Statements Schedules	99
Exhibit Index		99
Item 16.	Form 10-K Summary	103
<u>Signatures</u>		104
<u>Index to Financial Statements</u>		

HISTOGENICS (and design), our logo design and NEOCART are our registered trademarks, and BIOCART is our trademark. Any other trademarks, registered marks and trade names appearing in this annual report on Form 10-K are the property of their respective holders. All other trademarks, trade names and service marks appearing in this annual report are the property of their respective owners.

PART I

SPECIAL NOTE REGARDING FORWARD-LOOKING STATEMENTS

Various statements in this report are "forward-looking statements" within the meaning of the Private Securities Litigation Reform Act of 1995. Forward-looking statements involve substantial risks and uncertainties. All statements, other than statements of historical facts, included in this report regarding our strategy, future operations, future financial position, future revenues, projected costs, prospects, plans and objectives of management are forward-looking statements. These statements are subject to risks and uncertainties and are based on information currently available to our management. Words such as, but not limited to, "anticipate," "believe," "contemplates," "continue," "could," "design," "estimate," "expect," "intend," "likely," "may," "ongoing," "plan," "potential," "predict," "project," "will," "would," "seek," "should," "target," or the negative of these terms and similar expressions or words, identify forward-looking statements. The events and circumstances reflected in our forward-looking statements may not occur and actual results could differ materially from those projected in our forward-looking statements. Meaningful factors which could cause actual results to differ include, but are not limited to:

- the ability to obtain and maintain regulatory approval of our product candidates and the labeling for any approved products, including the timing of availability of clinical trial data from enrolled clinical trials and the timing of filings such as a Biologics License Application;
- the scope, progress and costs of developing and commercializing our product candidates;
- our expectations regarding our expenses and revenues, the sufficiency of our cash resources and the timing of our future profitability, if at all;
- our ability to establish and maintain development and commercialization partnerships;
- our need for additional financing and our ability to raise additional funds on commercially reasonable terms;
- the timing and success of preclinical studies and clinical trials conducted by us and our development partners;
- the timing of enrollment, commencement and completion of our clinical trials;
- our securities' or industry analysts' expectations regarding the timing and success of our clinical trials;
- our technology, manufacturing capacity, location and partners;
- our ability to adequately manufacture our product candidates and the raw materials utilized therein;
- our ability to obtain and maintain intellectual property protection for our product candidates and our restorative cell therapy platform;
- our ability to commercialize and gain broad market acceptance for NeoCart, if approved;
- the rate and degree of reimbursement and market acceptance of any of our product candidates;
- our expectations regarding competition, including the actions of competitors and the perceived relative performance in the marketplace of NeoCart as compared to competitive products;
- the size and growth of the potential markets for our product candidates and our ability to serve those markets;
- our ability to manufacture our product candidates at an acceptable cost and scale to serve those markets;
- our anticipated growth strategies;
- the anticipated trends and challenges in our business and the market in which we operate;
- our ability to attract and retain key personnel;
- our ability to operate our business in compliance with the covenants and restrictions that we are subject to under our loan and security agreement;
- · regulatory developments in the United States and foreign countries; and
- our plans for the use of our cash and cash equivalents.

All written and verbal forward-looking statements attributable to us or any person acting on our behalf are expressly qualified in their entirety by the cautionary statements contained or referred to in this section. We caution investors not to rely too heavily on the forward-looking statements we make or that are made on our behalf. We undertake no obligation, and specifically decline any obligation, to update or revise publicly any forward-looking statements, whether as a result of new information, future events or otherwise. You are advised, however, to consult any further disclosures we make on related subjects in any annual, quarterly or current reports that we may file with the Securities and Exchange Commission.

We encourage you to read the discussion and analysis of our financial condition and our consolidated financial statements contained in this annual report on Form 10-K. We also encourage you to read Item 1A of Part 1 of this annual report on Form 10-K, entitled "Risk Factors," which contains a more complete discussion of the risks and uncertainties associated with our business. In addition to the risks described above and in Item 1A of this report, other unknown or unpredictable factors also could affect our results. There can be no assurance that the actual results or developments anticipated by us will be realized or, even if substantially realized, that they will have the expected consequences to, or effects on, us. Therefore no assurance can be given that the outcomes stated in such forward-looking statements and estimates will be achieved.

As used in this annual report on Form 10-K, the terms "Histogenics," "Company," "registrant," "we," "us," and "our" mean Histogenics Corporation and its subsidiaries unless the context indicates otherwise.

INDUSTRY AND MARKET DATA

We obtained the industry, market and competitive position data used throughout this annual report on Form 10-K from our own internal estimates and research, as well as from industry and general publications, in addition to research, surveys and studies conducted by third parties in certain instances. Internal estimates are derived from publicly-available information released by industry analysts and third-party sources, our internal research and our industry experience, and are based on assumptions made by us based on such data and our knowledge of our industry and market, which we believe to be reasonable. In addition, while we believe the industry, market and competitive position data included in this annual report on Form 10-K are reliable and are based on reasonable assumptions, such data involves risks and uncertainties and are subject to change based on various factors, including those discussed in "Risk Factors." These and other factors could cause results to differ materially from those expressed in the estimates made by the independent parties and by us.

ITEM 1. BUSINESS

Overview

We are a leader in the development of restorative cell therapies (RCTs). We use the term RCT to refer to a new class of products we are developing that are designed to offer patients rapid-onset pain relief and restored function through the repair of damaged or worn tissue. Our lead investigational product, NeoCart®, is an innovative cell therapy that utilizes various aspects of our RCT platform to treat tissue injury in the field of orthopedics, specifically cartilage damage in the knee. NeoCart is designed to rebuild a patient's own knee cartilage to treat pain at the source, improve function and potentially prevent a patient's progression to osteoarthritis (OA). We have designed NeoCart to perform like articular hyaline cartilage at the time of treatment with the objective of providing patients with an accelerated recovery as compared to other alternatives, including microfracture, the current standard of care used to treat knee cartilage damage. NeoCart is one of the most rigorously studied restorative cell therapies for orthopedic use and is currently in a 249 patient, Phase 3 clinical trial. Patient enrollment in this trial is complete with top-line, one-year superiority data expected in the third quarter of 2018, with a potential Biologics License Application (BLA) submission expected in the third quarter of 2018.

In December 2017, we entered into a license agreement with MEDINET Co., Ltd. (MEDINET) for the development and commercialization of NeoCart in Japan for the replacement or repair of damaged, worn or defective cartilage. Pursuant to the terms of the license agreement, we received a non-refundable, upfront payment of \$10.0 million and are eligible to receive up to an additional \$76.9 million in milestones, plus a transfer price for clinical and commercial supply and royalties, consisting of:

- potential regulatory and development milestone payments of up to an aggregate of \$10.5 million;
- sales-dependent milestones of up to an aggregate of \$66.4 million; and
- tiered royalties on net sales of NeoCart in Japan;

In return for such consideration, MEDINET gained exclusive commercialization rights to NeoCart in Japan. We intend to explore additional opportunities to license the rights to NeoCart in other territories outside the United States, where advanced regenerative medicine regulatory pathways may exist and appropriate market need is identified.

Joint, or articular, cartilage covers the ends of bones and allows for joints to glide smoothly with minimal friction. Cartilage damage, or chondral defects, can be caused by acute trauma, such as a bad fall or sports-related injury, or by repetitive trauma, such as general wear over time. Unlike other tissues in the body, joint cartilage has no innate ability to repair itself, making any injury permanent. Left untreated, even a small defect can expand in size and progress to debilitating OA, ultimately necessitating a joint replacement procedure. An estimated 27 million people in the United States and 630 million people worldwide suffer from OA. Compelling demographic trends, such as the growing population of aging yet active individuals and rising rates of obesity, are expected to be key drivers in the continued growth of OA occurrence. OA is more common in adults over the age of 50, but the condition and precursors of the condition can be observed much earlier, and cartilage damage is believed to be one of the leading contributors of this disease.

NeoCart is based on our RCT platform, which we believe has the potential to be used for a broad range of additional therapeutic indications and combines expertise in the following areas:

- Cell therapy and processing: the handling of tissue biopsies and the extraction, isolation and expansion of the cells;
- Biomaterials and Scaffold: three-dimensional biomaterials and structures that enable the proper delivery, distribution and organization of cells in their natural environment to support tissue formation;
- Tissue engineering: the use of a combination of cells, engineering and biomaterials to improve or restore biological functions; and
- Bioadhesives: natural, biocompatible materials that act as adhesives for biological tissue and allow for natural cell and tissue infiltration and integration with native cells.

NeoCart is a cartilage-like tissue implant created using a patient's own cartilage cells through a series of tissue engineering processes. First, the patient's cells are separated from a tissue biopsy specimen extracted from the patient and multiplied in our manufacturing facilities. The cells are then infused into our proprietary three-dimensional scaffold that provides structure for the developing tissue. Before a patient is treated with NeoCart, the cell- and scaffold construct undergoes a bioengineering process in our proprietary Tissue Engineering Processor (TEP). Our TEP is designed to mimic the conditions found in a joint so that the tissue is prepared to begin functioning like normal healthy cartilage prior to treatment. We use a unique bioadhesive to anchor NeoCart at the site of the cartilage injury and seal the implant to the surrounding native cartilage. The use of our proprietary bioadhesive eliminates the need for complicated suturing, results in a rapid, controllable set-time, and enables the NeoCart to integrate with the surrounding native cartilage. We believe that our completed Phase 1 and Phase 2 clinical trials provide preliminary evidence of the safety of NeoCart and the improvement in pain and function in patients treated with NeoCart.

In the second quarter of 2017, we completed enrollment of a 249 patient Phase 3 clinical trial for NeoCart in the United States and Canada to provide evidence of the safety and effectiveness of NeoCart as compared to Microfracture to treat cartilage defects in the knee. The trial is being conducted under a Special Protocol Assessment (SPA) with the United States Food and Drug Administration (FDA). Pursuant to the SPA, we formally and prospectively reached agreement with the FDA on key elements of the Phase 3 clinical trial protocol, including design, endpoints and statistical analyses of the resulting study data, including the one-year primary superiority endpoint. The SPA is binding on the FDA review division with limited exceptions. If the clinical trial is successful, the data may be used to support efficacy claims for NeoCart approval and demonstrate clinical superiority over the current standard of care, microfracture. Microfracture consists of the creation of tiny holes or "fractures" in the bone underneath the injured cartilage leading to formation of a blood clot in the affected area. The blood and bone marrow that form the clot contain stem cells, which are thought to grow into cartilage-building cells, as well as growth factors to support cell function and development of replacement cartilage matrix.

Musculoskeletal-related conditions, including cartilage damage, are one of the most prevalent health problems in the United States. Based on recent publications, we estimate that more than 1,200,000 knee arthroscopies are performed each year in the United States and we believe cartilage damage is likely to be identified and treated in over 60% of those knee arthroscopies. Furthermore, cartilage damage is a leading cause of OA, a chronic condition in which cartilage breaks down, and the condition most responsible for the estimated 750,000 knee replacements performed in the United States annually. We believe the current alternatives available to treat cartilage damage in the knee, including microfracture, the most frequently used procedure for severe cartilage damage, inadequately address this condition due to moderate and variable efficacy, extended patient recovery and limited long-term benefits.

We believe NeoCart would represent a superior solution to treat cartilage damage in the knee because it has the potential to solve for the limitations of the current treatment alternatives. NeoCart has the potential to provide accelerated patient recovery, improved efficacy, long-term patient benefits such as improved durability, and predictable patient outcomes through a technically straightforward surgical procedure. If we are able to successfully demonstrate these benefits in our Phase 3 clinical trial, we believe these advantages may assist in securing approval to sell NeoCart in the United States and other international markets and may enable us to become a market leader in cartilage repair and regeneration.

To date, we have completed two FDA-regulated human clinical trials in the United States. Specifically, we conducted a Phase 1 safety study of eight patients and a Phase 2 randomized controlled exploratory study of 30 patients. The objective of the Phase 1 clinical trial was to demonstrate the safety of NeoCart for use when implanted into cartilage defects in the knee. The objectives of the Phase 2 clinical trial were to:

- continue the safety evaluation of NeoCart;
- gather additional efficacy data compared to microfracture;
- identify validated endpoints that are clinically meaningful to patients and physicians;
- identify appropriate patient populations to receive NeoCart; and
- obtain additional data to be used in the design of future clinical studies.

Data from these trials has been presented at leading scientific forums and published in peer-reviewed journals. For example, two-year data from the Phase 1 clinical trial was published in *The American Journal of Sports Medicine* in 2009 and two-year data from the Phase 2 clinical trial was published in *The Journal of Bone and Joint Surgery* in 2012.

In January 2017, five-year clinical and magnetic resonance imaging (MRI) data from the combined Phase 1 and 2 NeoCart clinical trials was published in the *American Journal of Sports Medicine*. The 2017 publication, included data from a total of 29 patients with symptomatic full thickness cartilage lesions of the distal femoral condyle that were treated with NeoCart in the Phase 1 and 2 clinical trials. Safety and efficacy were evaluated prospectively by MRI and patient reported outcomes (PROs) through a 60-month follow-up period, with 21 of 29 patients evaluable at the final time point. MRI analysis demonstrated NeoCart repair tissue to be durable and evolve over time. Changes in imaging measures over time corresponded with improvement in clinical measures, with maximum benefits experienced at 24-months. The Phase 1 and 2 NeoCart PROs when compared to baseline also demonstrated statistically significant improvements on virtually all of the pain and functional endpoints, as early as 3 to 6 months, with sustained outcomes through five years. The results from these two prior studies indicate that NeoCart is a safe and effective treatment for articular cartilage lesions through five years.

In 2017, there were additional peer-reviewed publications based on our sponsored research agreement with Cornell University (Cornell). Two such publications, one in the *Journal of Orthopaedic Research* in March 2017 and one in the *Journal of Biomechanics* in October 2017, discussed the importance of the combination of cells, scaffold and tissue engineering to produce cartilage tissue *ex vivo* to develop therapies to repair damaged cartilage tissue. The results of the studies underlying the publications indicate that a combination of cells, scaffold and engineering play an important role in the development of tissue engineered-cartilage implants, such as NeoCart, and the maturation of such implants, leads to increased extracellular matrix and improved biological and mechanical properties at the time of treatment. These attributes may enable the early response and repair of cartilage lesions and the results of these studies are consistent with the efficacy data seen in patients in the Phase 1 and 2 clinical trials of NeoCart. We intend to use the results of these studies as part of our potential BLA for NeoCart, subject to receipt of positive data from the ongoing Phase 3 clinical trial of NeoCart, which data is expected to be available in the third quarter of 2018.

Our objective is to publish additional clinical and non-clinical data supporting the commercial use of NeoCart, if approved. In the Phase 2 clinical trial, NeoCart demonstrated a clinically meaningful and statistically significant improvement in clinical efficacy based on pain and function measures as compared to microfracture one year after treatment. We believe these elements, specifically the one-year superiority primary endpoint and the dual threshold responder analysis of both pain and function for each individual patient are unique to the NeoCart Phase 2 and 3 clinical trials. We also believe our Phase 3 clinical trial will confirm the positive Phase 1 and Phase 2 clinical data generated by NeoCart.

In anticipation of potential approval of NeoCart, we have continued the process of scaling our internal current Good Manufacturing Practices (cGMP) and transitioning the manufacture of certain critical components (raw materials) of NeoCart, including collagen, the proprietary scaffold and elements of the surgical adhesive in-house to our facilities located in the greater Boston area. The transition commenced in March 2014 with the communication of our plans to the FDA for the internal manufacture of NeoCart and the critical components of NeoCart, in the event NeoCart is approved. In December 2014, we received preliminary feedback and general acceptance of our raw material transition strategy and future commercial readiness upgrades from the FDA. In 2016, we reached agreement with the FDA on the data package for internally produced collagen, and in the second quarter of 2016 we incorporated this collagen into the ongoing, NeoCart Phase 3 clinical trial.

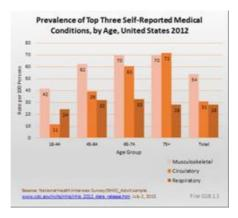
We also reached agreement with the FDA on the qualification and comparability plan for the NeoCart collagen scaffold in the third quarter of 2016, and are in the process of completing the scaffold transition for the upcoming potential BLA for NeoCart. Once the scaffold comparability work is complete we will work towards qualifying the components of the proprietary adhesive. Following completion of the transition, and as part of our BLA for NeoCart or subsequent FDA submissions, we will be required to obtain final FDA approval of the comparability of the critical NeoCart raw materials manufactured inhouse. If we fail to obtain, or if we experience a delay in obtaining such approval, our business, operating results and prospects will be adversely affected.

We believe our RCT platform may provide us with the ability to develop a strong pipeline and that the positive clinical data we have seen in treating cartilage damage of the knee with NeoCart will be applicable to other joints such as the ankle, hip and shoulder. We also believe our RCT platform has the ability to translate the fundamental science relating to tissue engineering to allow us to develop additional product candidates to treat other soft tissue damage throughout the body such as tendon, ligament and meniscus tears and complex joint degeneration. Although not utilized in connection with our current NeoCart development program, our portfolio of proprietary fibroblast growth factors may be explored for their use in optimizing manufacturing yields and we believe they could also have various therapeutic applications including wound healing and fracture healing. We plan to continue to invest in our intellectual property portfolio and tissue generation capabilities in order to expand and protect the components of our RCT platform and future product candidates.

Cell Therapies and Regenerative Medicine

Cell therapies and regenerative medicine are rapidly developing, interdisciplinary fields that are transforming healthcare by translating fundamental science into a variety of products and solutions aimed at repairing, regenerating or replacing function loss caused by injury, disease or aging. Technologies in these fields encompass a variety of therapeutic approaches, including tissue engineering, cell-based therapies, gene therapy, small molecules and biologics, stem cells and biobanking. Any combination of these technologies may be used to harness or stimulate the body's innate healing ability in order to treat a wide range of ailments, including oncology diseases, musculoskeletal-related conditions, cardio- and peripheral vascular diseases, neurological disorders, stroke, non-healing wounds and ocular diseases.

According to *The Burden of Musculoskeletal Diseases in the United States*, a 2014 publication of a coalition of professional organizations including the American Academy of Orthopaedic Surgeons, Musculoskeletal diseases affect more than one out of every two persons in the United States age 18 and over, and nearly three out of four age 65 and over. Trauma, back pain, and arthritis are the three most common musculoskeletal conditions reported, and for which health care visits to physicians' offices, emergency departments and hospitals occur each year. The cost of treating major musculoskeletal diseases, which often includes long-term pain and disability, is also greater than for treatment of many other common health conditions. Furthermore, on an age-adjusted basis, musculoskeletal conditions are reported equally or more frequently than other common chronic or serious medical conditions related to the circulatory or respiratory systems by persons age 18 and older. Three of the four most common medical conditions reported in 2012 were musculoskeletal conditions: low back pain, chronic joint pain and arthritis.



Limitations of Current Alternatives for Treating Cartilage Damage

We estimate, based on internal research, that over 500,000 knee cartilage procedures are performed annually in the United States, primarily in the form of debridement, microfracture, conventional autologous chondrocyte implantation (ACI) and osteochondral grafting. Debridement and microfracture procedures are the most frequently performed surgical procedures for the treatment of cartilage damage, accounting for an estimated 90% of all such procedures according to company research and materials from a 2009 meeting of the Cellular Tissue and Gene

Therapies Advisory Committee of the FDA. Debridement is an arthroscopic procedure that involves removal of injured or loose tissue debris by shaving, cutting or scraping it. Debridement does not attempt to repair cartilage damage. The surgeon's only goal when performing debridement is to improve a patient's symptoms of pain or loss of function.

Microfracture is considered the current standard of care for chondral defects due to its ability to improve symptoms in specific types of patients, its simplicity, its safety profile and the lack of other viable alternatives. The procedure consists of perforations, or microfractures, made to the bone plate at the location of cartilage damage in order to allow stem cells from the bone marrow to access the injured area to create a clot. Microfracture surgery, a procedure pioneered in the 1980s, was developed to exploit the ability of stem cells to differentiate into mature cells and tissue types. If bone marrow stem cells are able to access the injured area and stay in place by forming a blood clot, then they may differentiate into cartilage cells, or chondrocytes, that would potentially go on to form cartilage. However, microfracture has been unsuccessful in reliably solving the underlying problem of cartilage damage because the repair tissue formed by the procedure, which has often been found to be a mix of tissue types, including scar tissue, is incapable of withstanding the normal shock and shear forces that joint cartilage sustains and may not provide the appropriate level of lubrication to the joint.

In addition to its inability to solve the underlying problem—damage to the articular cartilage—microfracture is associated with numerous other drawbacks and limitations, including the following:

- *Modest and Variable Efficacy:* The results of microfracture vary based on patient-specific characteristics, adherence to onerous rehabilitation protocols, and individual healing responses. Studies have shown the benefits of microfracture are negatively influenced by advanced age, higher body weight or body mass index, larger chondral defect size and limited amount of repair tissue formed.
- **Limited Long-Term Patient Benefits:** Positive clinical response to microfracture has been shown to wane over time. A systematic review summarizing multiple articles on microfracture and published in the *American Journal of Sports Medicine* in 2009 revealed that up to 80% of microfracture patients report deterioration in their postoperative functional improvement after two years. Based on our interpretation of a 2013 article in *Cartilage* and the 2009 systematic review in the *American Journal of Sports Medicine*, we believe over 30% of microfracture patients require subsequent additional cartilage procedures after two years and up to 50% of all microfracture patients eventually require unplanned knee procedures due to persistent or recurrent symptoms.
- Extended Patient Recovery: Microfracture patients are typically not allowed to resume any vigorous activities for six months after surgery. During this time, patients must avoid weight-bearing activities for the first six weeks and use continuous passive motion machines for several hours per day. Prolonged physical therapy is often recommended. Such requirements and restrictions are believed necessary to optimize the anatomic and clinical results of microfracture, but come at the cost of muscle weakening, quality of life and delayed resumption of activities.

ACI and osteochondral grafting are procedures generally reserved either for patients who have failed prior cartilage procedures or those with very large cartilage defects. While studies indicate beneficial outcomes for patients receiving these treatments, both have drawbacks and limitations similar to those affecting debridement and microfracture, and also are associated with the following:

• **Technically Demanding Surgeries:** ACI is a slurry of autologous cartilage cells formed from a biopsy of a patient's cartilage and grown over six to eight weeks. A patch or cover is sometimes sutured into the surrounding healthy cartilage to hold the slurry in place or cells are delivered on a scaffold and affixed with an adhesive. Osteochondral grafting, whether using the patient's own cells or using another person's tissue, consists of a circular plug of bone and cartilage press-fit into the defect and can be challenging to perform because of the difficulty of achieving an exact match, fit and placement of the graft.

• **Negative Safety Profile:** historical first-generation ACI techniques are associated with graft failure, delamination (loss of cartilage layering), tissue overgrowth and knee stiffness. According to a 2006 report in the *Journal of Bone and Joint Surgery*, 48% of ACI patients underwent reoperation as a result of problems directly related to the graft. Osteochondral grafting, if performed with the patient's own cells, is associated with limitations in treatable defect sizes because of associated donor site morbidity.

Two-year endpoints: Based on published literature and FDA labeling, we believe that certain ACI techniques and products do not provide a superior efficacy profile to microfracture until approximately two years following the procedure, with limited data available on smaller lesions (less than 4 cm²). These procedures often show no statistically significant or numerical benefits as compared to microfracture at one year, and have a similar lengthy rehabilitation.

Our RCT Platform and Initial Product Candidate

Our RCT Platform

Our technology platform is comprised of innovative bioengineering, advanced proprietary materials sciences as well as molecular and cellular biology technologies that can be utilized individually or in a variety of combinations to treat musculoskeletal-related conditions:

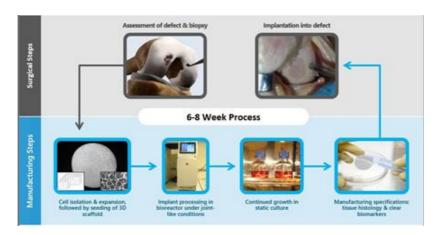
- *Cell Processing:* As part of our production process, our cell processing technologies involve the handling of a biopsy specimen in our own cGMP facilities, cell extraction from the biopsy and the isolation and expansion of cells in our segregated cell culture facility. These steps effectively return such cells to their juvenile phenotype where they may once again grow and expand into mature cartilage cells. Our proprietary process is currently optimized for, but not limited to, cartilage cell culturing.
- Three-Dimensional Scaffolds: Scaffolds are structures capable of supporting three-dimensional tissue formation and providing an environment for the cells that are needed to form the tissue. Our proprietary, scaffold structures, including our honeycomb collagen scaffolds, are designed to produce cartilage-like tissue. The scaffold for NeoCart is shaped like a disk, with diameter of 34 mm and thickness of approximately 1.5 mm. The term "honeycomb" describes the shape of the pores inside of the scaffold as they are shaped like a honeycomb. The honeycomb structure is important because it allows cartilage cells to line up vertically throughout the scaffold so that they organize as they normally would in native cartilage. Competing scaffolds only accommodate cells on their surface or in layers. Our proprietary three-dimensional scaffolds can support and deliver a variety of cell types and are biocompatible, biodegradable and non-toxic.
- *Tissue Engineering:* Tissue engineering refers to applications that repair or replace portions of or whole tissues such as cartilage, bone, blood vessels and skin. We use a combination of cells, engineering and materials methods to produce our tissue implant for the purpose of repairing cartilage tissue. Our proprietary TEPs incubate our cell- and scaffold-based implants under conditions designed to mimic the conditions found in the knee, including pressure changes and low oxygen levels. We believe our proprietary TEP technology is unique to the tissue repair market and is one of the reasons patients receiving a NeoCart implant in our Phase 1 and Phase 2 clinical trials recovered more quickly and realized positive long-term outcomes as compared to patients receiving microfracture surgery.
- **Bioadhesive:** Our proprietary bioadhesive, CT3, secures the NeoCart in the defect and eliminates the need and time taken for complicated suturing that may be required during certain other cartilage repair treatments. CT3 is biodegradable, non-toxic and comprised of three components: methylated collagen, activated polyethylene glycol (PEG) and a simple salt buffering solution that acts as a curing component. The curing component enables the physician to control the adhesive set-time which, we believe both simplifies and expedites the procedure relative to other autologous cartilage repair treatments. We believe CT3 also contributes to the quick recovery and the positive long-term outcomes seen in our Phase 1 and Phase 2 clinical trials.

NeoCart: Our Initial Product Candidate

NeoCart, our Phase 3 product candidate, utilizes many aspects of our RCT platform to repair knee cartilage damage. We believe NeoCart has the potential to provide several benefits not provided by current treatment alternatives for knee cartilage damage, including:

- Improved Efficacy: In our Phase 2 clinical trial of 30 patients, NeoCart showed better clinical outcomes when compared to baseline and/or microfracture on multiple measures of pain and function throughout the duration of the study. In addition, patients treated with NeoCart experienced statistically significant and clinically meaningful improvements in the Knee Injury and Osteoarthritis Outcome Score (KOOS) pain and function subscales when compared to baseline as early as three months and continuing through five years after surgery, with similar results for the mean International Knee Documentation Committee Subjective (IKDC Subjective) scores. The difference in improvement between patients treated with NeoCart and those receiving microfracture started as early as three months in certain subscales and lasted up to five years. We believe efficacy seen in our clinical trials to date is a result of NeoCart's ability to function like cartilage at the time of treatment and integrate with the surrounding native tissue, features that distinguish it from other treatment alternatives. Based on biomarker release testing we conduct in our laboratories, there is evidence that NeoCart is comprised of maturing hyaline cartilage prior to placement into a patient.
- Accelerated Patient Recovery: Our CT3 bioadhesive anchors NeoCart in the defect bed and seals it to the surrounding native cartilage. The
 cartilage-like NeoCart implant coupled with the secure CT3 fixation may allow for earlier weight-bearing and accelerated recovery of
 function than is typical with alternative therapies, which would be distinctly advantageous for any cartilage repair solution. In our Phase 3
 clinical trial, patients may be allowed to begin weight-bearing activities as soon as two weeks following treatment versus six weeks for the
 current standard of care, microfracture.
- **Long-Term Patient Benefits:** In contrast to microfracture's well-documented deterioration of results after two years, NeoCart's positive outcomes have been sustained for up to five years in our Phase 1 and 2 clinical trials. We believe that all of the biologic and mechanical attributes of NeoCart provide the potential for a durable clinical response and give it the potential to prevent the evolution of OA and subsequent need for knee replacement surgery.
- *Uncomplicated and Rapid Surgery:* The cartilage-like NeoCart implant has certain biomechanical competence and handling characteristics that allow the surgeon to easily trim the implant to the size of the defect. Furthermore, the use of our CT3 bioadhesive eliminates the time associated with and the need for complicated suturing used with some ACI techniques. Unlike osteochondral grafting procedures, NeoCart can be tailored to the shape of the defect so that all normal host tissue is left in place.
- Positive Safety Profile: To date, NeoCart has shown no evidence of tissue overgrowth or knee stiffness often associated with ACI techniques.
 Reoperation rates to address problems directly related to the cartilage procedure or other persistent general knee symptoms, associated with all cartilage techniques and particularly high with ACI techniques, have been very low in NeoCart patients followed for five years in our Phase 1 and Phase 2 clinical trials.
- *Favorable Reimbursement Profile:* We are developing NeoCart to be used as a first-line therapy for the treatment of cartilage damage in the knee. We believe that the data we have generated to date, when combined with the data from the ongoing Phase 3 clinical trial, may enable us to secure favorable reimbursement without the prior-authorization hurdles associated with the some of the previously available ACI therapies.

THE NEOCART PROCESS



Our Business Strategy

Our goal is to leverage our RCT platform to develop and commercialize innovative, next generation products to treat patients suffering from musculoskeletal-related conditions. The overarching strategies that support these goals are as follows:

- Complete the NeoCart Phase 3 Clinical Trial and Apply for Regulatory Approval of NeoCart in the United States. We completed enrollment in the Phase 3 clinical trial in the second quarter of 2017 and expect to report our top-line, one-year superiority data in the third quarter of 2018. Assuming positive results of the Phase 3 clinical trial, we plan to submit a BLA to the FDA in the third quarter of 2018. Upon receiving approval from the FDA, if at all, which we anticipate would be in 2019 if a BLA is submitted in the second half of 2018, we then intend to launch and commercially market NeoCart in the United States for the treatment of cartilage defects in the knee.
- Continue to Develop Our Manufacturing Capabilities. We own and operate our own cGMP manufacturing operations for NeoCart and are working to complete the transfer of production of certain critical raw materials and components used in the NeoCart production process to our manufacturing facility in Lexington, Massachusetts. Our goal is to gain full control over quality, process, supply and costs. In 2016, we incorporated internally produced collagen into the ongoing, NeoCart Phase 3 clinical trial and reached agreement with the FDA on the qualification and comparability plan for the NeoCart collagen scaffold. We expect to complete the remaining comparability and qualification work prior to submitting the NeoCart BLA to the FDA. This transition to our own manufacturing facilities will also enable us to expand production capacity for clinical and commercial supply of NeoCart in the future in the event we receive FDA approval, subject to comparability verification and confirmation by the FDA. Finally, we intend to leverage our manufacturing capabilities to develop additional products based on our RCT platform, including cartilage repair products for other joints, such as the ankle, shoulders or hips, or treatments for other soft tissue injuries.
- Maximize Commercial Opportunity of NeoCart in the U.S. We expect to invest strategically in a U.S. commercial infrastructure to support the successful launch, commercialization and post-marketing support for NeoCart, in the event NeoCart should receive FDA approval. As part of this investment, we intend to build highly-experienced medical affairs and sales and marketing organizations to target orthopedic surgeons and sports medicine physicians in the United States as the primary points of contact. Specifically, our plan is to initially focus on the physicians at the sites that participated in our NeoCart Phase 3 clinical trial. Our internal market research indicates that the average surgeon sees between ten and 20 patients per month with a cartilage defect. Given their experience with NeoCart and their patient populations, we believe these physicians represent an attractive opportunity to generate initial commercial demand for NeoCart, if approved. Furthermore, in preparation for a potential launch of NeoCart, if ever, we are developing a reimbursement dossier to facilitate the introduction of NeoCart

into the marketplace and are collecting Health Economics Outcomes Research data in the NeoCart Phase 3 clinical trial. The additional data include key economic data and outcomes associated with quality of life, productivity and return to work status, as well as healthcare resource utilization related to direct and indirect costs. We believe the recovery advantages of NeoCart over other treatments may be substantial, and expect these data to be important to the reimbursement and adoption of NeoCart, if approved.

- Leverage Our RCT Platform Through Collaborations with Leading Organizations to Expand Our Pipeline. We believe the strength of our technology platform provides us with a significant opportunity to enhance and expand our product pipeline by collaborating with leading organizations in the areas of cell biology, tissue growth and engineering, and biomaterials. We have collaborations in place with leading organizations, including Brigham and Women's Hospital, Inc. (BWH), Cornell and Intrexon Corporation (Intrexon) to support the development of NeoCart and develop additional products to treat significant unmet medical needs. For example, our collaboration with Cornell has resulted in valuable biomechanical characterization data to support a potential NeoCart BLA and potential foreign regulatory filings and we believe it will be important for establishing the comparability of a next-generation allogeneic NeoCart with the current autologous version of the product. In our collaboration with BWH, we are focused on using chondrocytes to develop new products to treat additional soft-tissue and musculoskeletal-related disorders, including cartilage defects in other joints such as ankles, shoulders and hips. We plan to establish additional collaborations in the future to continue to support the development of our current products, streamline and automate our manufacturing processes, as well as to broaden our pipeline.
- Continue to Invest in Our Intellectual Property. Our intellectual property estate includes more than 130 licensed or owned patents worldwide, as well as trade secrets and know-how around the manufacturing of cell therapies. We intend to continue to expand our intellectual property portfolio to further protect both NeoCart and our future product candidates by filing patent applications in the United States, the European Economic Area (EEA, which is comprised of the 28 Member States of the European Union, Iceland, Liechtenstein and Norway) and other jurisdictions.
- Continue to Evaluate Business Development Opportunities. We intend to leverage our significant body of clinical and non-clinical data as well as our manufacturing expertise to develop potential commercial and product collaborations. For example, in December 2017, we entered into a license agreement with MEDINET for the development and commercialization of NeoCart in Japan for the replacement or repair of damaged, worn or defective cartilage. We believe there are opportunities in other territories outside the U.S. and intend to pursue such opportunities to maximize the commercial opportunity of NeoCart in those markets. Furthermore, we intend to seek additional collaborations to bring in complementary technologies or product candidates with a goal of expanding our pipeline.

Our Phase 3 Product Candidate: NeoCart

We completed enrollment in the Phase 3 clinical trial of NeoCart in the second quarter of 2017 and anticipate reporting top-line data from this trial in the third quarter of 2018, with the potential submission of a BLA with the FDA in the third quarter of 2018, subject to positive data from the Phase 3 clinical trial. We have completed two clinical trials for NeoCart, a Phase 1 trial and a Phase 2 trial. NeoCart data for the Phase 1 and 2 clinical trials have been published in leading medical journals including the *Journal of Bone and Joint Surgery* and the *American Journal of Sports Medicine*. The results from these two prior studies indicate that NeoCart may be a safe and effective treatment for articular cartilage lesions through five years of follow-up. We believe the *Journal of Bone and Joint Surgery*, accepted the initial Phase 2 data because of the high degree of rigor and quality of the design and analysis of the data. Please see the sections below entitled "Phase 2 Clinical Trial" and "Phase 1 Clinical Trial" for a discussion of the data from our Phase 1 and Phase 2 clinical trials.

In the first quarter of 2017, five-year clinical and MRI data from 29 patients with symptomatic full thickness cartilage lesions of the distal femoral condyle that were treated with NeoCart in the combined Phase 1 and 2 clinical trials were published in the *American Journal of Sports Medicine*. The publication contained an analysis and evaluation of safety and efficacy based on prospective MRI analyses and PROs through a 60-month follow-up period with 21 of 29 patients evaluable at the final time point. NeoCart patients in the publication were followed over a median of 60 months.

Qualitative MRI metrics were quantified according to modified magnetic resonance observation of cartilage repair tissue (MOCART) criteria, with an additional evaluation of repair tissue signal intensity. MOCART analyses indicated significant improvement (p<0.001) in cartilage quality from three to 24 months, with stabilization and maturation from 24 to 60 months. P-values are an indication of statistical significance reflecting the probability of an observation occurring due to chance alone. A p-value<0.001 means that the probability of the event measured occurring by chance is less than 1 in 1,000. In addition, MRI analysis demonstrated NeoCart repair tissue to be durable and evolve over time. Changes in imaging measures over time corresponded with improvement in clinical measures, with maximum benefits experienced at 24-months. The Phase 1 and 2 NeoCart PROs when compared to baseline also demonstrated statistically significant improvements on virtually all of the pain and functional endpoints, as early as three to six months, with sustained outcomes through five years.

Specifically, there were significant improvement in PROs from baseline measurements (mean \pm standard deviation at baseline to mean \pm standard deviation at follow-up points) that are summarized in the table below.

TABLE 2
Change in Patient-Reported Outcomes From Baseline to Each Time Pointa

				Score			
Parameter	3 mo	6 mo	12 mo	24 mo	36 mo	48 mo	60 mo
IKDC subjective ($n = 29$)	6.7 ± 19.0	15.7 ± 19.0 ^b	27.3 ± 18.4^{b}	31.8 ± 19.5 ^b	31.4 ± 21.9 ^b	28.5 ± 27.0^{b}	$27.4 \pm 20.2b$
VAS mean $(n = 29)$	$-13.5 \pm 23.9^{\circ}$	-20.8 ± 21.2^{b}	-22.5 ± 21.2b	-27.9 ± 18.8 b	-24.2 ± 21.8 ^b	-26.2 ± 21.2^{b}	$-19.0 \pm 27.4^{\circ}$
VAS highest ($n = 21$)	-23.2 ± 31.2 c	$-30.2 \pm 32.2b$	-39.8 ± 24.6 b	$-46.6 \pm 24.3b$	$-36.8 \pm 29.8b$	-51.5 ± 28.5 b	$-36.4 \pm 32.2b$
KOOS-Pain (n = 21)	11.6 ± 11.1 d	19.6 ± 14.1 b	21.4 ± 10.4 b	22.4 ± 9.4 b	22.0 ± 10.0 b	$23.3 \pm 10.8b$	$21.0 \pm 11.2b$
KOOS-ADL (n = 21)	$10.6 \pm 15.6^{\circ}$	15.1 ± 13.6 ^b	16.7 ± 10.7 ^b	18.9 ± 11.5^{b}	15.9 ± 11.1^{b}	$16.7 \pm 11.4^{\text{b}}$	16.0 ± 12.4^{b}
KOOS-QoL (n = 21)	15.6 ± 18.0 ^b	22.9 ± 16.8 ^b	30.7 ± 17.2^{b}	43.4 ± 23.3 b	$42.2 \pm 26.8b$	46.7 ± 32.3^{b}	45.4 ± 23.9^{b}
KOOS-Symptoms ($n = 21$)	8.4 ± 15.9^{d}	17.0 ± 10.8 ^b	18.2 ± 13.2^{b}	20.5 ± 15.3^{b}	$20.1 \pm 19.9^{\circ}$	$21.4 \pm 20.8^{\circ}$	22.1 ± 15.1^{b}
KOOS-Sports ($n = 21$)	3.8 ± 29.8	$16.4 \pm 33.9 d$	$27.7 \pm 22.7b$	$35.8 \pm 22.5b$	35.6 ± 25.4 b	36.3 ± 24.1 ^b	$31.7 \pm 28.5b$
SF-36 physical ($n = 21$)	$5.0 \pm 9.0 d$	$9.4 \pm 8.2b$	$9.3 \pm 6.3b$	$12.8 \pm 8.1b$	$11.8 \pm 9.3b$	13.6 ± 7.1 ^b	11.3 ± 7.0 b
SF-36 mental (n = 21)	-0.2 ±8.6	1.2 ± 8.9	2.6 ± 8.6	1.0 ± 9.4	1.8 ± 10.6	0.0 ± 8.2	2.2 ± 10.0
Active ROM ($n = 29$), deg	1.6 ± 8.6	$3.6 \pm 8.8 d$	$5.0 \pm 8.6^{\circ}$	$5.7 \pm 9.5^{\circ}$	8.2 ± 9.0^{b}	8.6 ± 8.0^{b}	10.7 ± 9.6 ^b
Loss to follow-up,e n	2	0	0	2-3	4-6	6-7	7

- Data are reported as B mean ± SD unless otherwise indicated. ADL, Activities of Daily Living; IKDC, International Knee Documentation Committee; KOOS, Knee injury and Osteoarthritis Outcome Score; QoL, Quality of Life; ROM, range of motion; SF-36, Short Form-36, VAS, visual analog scale.
- b Statistically significant difference base line: *P*< .001.
- Statistically significant difference from baseline: P < .01.
- d Statistically significant difference from baseline: *P*< .05
- Loss to follow-up values (n) are variable because of patients omitting 1 patient-reported outcome at the visit indicated.

The results from these two prior studies, as further set forth in the 2017 publication in the *American Journal of Sports Medicine* indicate that NeoCart may be a safe and effective treatment for articular cartilage lesions through five years. Furthermore, the demonstrated rapid maturation of cartilage as evidenced by the MRI data from the Phase 1 and Phase 2 clinical trials is consistent with biomechanical data generated and presented by Histogenics and Cornell University that showed that *in vitro* cartilage constructs, or tissue implants, produced using a process that is designed to mimic that of NeoCart exhibited mechanical properties prior to implantation that were similar to that of native cartilage. The biomechanical data were initially presented at Orthopedic Research Society 2016 annual meeting and there were related publications in the *Journal of Orthopaedic Research* in March 2017 and the *Journal of Biomechanics* in October 2017. Taken together, these results suggest that the maturation of tissue-engineered cartilage implants, such as NeoCart, leads to improved mechanical properties prior to implantation and may result in a more rapid recovery and return to function for patients suffering from cartilage defects.

We consider the performance and analytical data observed thus far to be a direct result of NeoCart's distinct attributes that combine to form a sophisticated and unique biologic implant with evidence of cartilage growth prior to treatment and the ability to function like normal cartilage at the time of treatment. Further, we believe the data reflects that, after treatment, NeoCart continues to mature and integrate with the native cartilage as it is exposed to the natural environment of the joint. We believe these attributes and the clinical data we have accumulated to date differentiate NeoCart from other treatment alternatives, including microfracture.

Phase 3 Clinical Trial

We are pursuing FDA approval via a BLA pathway with a clinical trial designed to show superiority against the current standard of care, microfracture. Our NeoCart Phase 3 clinical trial is being performed under an SPA with the FDA and was initiated as a confirmatory study based on the promising safety and efficacy findings from our Phase 2 clinical trial. The Phase 3 clinical trial design, based on our Phase 2 clinical trial, is a prospective, controlled, multi-center trial of 249 adults between the ages of 18 and 59 years who have symptomatic focal full-thickness chondral knee defects randomized between NeoCart and microfracture on a two-to-one basis. Randomization is done at arthroscopy, at which time final patient eligibility is determined.

As agreed to with the FDA under our SPA, the primary endpoint for approval is superiority at one year in the proportion of responders in the NeoCart patient group compared to the proportion of responders in the microfracture patient group in a dual-threshold responder analysis. We believe that both the one-year primary endpoint and the dual threshold responder analysis are unique to the NeoCart Phase 3 clinical trial. Specifically, the one-year endpoint may be a result of our ability to make cartilage tissue *ex vivo* which has the potential to result in a more rapid recovery. We believe the dual threshold responder analysis represents a high hurdle endpoint that requires patients to have clinically meaningful responses on both pain and function scales—results that may be difficult for other procedures to achieve. The dual-threshold responder analysis utilizes the KOOS pain subscale and IKDC Subjective assessments. Both the KOOS pain and the IKDC Subjective assessments are validated, patient-centered and self-administered outcome instruments intended to assess patient-relevant outcomes. The KOOS separately assesses and scores five dimensions of outcomes from the patient's perspective: pain, symptoms, activities of daily living, sport and recreation function and knee-related quality of life. Similarly, the IKDC Subjective assesses and scores three dimensions of outcomes from the patient's perspective: symptoms, function during activities of daily living and sports.

The scores are tabulated and transformed to a 100-point scale, where 100 represents the best outcome for either pain or function and zero represents the worst outcome. A one-year superiority endpoint was deemed appropriate for our Phase 3 clinical trial under our SPA based on the magnitude of difference between the responder rates at one year for patients receiving NeoCart and patients receiving microfracture surgery in our Phase 2 clinical trial. We believe that, should our Phase 3 clinical trial show a comparable magnitude of difference in responder rates between NeoCart and microfracture, NeoCart's ability to function like cartilage at the time of treatment and integrate with the surrounding native tissue (attributes of NeoCart we believe are responsible for our Phase 2 clinical trial results) will be a principal reason for the one-year Phase 3 clinical trial outcome and the presumed resultant durability. However, there is no guarantee that our Phase 3 clinical trial results will demonstrate the same results as our Phase 2 or Phase 1 clinical trials and NeoCart may not be approved for sale in the United States by the FDA after the FDA reviews the results of the Phase 3 clinical trial.

Similar to our Phase 2 clinical trial, discussed below in "Phase 2 Clinical Trial," in the Phase 3 clinical trial, a patient is considered a responder if he or she achieves both of the following patient-reported outcomes:

- · improvement of at least 12 points compared to the patient's baseline score in KOOS pain subscore assessment; and
- improvement of at least 20 points compared to the patient's baseline score on the IKDC Subjective assessment.

In the schematic below, the area in the upper right-hand quadrant of the graph, shaded in gray, is the zone reflecting those patients who achieved improvement of both at least 12 points on the KOOS pain scale and at least 20 points on the IKDC Subjective. The horizontal axis, or x-axis, is the KOOS pain scale and the vertical axis, or y-axis, is the IKDC Subjective.

SCHEMATIC REPRESENTATION OF RESPONDER RATE ANALYSIS



The following additional endpoints will be evaluated in secondary superiority testing at one year comparing the NeoCart patient group to the microfracture patient group:

- time to full weight-bearing;
- "treatment failure," defined as a greater than an 8-point deterioration in KOOS pain score at one year compared to baseline and/or a reoperation; and
- presence of mature collagen layering as assessed by magnetic resonance imaging cartilage mapping at one year.

Patients will be followed for a total of three years for safety and additional efficacy data.

Phase 3 Status

We completed enrollment in the Phase 3 clinical trial of NeoCart in the second quarter of 2017 and anticipate reporting top-line data from this trial in the third quarter of 2018, with the potential submission of a BLA to the FDA in the third quarter of 2018, subject to positive data from the Phase 3 clinical trial. Consistent with the 2:1 randomization element of the protocol, there were a total of 249 patients enrolled including 169 who received NeoCart and 80 who received microfracture. There were a total of 36 sites at the end of the trial, including 32 sites in the U.S. and four sites in Canada. Importantly, the overall demographics of the Phase 3 clinical trial are similar to those in the Phase 2 clinical trial with selected information summarized in the table below.

Demographic	Metric
Sex	
Male	64%
Female	36%
Mean age	39 years
BMI	27 kg/m ²
Lesion Size	2 cm ²

In late 2009, pursuant to our SPA, we initiated our Phase 3 clinical trial and our first patient was randomized in June 2010. In September 2010, after nine patients had been randomized, active enrollment was postponed until the completion of a convertible debt financing in late 2011.

In November 2012, we voluntarily suspended manufacturing operations and paused enrollment of the NeoCart Phase 3 clinical trial upon discovery of discrepancies in the testing procedures used to assess one of the raw materials (bovine-derived type I collagen) utilized in the manufacture of NeoCart implants. All participating clinical trial sites, including Institutional Review Boards (IRB), and the FDA were notified of our decision. After an in-depth review of all available information, we concluded that the observed discrepancies did not impact product quality or patient safety, but we chose to continue our self-imposed pause to improve and upgrade certain of our existing manufacturing and quality control systems processes to meet or exceed cGMP standards. This transition was completed in December 2013. Prior to our November 2012 voluntary election to pause enrollment, 30 patients had been randomized into the NeoCart Phase 3 clinical trial. Twenty-one of these patients were randomized to receive a NeoCart implant and nine were randomized to undergo a microfracture procedure.

Phase 2 Clinical Trial

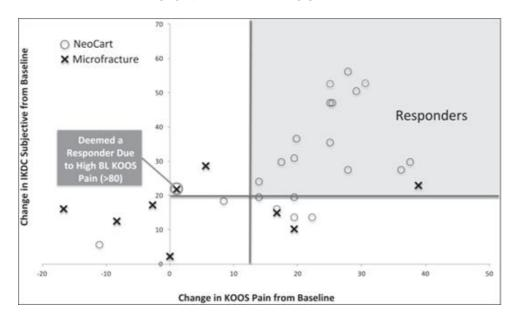
Our NeoCart Phase 2 clinical trial was initiated in 2007 to evaluate further the positive safety and early efficacy signals demonstrated in our Phase 1 clinical trial of NeoCart for articular cartilage damage in the knee. We also sought to identify clinically meaningful endpoints and appropriate patient populations to be studied in the design of future clinical studies. The trial was a five-year prospective, controlled, randomized, clinical study of 30 patients conducted at six U.S. centers and completed its enrollment in 2008. Twenty-one patients were randomized to receive a NeoCart implant and nine patients were randomized to undergo a microfracture procedure. The trial was completed in 2013 with final data collection and analysis in 2014 and 2015.

In the Phase 2 clinical trial, baseline (preoperative) pain and function assessments were obtained and included, among other measurement instruments, the KOOS pain and symptoms subscales, the IKDC Subjective assessment and a visual analog pain scale. At every measurement interval between three months and three years, the same pain and function assessments were measured. The data were analyzed using descriptive statistics (mean and standard deviation), paired t testing and analysis of covariance with significance levels (p-values) set at less than 0.05 (two-sided). According to the results of the analysis, those patients receiving a NeoCart implant achieved statistically significant improvement (all p-values <0.05) compared to their baseline assessments on the KOOS pain and symptoms subscales, the IKDC Subjective assessment and a visual analog pain scale, meaning that sufficient data exist to indicate the improvement on each measure is unlikely to have occurred by chance. Furthermore, when this improvement from baseline was compared to the improvement of microfracture from baseline, NeoCart's improvement was statistically significantly better (all p-values <0.05) than microfracture's improvement on a meaningful number of the measurements.

Additional comparison of the two groups was performed with the previously described dual-threshold responder analysis we are utilizing in our Phase 3 clinical trial. To be considered a responder in the Phase 2 clinical trial, a patient must have achieved a minimum improvement on the KOOS pain subscale and the IKDC Subjective assessment compared to his or her baseline scores. The minimum required improvement for pain was 12 points and the minimum required improvement for function was 20 points.

The selected thresholds have been validated in the literature as clinically meaningful to patients. In some cases, patients entered the Phase 2 clinical trial with pain scores at a level such that they could not have improved a great deal (for example, a baseline of 91 points on a scale of 100). In those cases, patients were considered responders if their function scores improved a minimum of 20 points even if their pain scores did not improve the required 12 points. Compared to the microfracture group, NeoCart-treated patients had superior responses to treatment as early as three months in certain subscales with such responses lasting up to five years.

RESPONDER RATE ANALYSIS AT YEAR 1



As shown in the graphic above, at Year 1, the number of NeoCart patients (represented by an "O") who achieved responder status was greater than the number of microfracture patients (represented by an "X") who achieved responder status. Many patients far exceeded the minimum dual thresholds required to be considered a responder.

As explained more fully above, some patients entered the Phase 2 clinical trial with minimal pain indicated by a high baseline KOOS pain score. A score of 100 on the KOOS pain scale indicates the patient is reporting no pain. In those few cases, only the change in IKDC Subjective score was used to determine if the patients responded to therapy. In those cases, patients were deemed responders if their function scores improved a minimum of 20 points even if their pain scores did not improve the required 12 points.

In November 2013, the five-year observation period for the Phase 2 clinical trial concluded. Initial preliminary results were presented at the May 2015 Annual Meeting of the International Cartilage Repair Society demonstrating continued positive results of NeoCart. A subsequent analysis and validation of the data was performed in the second half of 2015 in connection with the submission of the data to the FDA and for peer-reviewed publication. The data from the trial are now final, and are currently under review for a future peer-reviewed publication, which is expected in 2017. Based on the initial analysis and consistent with already published initial data, NeoCart generally demonstrated a lasting improvement over baseline through five years after implant. During the course of the trial, no serious adverse events (expected or unexpected) were considered to be product- or implant-related. We believe the data demonstrate the advantage of NeoCart relative to Microfracture through five years after surgery. Importantly, the difference in responders at the end of the first year (the primary endpoint on our current Phase 3 clinical trial) was statistically significant (p < 0.05). Two-year results of this trial were published in the *Journal of Bone and Joint Surgery* in 2012.

Phase 1 Clinical Trial

A Phase 1 clinical trial was conducted to demonstrate the safety of NeoCart for use when implanted into cartilage defects in the knee with the intention of repairing the articular cartilage defects. The two-year results of our Phase 1 clinical trial were published in the *American Journal of Sports Medicine* in 2009. Among the eight patients studied, all of whom enrolled in 2005 and completed five years of observation, a highly favorable safety profile of NeoCart was documented. The trial was completed in 2010 and final data collection was completed in 2011. Specifically, few reported complications occurred and no serious adverse events (expected or unexpected) were deemed treatment-related. No cases of infection, implant rejection or immune reaction were documented. Additionally, joint stiffness

and implant overgrowth did not occur in any patient. Efficacy signals in the form of significant improvement in pain and function, measured with patient-reported outcome surveys such as the visual analog pain scale and the IKDC Subjective score, compared to each patient's baseline scores were also noted.

Pipeline, NeoCart Indication and Geographic Expansion

We intend to build a robust development pipeline by leveraging our RCT platform and intellectual property portfolio to develop NeoCart for additional indications, evaluate NeoCart in pediatric patients and to generate new product candidates. Although our initial focus for NeoCart is for the treatment of knee cartilage damage, we plan to explore the treatment of cartilage defects in other joints, such as the ankle, hip and shoulder. Furthermore, we believe our platform can be utilized to address more extensive cartilage damage associated with significant bone loss and generalized arthritis as well. We intend to begin the development work required to gain approval for NeoCart to treat pediatric patients as well as other joints after we receive approval to use NeoCart to treat knee cartilage defects, subject to positive Phase 3 data and receipt of such approval from the FDA. We believe that our manufacturing capabilities, specifically our control of the raw materials and ability to produce scaffolds in different sizes and thicknesses will play an important role in our ability to expand our pipeline.

Our acellular biomaterials and scaffolds are capable of hosting cells of any type, which allows us the flexibility to tailor their use for other regenerative medicine opportunities beyond cartilage repair, including ligament, tendon and meniscus repair. In addition to the potential use of our growth factor variants to optimize our manufacturing process, our proprietary growth factor variants may be of use in therapeutic applications such as fracture healing, osteoporosis, generalized OA, orphan diseases involving genetically-based bone growth disruption and wound healing.

In addition, we believe we can augment our internal capabilities by collaborating with other organizations to bring in complementary technologies to enhance products we may develop in the future using our platform or to gain access to new classes of product candidates. For example, in September 2014, we entered into our Exclusive Channel Collaboration (the ECC) with Intrexon that governs a "channel collaboration" arrangement. Pursuant to the ECC we are working with Intrexon to utilize their synthetic biology technology platform for the development and commercialization of allogeneic, genetically modified, chondrocyte cell therapeutics for the treatment or repair of damaged articular hyaline cartilage in humans. Together with Intrexon, we reached a number of important objectives in the collaboration. After evaluating a number of different cell sources, we decided to focus our development efforts on the use of iPSC source materials to make a next-generation NeoCart. In 2016, we generated positive proof-of-concept data for IPSC derived NeoCart implants and are working with Intrexon to define the most appropriate development and regulatory plans to move this program forward. We believe an allogeneic therapy may offer advantages to both the patient and Histogenics including the elimination of the need for a biopsy and the ability to significantly streamline and thereby reduce the costs of manufacturing.

We also have collaborations with Cornell and BWH. Our collaboration with Cornell is focused on tissue engineering and optimization including the development of three-dimensional tissue printing capabilities as well as the biomechanical testing and analysis of cartilage tissue. Our collaboration with Cornell has generated data that has resulted in numerous publications and will be used in our potential submission of a BLA for NeoCart with the FDA, subject to positive data from the Phase 3 clinical trial. In addition, we believe that the data may also support our commercialization activities for NeoCart, if approved. Our collaboration with BWH is focused on the development of new tissue types and research on novel approaches to tissue development. We believe that both collaborations play an important role in our ability to leverage our technology platform to develop new and improved products, and to streamline our manufacturing processes. Based on the results of these collaborations we intend to explore additional relationships with other leading universities and institutions with a goal of expanding our pipeline.

We are also leveraging our work in the U.S. to expand the commercial opportunity for NeoCart. For example, in December 2017 we entered into a license agreement with MEDINET for the development and commercialization of NeoCart in Japan for the replacement or repair of damaged, worn or defective cartilage. Pursuant to the terms agreement, Histogenics received a non-refundable, up-front payment of \$10.0 million and is eligible to receive up to an additional \$76.9 million in milestones plus a transfer price for clinical and commercial supply and royalties. In return for such consideration, MEDINET gained exclusive commercialization rights to NeoCart in Japan. This collaboration was based on the successful outcome of discussions we held with the Japan Pharmaceuticals and

Medical Devices Agency (PMDA) regarding the development of NeoCart for the Japanese market as well as market research we conducted in Japan. In our informal and formal meetings with the PMDA, we reached agreement on the development program and the required regulatory submission package for potential approval, including the design and size of the Phase 3 clinical trial in Japan and the ability to supplement the data from this trial with clinical and pre-clinical data from our U.S. clinical trials.

In parallel to the discussions with the PMDA, we also conducted market research in Japan in the first half of 2017 with 80 leading surgeons regarding the Japanese market for cartilage damage or defects. The Japanese cartilage repair market is estimated to be the second largest market in the world after the U.S. and it is estimated by MEDINET that there may be at least 10,000 NeoCart treatments per year out of a total potential incidence / prevalence of 200,000 potential patients. If left untreated, cartilage defects may result in OA and ultimately, total knee replacements. Market forecasts predict that the number of OA patients in Japan aged 40 and older amounts to more than 25 million and is expected to accelerate as the population ages. The Japanese market is growing due to the aforementioned demographic trend as well as a greater general acceptance of regenerative medicine products relative to other parts of the world. Specific findings of our market research are summarized below:

- Approximately 60% of patients with knee cartilage defects are either not treated, or treated solely for temporary pain relief;
- Approximately 60% to 70% of patients with knee cartilage defects that are left untreated will likely progress to OA in the knee;
- Cartilage defects are believed to have caused OA in 15% to 20% of patients suffering from knee OA;
- More than 85% of orthopedic surgeons are not satisfied with the current options to treat knee cartilage defects; and
- Approximately 80% of orthopedic surgeons consider early improvement in pain and function to be important and more than half of the surgeons feel they would prescribe NeoCart based on published data.

Finally, the market dynamics in Japan have been positively impacted by the Japanese Regenerative Medicine Law that was passed in 2014 to potentially expedite the clinical development and commercialization pathways for innovative regenerative cell-based medicines that have demonstrated safety and probable efficacy. To date, two new products have received full and conditional approval since the law went into effect with favorable reimbursement profiles. We plan to use the same strategy to seek collaborations in other markets outside the U.S. with our initial focus on other territories in Asia, such as South Korea and China.

U.S. Commercialization

If NeoCart is approved by the FDA, we plan to build our own commercial organization in the United States to support the launch and commercialization of NeoCart. The organization will be designed for scalability to support other potential future products as well. For NeoCart, we initially plan to launch with a small sales force that will focus initially on orthopedic surgeons and sports medicine physicians who perform large numbers of microfracture procedures, such as the physicians in the NeoCart Phase 3 clinical trial. Over time we intend to expand our reach to target the estimated 4,000 to 5,000 orthopedic surgeons in the United States who treat cartilage injuries. Based on our market research with our clinicians, and other sports medicine surgeons, we estimate that the average orthopedic surgeon sees between 10 and 20 patients per month with a cartilage defect but is only treating approximately 30% of those patients. We believe that the choice to forgo treatment is likely due to several factors, one of which is the perceived lack of good alternatives that provide rapid pain relief and return to function as well as long term durability. Specifically, according to U.S. market research that we conducted in 2017 with sports medicine surgeons not participating in our NeoCart trials (n=80 physicians):

- 60% to 80% of patients with symptomatic knee cartilage defects are not treated at all, with a large gap between diagnosed incidence and actual treatment. Of those patients that receive treatment, most receive debridement or microfracture;
- Only 25% of physicians are satisfied with current treatments with 75% either dissatisfied or open to new treatment alternatives;

- The most important factors for surgeons in choosing a course of treatment for patients with cartilage defects are: longevity/clinical outcomes, rapid patient recovery, and a quick/easy procedure; and
- Almost 90% of surgeons would be extremely likely or likely to use NeoCart, if approved, based on our target product profile which includes our published data.

Based on our market research and the number of physicians and we believe we can build scalable and efficient medical affairs and sales and marketing functions. Our medical affairs function will focus on the initial education of physicians as to the potential benefits of NeoCart with a focus on the clinical data including the one-year primary endpoint and long-term outcomes, the established mechanism of action, well controlled manufacturing and release process and supporting biomechanical and characterization data. Our planned sales and marketing function will likely include a core commercial team to be comprised of experienced sales and marketing professionals including sales representatives with relevant industry experience in the areas of orthopedic surgery, sports medicine, pain management, and biologics sales. We intend to support their efforts with a customer service organization that is intended to facilitate the use of NeoCart by the physician through efficient reimbursement and logistics support We may also selectively evaluate commercialization strategies, including partnering, for NeoCart outside of the United States due to the cost and complexity of building an international infrastructure and, in some regions the challenging economic and reimbursement environments.

Manufacturing

We operate our own cGMP manufacturing facility in Waltham, Massachusetts for the end-to-end production of NeoCart. We believe that we currently have adequate capacity in our Waltham, Massachusetts facility to both supply our partner MEDINET with NeoCart implants to support the Phase 3 clinical trial in Japan and to meet initial commercial demand if we are successful in receiving regulatory approval for NeoCart in the U.S. in 2019. Subject to positive Phase 3 data, we intend to begin to secure and build out additional manufacturing capacity to support expected NeoCart demand in the U.S. in future years, if NeoCart is approved by the FDA. We are currently evaluating strategies to supply the Japanese market upon Japanese regulatory approval, if any, but believe may be able to support the initial commercialization from our U.S. facilities.

Our manufacturing strategy is to own and operate fully integrated cGMP manufacturing operations for the commercial production of NeoCart in the event NeoCart receives FDA approval. We have historically manufactured the NeoCart implants for our clinical trials and are working to complete the transition of the production of the NeoCart components, or critical raw materials, to our facility in Lexington, Massachusetts in order to gain full control over quality, process, supply and costs. As part of our planned BLA, we intend to demonstrate the comparability of NeoCart implants made with the new raw materials to the prior implants that we produced with the critical raw materials from third-parties and are in the process of conducting the work necessary to support comparability. Please see the sections below entitled "NeoCart Technology and Materials Transfer" for additional information. Please see "Risk Factors—Risks Related to Our Business and Commercialization of Our Product Candidates—Failure to obtain, or any delay in obtaining, FDA approval regarding the comparability of critical NeoCart raw materials following our technology transfer and manufacturing location transition may have an adverse effect on our business, operating results and prospects" for additional information on the risks associated with our intellectual property strategy and portfolio.

We have also entered into a supply agreement with Collagen Solutions (UK) Limited (Collagen Solutions) pursuant to which we may seek to establish them as a secondary source of additional collagen for use in our manufacture of NeoCart in the U.S. We may seek to collaborate with Collagen Solutions for potential future European manufacturing capabilities for future clinical trials of NeoCart and commercialization, if approved. We may also enter into agreements with other contract manufacturers for future supplies of NeoCart or the NeoCart critical raw materials to meet any potential commercial demand.

NeoCart Manufacturing Process

Our manufacturing process for NeoCart is systematic and organized with specific steps that are tightly controlled. The first step includes receiving a biopsy from the patient's own cartilage from which cartilage cells can be isolated and expanded in number using segregated cell culture technology at our cGMP manufacturing facility in Waltham,

Massachusetts. Once we have achieved an adequate number of cartilage cells, these cartilage cells are placed into a sterile collagen solution provided to us in vials after sterile filtration by a third-party contract manufacturer, and then applied to the three-dimensional collagen scaffold. The scaffold was historically provided to us by a third-party supplier but we intend to use internally produced scaffolds in the commercial manufacturing process, subject to demonstrating comparability to the FDA and approval of the BLA for NeoCart. The scaffold is an important part of the manufacturing process as it provides an environment for the NeoCart implant to grow and develop into cartilage tissue. NeoCart is manufactured and matures under controlled conditions in our TEP system which exposes the product to pressure cycles designed to simulate the pressure cycles that cartilage is exposed to in the knee. After development and growth in the TEP system, each NeoCart is placed into a solution that allows further maturation prior to implantation. Once the implant is mature and has met the appropriate manufacturing and quality control specifications, which include certain biomarkers of native, articular, hyaline cartilage, it is shipped by a third-party to the clinical site for insertion in the patient. This typically occurs within three to five days after the completion of the manufacturing process. The manufacturing cycle time, from receipt of biopsy to delivery of the product, is approximately six to eight weeks. The range in cycle time is dependent upon the variability in the growth rates of the cells obtained from individual patients.

The quality control laboratory, located within our main Waltham, Massachusetts facility, handles cGMP release testing for the raw materials, CT3 components and adhesive, the collagen scaffold and final NeoCart. Further, our quality control group handles all in-process and finished product environmental monitoring related to the manufacturing process. Testing is performed pursuant to validated test methods using qualified equipment.

NeoCart Technology and Materials Transfer

Manufacturing of raw materials and components used in the NeoCart supply chain is undergoing a technology transfer from outsourced contract manufacturers, which we used for clinical manufacturing, to our manufacturing facility in Lexington, Massachusetts, which we will use for commercial manufacturing in the event NeoCart is approved by the FDA. This technology transfer will extend to the base collagen, the collagen honeycomb scaffold and certain of the three components of the CT3 bioadhesive—methylated collagen, curing solution and activated PEG. Sterile filtration and aseptic filling of our sterile collagen solution used in NeoCart production will continue to be performed by a third-party contract manufacturer until after commercialization. We do not anticipate any material changes to raw materials, components, formulations or properties, nor do we anticipate material changes to the NeoCart manufacturing process or finished product specifications as a result of the transfer.

Because we are transitioning production of certain critical raw material and components to our own manufacturing facility for future commercial production, we will be required to demonstrate to the FDA that the raw collagen material and the components manufactured in our facility are comparable to those that were used previously in clinical studies. In December 2014, we obtained FDA feedback and general agreement with our plans via a formal FDA-Sponsor Type C meeting, where we presented technology transfer and comparability plans that included our product test methods, and manufacturing process summaries. Based on internal review, guidance from FDA and a response from the FDA to our type C meeting received in January 2015, we believe our current strategy to generate and provide comparability data to the FDA for review should be sufficient.

In 2016, we reached agreement with the FDA on the data package for internally produced collagen, and in the second quarter of 2016 we incorporated internally produced collagen into the ongoing, NeoCart Phase 3 clinical trial. After the base collagen material, we focused on the remaining critical raw materials including the collagen scaffold and the adhesive, both of which have collagen as a component. We reached agreement with the FDA on the qualification and comparability plan for the NeoCart collagen scaffold in the third quarter of 2016 and are working to complete the transition and qualification of both the scaffold and certain components of the proprietary adhesive for inclusion in the BLA, subject to positive data from the NeoCart Phase 3 clinical trial. We believe we will be able to complete the transition without any additional clinical studies. However, as part of our BLA for NeoCart, we will be required to obtain FDA approval of the comparability of the critical NeoCart raw materials manufactured in-house.

Intellectual Property

Patent and trade secret protection is critical to our business. Our success will depend in large part on our ability to continue to protect our cell processing technology, materials science and products for tissue repair through a variety of methods, including seeking, maintaining and defending patents and other intellectual property intended to cover our products and compositions, their methods of use and processes for their manufacture, our platform technologies, our trade secrets and any other inventions that are commercially important to the development of our business. We actively seek patent protection in the United States and select foreign countries.

Our intellectual property portfolio is currently composed of 34 issued patents and 11 patent applications in the United States that we own, and 15 issued patents and one patent application in the United States that we license from academic institutions and business entities. We also have approximately 100 counterpart patent and patent applications owned or licensed in certain foreign jurisdictions. This portfolio of owned and in-licensed patents and patent applications covers aspects of: our implants, including NeoCart and our protein implants; our tissue engineering processor; our adhesives; our growth factors, methods of delivery of therapeutic agents and promoters for increased expression of protein; our method for treatment of ligament and tendon injuries; surgical tools for placing our implants; and our bone composites. The patents that cover the listed technologies have statutory expiration dates between 2019 and 2031.

We have entered into license agreements with various academic institutions and business entities to obtain the rights to use certain patents and patent applications for the development and commercialization of our technology and products. We also rely on know-how and continuing technological innovation to develop and maintain our proprietary position.

We license from Purpose Co., Ltd. (f/k/a Takagi Sangyo Co. Ltd. and f/k/a Takagi Industrial Co., Ltd.) (Purpose) an exclusive right to 39 issued patents and 6 pending patent applications worldwide relating to an exogenous tissue processor. Through this agreement, we have a sublicense to three issued U.S. patents and eight issued foreign patents owned by The Brigham and Women's Hospital, Inc. and Purpose that relate to methods of cultivating a cell or tissue of a living body to be cultivated inside a culture chamber and apparatuses for cultivating a cell or tissue. We also have an exclusive license to two issued U.S. patents and one pending U.S. patent application for restoration of articular cartilage matrix from the Board of Trustees of The Leland Stanford Junior University. The patents that have issued or may yet issue that have been licensed to us under these agreements will have statutory expiration dates between 2020 and 2031.

We have an exclusive license to a portfolio consisting of two families of issued patents and pending patent applications owned by Angiotech Pharmaceuticals (US), Inc. and Angiodevice International GmbH. This exclusivity is for CT3 for use in combination with intellectual property for the repair of articular cartilage, ligament, meniscus or tendon damage. The patents relate to methods of preparing biocompatible gels, biocompatible gel-forming compositions, methods of treating tissues by administering biocompatible gel-forming compositions, composition for forming a matrix useful as a high strength medical sealant, biocompatible polymer device for use in treating tissues, systems for forming a high strength medical sealant, methods for providing a high strength medical sealant on a surface, methods for applying a sealing layer to a native tissue surface, methods for effecting surgical adhesion, and methods for providing a sealant coating on the surface of a synthetic implant. Any patents within this portfolio that have issued or may yet issue will have a statutory expiration dates between 2019 and 2022.

We have an exclusive license to one patent family relating to growth factors and high level expression of heterologous proteins owned by Yeda Research and Development Co., Ltd. Any patents within this portfolio that have issued or may yet issue will have statutory expiration dates between 2021 and 2023.

We continually assess and refine our intellectual property strategy in order to fortify our position in our target markets. We cannot ensure that patents will be granted with respect to any of our pending owned or in-licensed patent applications or with respect to any patent applications we may own or license in the future, nor can we be sure that any of our existing owned or in-licensed patents or any patents we may own or license in the future will be useful in protecting our technology. Please see "Risk Factors—Risks Related to Our Intellectual Property" for additional information on the risks associated with our intellectual property strategy and portfolio.

Material Technology License Agreements

MEDINET Co., Ltd.

In December 2017, we entered into a License and Commercialization Agreement (the MEDINET Agreement) with MEDINET with regards to the commercialization of NeoCart in Japan. Pursuant to the terms of the MEDINET Agreement, we are eligible to receive up to an aggregate of approximately \$86.9 million in milestone payments plus royalties, consisting of (i) a non-refundable upfront payment of \$10.0 million which we received in January 2018, (ii) potential regulatory and development milestone payments of up to an aggregate of \$10.5 million, (iii) overall sales-dependent milestones of up to an aggregate of \$66.4 million and (iv) tiered royalties on net sales of NeoCart in Japan. In return for such consideration, we granted to MEDINET exclusive commercialization rights to NeoCart in Japan for the replacement or repair of damaged, worn or defective cartilage in humans and non-human animals.

The MEDINET Agreement will remain in effect until the later of (i) expiration of the last-to-expire valid and enforceable patent covering NeoCart in Japan and (ii) ten years from the first commercial sale of NeoCart in Japan. MEDINET has an option to extend the term for five years upon written notice to us prior to the end of the initial term. MEDINET has the right to terminate the MEDINET Agreement for any or no reason at any time, and we may terminate the MEDINET Agreement in the event MEDINET or one of its affiliates or sublicensees challenges a patent covering NeoCart in Japan. Additionally, either party may terminate the MEDINET Agreement for an uncured material breach by the other party or upon certain insolvency or bankruptcy proceedings involving the other party. We and MEDINET have agreed to indemnify each other for third-party claims arising out of either our or our affiliates' willful misconduct or negligence, breaches of representations, warranties, covenants, obligations or agreements contained in the MEDINET Agreement, or MEDINET's exploitation of NeoCart in its respective territory, subject to specified exclusions.

We and MEDINET have agreed to enter into supply, quality and pharmacovigilance agreements (the MEDINET Supply Agreements), pursuant to which MEDINET will purchase its requirements of NeoCart and the related biopsy kit from us. Pursuant to the terms of the MEDINET Agreement, the MEDINET Supply Agreements will contain provisions addressing several topics, including those set forth in the MEDINET Agreement.

Purpose Co., Ltd.

In May 2016, we amended our license agreement (the Amendment) with Purpose whereby we acquired the development and commercialization rights to NeoCart in Japan. Under the Amendment, we assumed sole responsibility for the development and commercialization of all or any portion our products in Japan. In addition, the amended agreement provides us with an exclusive, perpetual (with respect to patent rights, for the full term of each patent licensed) and sublicensable license, under Purpose's patent rights and technology relating to their tissue processor, in Japan, to make, use, sell, import and otherwise exploit products or services covered by claims of such Purpose patents or Purpose's technology, in connection with articular cartilage, ligaments, tendons and meniscus. The Amendment also terminates the license that Purpose held under the original license agreement to develop and commercialize Histogenics' patents and technology in Japan.

Pursuant to the Amendment, we are obligated to pay Purpose payments of up to \$10 million in the event certain milestones are satisfied as well as a royalty payment in the low single digits on the net sales in Japan for Histogenics products that rely on a Purpose patent or incorporate or necessarily rely upon any Purpose technology. Such royalty payment shall be reduced if the applicable Histogenics products do not rely on an outstanding Purpose patent.

The other terms of the agreement with Purpose remain in effect including our ability outside of Japan to (1) make, use and sell products or services covered by claims of Purpose's patents and (2) use and create derivative works of Purpose's technology for the design, development, manufacture, testing, support and commercialization of any product or service that incorporates or builds upon Purpose's technology, in each case, only in connection with articular cartilage, ligaments, tendons and meniscus. Purpose retained the right to sell its single unit exogenous tissue processer machines to research institutes for general but noncommercial use anywhere in the world.

As part of our agreement with Purpose, they continue to manufacture and sell single unit exogenous tissue processor machines to us. In addition, Purpose exclusively sublicensed to us its rights and obligations under the BWH-Purpose license, as amended from time to time. Under the Purpose-BWH license agreement, BWH granted Purpose an

exclusive, royalty-bearing, worldwide, sublicensable license, under its rights in licensed patents and patent applications co-owned by BWH and Purpose, to make, use and sell (1) apparatuses for cultivating a cell or tissue, (2) tissue or cell products made using such apparatuses, (3) tissue or cell products made using processes for cultivating a cell or tissue as disclosed in the licensed patents and patent applications and (4) any apparatus that cultivates cells or tissues using such processes, in each case, whose manufacture, use, or sale is covered by the claims of the licensed patents and patent applications, only for therapeutic use. BWH may terminate this agreement if Purpose, itself or through its sublicensees, does not achieve commercial distribution and sale of the licensed products in the United States by December 31, 2019. In return for extending the termination period through December 31, 2019 pursuant to an amendment effective November 2015, we agreed to pay BWH \$50,000 in November 2015 and three annual payments of \$30,000 on the anniversary of the effective date of such amendment for the three years thereafter.

Pursuant to our sublicense from Purpose, we are obligated to pay royalties and milestone payments and sublicense payments due on the BWH-Purpose license agreement. We have paid minimum royalty amounts of \$200,000 and sublicense payments of \$175,000 through December 31, 2017. Purpose agreed to pay BWH a royalty rate in the low single digits of our net sales of licensed products, subject to a minimum of \$20,000 annually, until the license agreement terminates or until royalty payments no longer have to be made. Purpose is obligated to make one additional sublicense payment of \$25,000 and milestone payments to BWH of (1) \$75,000 upon the first patient treated in Phase 3 clinical trials for each licensed product or licensed process and (2) \$75,000 upon final FDA approval for each licensed product or licensed process.

The agreement remains in effect for the life of the licensed patents, expected to be until October 19, 2028. Purpose may terminate the agreement by providing written notice to BWH at least 60 days in advance. BWH has the right to terminate the agreement if Purpose fails to make minimum royalty payments or other payments or otherwise breaches the agreement and such breach is not cured within 30 days of BWH providing notice to Purpose. Upon termination of the BWH-Purpose license agreement, our sublicense will convert to a nonexclusive license to Purpose's interest in the licensed products or processes. Upon written notice to Purpose of our intent to stop using the technology sublicensed to us in the BWH-Purpose license, Purpose will reassume all responsibility under the BWH-Purpose license.

Angiotech Pharmaceuticals (US), Inc. and Angiodevice International GmbH

In May 2005, we entered into a worldwide license agreement with Angiotech Pharmaceuticals (US), Inc. and Angiodevice International GmbH (collectively, Angiotech) for the right, under Angiotech's licensed patents and patent applications and technical information, to make, use and sell any product that includes both our intellectual property and CT3 for the repair of articular cartilage, ligament, meniscus or tendon damage, including related osteochrondal defects. The license excludes any product in which one nonliving ingredient is included in CT3 for the primary purpose of producing a physiological, metabolic or biological effect in mammals. The license grant was made exclusive under the fifth amendment to the license agreement that came into effect in August 2010. We have obligations to supply CT3 to Angiotech under certain terms and conditions, and Angiotech is entitled to use any data and results obtained from any clinical studies conducted by us with respect to CT3.

We paid \$1.0 million to Angiotech to make the license grant under the agreement exclusive. In addition, we paid four annual patent fees of \$50,000 each as of December 31, 2017. We are also obligated to pay an additional fee of \$3.0 million within 30 days after we receive regulatory approval from the FDA for a licensed product. As further consideration for the license, we also agreed to pay royalties at percentage rates of single digits of net sales of NeoCart and certain other products. We were able to reduce royalties from percentage rates of net sales in the double digits to this rate after making revenue share reduction payments that totaled \$2.0 million.

The agreement terminates on the earlier of May 12, 2035 and expiration of all royalty payment obligations under the agreement. Either party has the right to terminate the agreement if the other party materially breaches the agreement and fails to cure such breach within 30 days from the date of notice of such breach (ten days in the case of non-payment). We may also terminate the agreement by giving at least one year's notice. Angiotech may also terminate the agreement if we or any of our affiliates or sublicensees challenge the validity of Angiotech's patents rights or rights to improvements (or directly or indirectly support any such challenge), or if we are acquired by or merge with a third party that has developed or is marketing, or has an affiliate that has developed or is marketing, a competitive product prior to such acquisition or merger and the resulting or surviving entity post-acquisition or merger fails to

either continue to develop or sell licensed product at a level reasonably similar to the development or sale that was occurring prior to the acquisition or merger, during the six-month period following the acquisition or merger. Competitive product means, in a given country, (1) a drug or biologic approved for marketing or in Phase 3 clinical development, (2) a 510(k), or foreign equivalent, device approved for marketing, or (3) an FDA Premarket Approval, or foreign equivalent, device approved for marketing or in pivotal study clinical development, other than a licensed product, that acts (or is being developed to act) for one or more target label indications substantially similar to one or more approved or target label indications for a licensed product.

Koken Co., Ltd.

In March 2013, we entered into a license agreement with Koken Co., Ltd. (Koken) for a non-exclusive, non-transferable and non-sublicensable right to use its know-how related to the process for manufacturing atelocollagen honeycomb sponge materials, which we use in our scaffolds. Pursuant to the agreement, we paid Koken a fee in March 2013 for such right. Koken may terminate this agreement if we fail to perform any obligation under the agreement and such failure remains uncured for more than 30 days, if we become insolvent, bankrupt, go into liquidation or receivership, or if we file for bankruptcy or a petition in bankruptcy is filed against us.

The Board of Trustees of The Leland Stanford Junior University

In April 2001, we entered into a license agreement with The Board of Trustees of The Leland Stanford Junior University (Stanford) for patent rights relating to the restoration of articular cartilage. Our agreement with Stanford provides us with a worldwide license to make and sell products covered by claims of the licensed patents for growth, ontogenesis, and regeneration of cartilaginous tissues and collagen. Under the agreement, Stanford agreed not to grant further licenses to such rights in such field.

We paid Stanford \$30,000 upon execution of the agreement and, as of December 31, 2017, \$444,000 as reimbursement for patent-related costs incurred by Stanford. We are required to pay Stanford a yearly royalty fee of \$10,000, which is creditable against earned royalty payments due on net sales of that year. We have paid \$150,000 in yearly royalty fees through December 31, 2017. Stanford is also entitled to a low single digit percentage rate of our net sales in royalties. We paid Stanford milestone payments of \$35,000 upon issuance of the first licensed patent and \$50,000 upon initiation of Phase 1 clinical trials of the licensed product in the first field that requires separate regulatory authority clinical approval. We have paid Stanford a milestone payment of \$50,000 upon initiation of Phase 1 clinical trials of the licensed product in other fields that requires separate regulatory authority clinical approval, and are obligated to pay an additional milestone payment of \$300,000 upon FDA marketing approval of the first licensed product.

The agreement terminates on the date that the last of the licensed patents expire, expected to be January 25, 2021. We may terminate the agreement by giving Stanford notice in writing at least 30 days in advance of the date of termination. Stanford has the right to terminate the agreement if we are in default in payment of royalty or providing of reports, if we are in breach of any other provisions of the agreement, or if we provide a false report to Stanford, and in each case, we fail to remedy such default, breach or false report within 30 days after written notice thereof. We are obligated to have licensed products relating to growth, ontogenesis and regeneration of cartilaginous tissue available for commercial sale by December 31, 2015. If we fail to fulfill such obligation, Stanford may terminate our rights with respect to the applicable part of the field of use. Stanford may also terminate the agreement if we or our sublicensees have not sold licensed products for a continuous period of one year after the first commercial sale of licensed products.

Advanced BioMatrix, Inc.

In April 2014, we entered into an agreement with Advanced BioMatrix, Inc. (ABM) for a nonexclusive, nontransferable (except as expressly provided in the agreement), non-sublicensable (except as provided in the agreement), perpetual, irrevocable, worldwide, royalty-free right and license to use its technology related to certain collagen solutions and to make, use, sell and otherwise exploit collagen solutions produced using such technology, solely for the development and commercialization, including generation, implantation and use, of engineered tissue and biomaterials in the field of orthopedics. Pursuant to the agreement, we paid fees in April and November 2014 and will reimburse ABM for mutually agreed upon expenses for such rights and services to be performed by ABM for us in connection with such technology. This agreement will remain in effect until we or ABM provides written notice to terminate the agreement. Either party may terminate the agreement if the other party materially breaches any material term of the agreement and fails to cure such breach within 45 days after receiving notice of such breach.

Intrexon Corporation

In September 2014, we entered into our ECC with Intrexon governing a "channel collaboration" arrangement in which we will use Intrexon's current and future proprietary technology directed towards the design, identification, culturing and/or production of genetically modified cells (Technology). The ECC grants us an exclusive worldwide license to utilize Intrexon's Technology to develop and commercialize allogeneic genetically modified chondrocyte cell therapeutics for the treatment or repair of damaged articular hyaline cartilage in humans. Under the ECC, we agreed that we would not pursue, outside of our relationship with Intrexon, the utilization of any synthetic biology platform in conjunction with a universal cell line for the development or commercialization of any products for the purpose of treating and/or repairing damaged articular hyaline cartilage in humans where such products would compete with commercial products resulting from our collaboration with Intrexon.

Contemporaneously with entering into the ECC, we issued a 6% convertible promissory note in the principal amount of \$10.0 million as partial consideration for the execution and delivery of the ECC with Intrexon, which was converted into 918,206 shares of our common stock in connection with our initial public offering.

The ECC provides for the establishment of committees comprised of equal numbers of representatives from Intrexon and our company that will govern activities in the areas of project establishment, chemistry, manufacturing and controls, clinical and regulatory matters, commercialization efforts and intellectual property.

Pursuant to the ECC, we are responsible for the research and development costs incurred by Intrexon associated with the development of product candidates developed under our collaboration, the effect of which may increase the level of our overall research and development expenses. Subject to certain exceptions, we will be responsible for, among other things, funding the further anticipated development of cell lines toward the goal of commercialization, conducting preclinical and clinical development of candidate product(s), as well as for other aspects of manufacturing and the commercialization of the product(s). Among other things, Intrexon will be responsible for technology discovery efforts and cell line development. We will reimburse Intrexon for 50% of the costs it incurs under the ECC pursuant to a jointly agreed upon work plan prior to the acceptance by the FDA or equivalent regulatory agency in an applicable jurisdiction of an Investigational New Drug Application (IND) or equivalent regulatory filing for a collaboration product, and the remaining 50% of such costs after such filing acceptance by the FDA or equivalent regulatory authority. As of December 31, 2017, we have paid Intrexon \$3.0 million in research and development expenses and have an additional \$3.0 million payable.

We will pay Intrexon a royalty fee of a low double digit percentage of the gross profit derived from the sale of products developed from ECC. We will also pay Intrexon an intermediate double digit percentage of sublicensing revenue we may receive pursuant to certain conditions set forth in the ECC.

We have also agreed to make certain payments to Intrexon upon our achievement of designated commercialization and sales milestones in the form of shares of our common stock (based upon the fair market value of the shares otherwise required to be issued) or, at our option, a cash payment including up to \$12 million of development and regulatory milestones and up to \$22.5 million of commercialization milestones. In the event that we consummate an acquisition of our company prior to paying to Intrexon any one or more of the milestone payments and the ECC is transferred or assigned to the buyer in connection with such acquisition, then all subsequent milestone payments will thereafter each be payable only in cash to Intrexon.

The ECC shall continue until it is terminated pursuant to certain triggering events, as specified in the ECC. We may voluntarily terminate the ECC at any time upon 90 days' written notice to Intrexon. Either party may terminate the ECC upon 60 days' written notice following a material breach, and failure to cure such breach by the other party. Intrexon may also terminate the ECC if: we fail to pursue therapies demonstrably superior to existing therapies and those under development by us using the Technology to commercialize products under the ECC; or we attempt to assign the ECC, other than as permitted under the ECC.

Upon termination of the ECC, we may continue to develop and commercialize any product developed under the ECC that, at the time of termination satisfies at least one of the following criteria: (i) the product is being sold by us triggering profit sharing payments under the ECC to Intrexon; (ii) the product has received regulatory approval; (iii) the product is a subject of an application for regulatory approval in the field covered by the ECC that is pending before the applicable regulatory authority; and (iv) the particular product is the subject of at least an ongoing or completed human clinical trial wherein the product was implanted into at least one patient.

Competition

The cell therapy and regenerative medicine sector is characterized by innovative science, rapidly advancing technologies and a strong emphasis on proprietary products. While we believe that our technology, development experience, scientific knowledge and intellectual property portfolio provide us with competitive advantages, we face potential competition from many different sources, including major pharmaceutical, specialty pharmaceutical, biotechnology and regenerative medicine companies, academic institutions, governmental agencies and public and private research institutions.

The competitive landscape in the field of articular cartilage repair in the U.S. is emerging and has stimulated a substantial amount of interest from companies developing tissue repair solutions. Companies have employed a variety of approaches to meet the goals of cartilage repair. The approaches, which represent the scientific evolution of the field, can be generally categorized in five ways: (1) non-cell-based, such as Arthrosurface's HemiCAP and Anika's Hyalofast; (2) uncultured cell-based (with or without scaffold), such as Zimmer's DeNovo NT, Arthrex's BioCartilage and Osiris' Cartiform, distributed exclusively with Arthrex; (3) cultured cell-based (without scaffold), such as ISTO's RevaFlex; (4) cultured cell- and scaffold-based, such as Vericel's MACI and the Aesculap division of B. Braun Medical's NovoCart 3D; and (5) cultured cell- and scaffold-based incorporating tissue engineering, such as NeoCart.

For knee cartilage repair and regeneration, the market is large and growing, driven by more knee injuries in an increasingly active population. Worldwide, many additional products are commercially available, but the majority of these products were historically only available in the EEA. Carticel and MACI are currently the only two biologic products approved by the FDA, with MACI having been approved in December 2016. Carticel was approved by the FDA in 1997 and had a restrictive label that limits its use to salvage cases. However, we believe that MACI currently does not have similar label restrictions but is targeted to patients with larger lesions which represent only a fraction of the overall market for knee cartilage repair. NovoCart 3D and Hyalofast are in U.S. clinical development and based on our internal analysis of publicly available information, we believe may be approved in 2023 and 2022, respectively. However, their early clinical data have not been published in highly regarded peer-reviewed journals and the results of their clinical development program in the U.S. are unknown. Although minimally-modified cells such as DeNovo NT, which launched in the United States in 2007, and acellular cartilage matrix products such as Cartiform and Arthrex's BioCartilage are available in the United States, their path to market did not require a rigorous regulatory path and their clinical data to date has been sparse and commercial uptake limited. Product-less procedures such as debridement and microfracture continue to dominate the U.S. market. We believe that NeoCart's potential to offer rapid onset pain relief and return to function combined with long-term durable outcomes will be important factors in our ability to achieve commercial success, subject to positive data from our Phase 3 clinical trial of NeoCart and approval from the FDA. Specifically, we believe that the one-year primary endpoint will become the new standard in the marketplace.

In Japan, a historical cultured cell-based product, known as JACC is sold by Japan Tissue Engineering Co., Ltd (J-TEC). This product has some of the same limitations of first-generation autologous chondrocyte implantation products in the U.S. including limited efficacy, lengthy surgery and extended patient rehabilitation. Several cultured cell and cultured cell and scaffold combinations are in various stages of clinical development in Japan, with the earliest potential new competitive entries in 2023. None of these products or therapies are believed to have the robust clinical data and one-year primary endpoint that NeoCart may have in its claims, if approved by PMDA in Japan.

Any product candidates that we successfully develop and commercialize will compete with existing therapies and new therapies that may become available in the future. Our competitors may move faster and have substantially greater financial, technical and human resources that could put them at an advantage in the development of safe and efficacious products and may help them obtain regulatory approval for their products more rapidly, as well as achieve more widespread market acceptance. We believe, however, the competitive benefits of NeoCart will allow us to position NeoCart effectively as a strong contender in the tissue repair market.

Government Regulation

Regulatory Background on Autologous Cellular Products

The FDA does not apply a single regulatory scheme to human tissues and the products derived from human tissue. On a product-by-product basis, the FDA may regulate such products as drugs, biologics, or medical devices, in addition to regulating them as human cells, tissues, or cellular or tissue-based products (HCT/Ps), depending on whether or not the particular product triggers any of an enumerated list of regulatory factors. A fundamental difference in the treatment of products under these classifications is that the FDA generally permits HCT/Ps that do not trigger any of those regulatory factors to be commercially distributed without marketing approval. In contrast, products that trigger those factors, such as if they are more than minimally manipulated when processed or manufactured, are regulated as drugs, biologics, or medical devices and require FDA approval. The FDA has designated NeoCart as a biologic under the jurisdiction of the Center for Biologics Evaluation and Research and market access or approval will require BLA approval.

In 1997, the FDA began requiring a BLA for autologous cellular products and approved the already-marketed Carticel contingent on further clinical trials. In 2000, Carticel's indication narrowed to second-line therapy for patients with inadequate response to prior treatment. As of December 2011, the FDA requires evidence of clinical efficacy against approved and validated endpoints and standard of care control arm as outlined in their final guidance on the subject of cartilage repair.

The grant of marketing authorization in the EEA for products containing viable human tissues or cells such as NeoCart is governed by Regulation 1394/2007/EC on advanced therapy medicinal products, read in combination with Directive 2001/83/EC of the European Parliament and of the Council, commonly known and the Community code on medicinal products. Regulation 1394/2007/EC lays down specific rules concerning the authorization, supervision and pharmacovigilance of gene therapy medicinal products, somatic cell therapy medicinal products and tissue engineered products. Manufacturers of advanced therapy medicinal products must demonstrate the quality, safety and efficacy of their products to the European Medicines Agency (EMA), which is required to provide an opinion regarding the application for marketing authorization. The European Commission grants or refuses marketing authorization in light of the opinion delivered by the EMA.

Applicants for marketing authorization for medicinal products in the EEA are required to submit applications for marketing authorization based on the ICH Common Technical Document and must demonstrate the safety, quality and efficacy of the medicinal product for which the marketing authorization is sought. The application must include the results of pre-clinical tests and clinical trials conducted with the medicinal product. The conduct of clinical trials in the EEA is governed by Directive 2001/20/EC which imposes obligations and procedures that are similar to those provided in applicable U.S. laws. The obligations provided in the European Union (EU) Good Clinical Practice rules and EU Good Laboratory Practice must also be respected during conduct of the trials. Clinical trials must be approved by the competent regulatory authorities and the competent Ethics Committees in the EU Member States in which the clinical trials take place. Moreover, applicants are required to demonstrate that studies have been conducted with the medicinal product in the pediatric population as provided by a Pediatric Investigation Plan approved by the Pediatric Committee of the EMA. Alternatively, confirmation that the applicant has obtained a waiver or deferral for the conduct of these studies must be provided.

Anticipated FDA Regulatory and Approval Process for NeoCart

We anticipate NeoCart, if approved, to be the first autologous cell- and scaffold-based product in the U.S. market to have been studied in a randomized controlled trial with a rigorous responder analysis under an approved SPA.

The FDA approved the NeoCart Phase 3 study design under the SPA process and concluded that the trial "design and planned analyses ... sufficiently address the studies' objectives ... these studies are adequately designed to provide the necessary data that ... could support a license application submission." We anticipate the SPA to be binding on the FDA review division, with limited exceptions provided by FDA guidance, such as the FDA "determines that a substantial issue essential to determining the safety or efficacy of the [product] has been identified after the testing has begun," or if we fail to follow the agreed-upon protocol.

Reimbursement

In both domestic and foreign markets, sales of any regulatory-approved products depend in part upon the availability of reimbursement from third-party payors. Third-party payors include government health programs, such as Medicare and Medicaid, private health insurers and managed care providers, and other organizations. Reimbursement policy involves coding, coverage and payment decisions and our business strategy is to produce the necessary information for optimal decision-making by payors.

Coding: While reimbursement policy for NeoCart is uncertain at this point, we believe that the existing Current Procedural Terminology, Healthcare Commission Procedure Coding System and International Classification of Diseases, Ninth Edition coding options for ACI are sufficiently broad that they could apply to NeoCart.

Coverage: Our goal is to demonstrate improved health outcomes (e.g., improved patient outcomes and quality of life on several parameters, lower total costs including lower overall utilization of healthcare services and faster return to work) for patients receiving NeoCart compared to microfracture, an important element in securing coverage decisions by payors (Medicare and private payors).

Payment: Analysis of recent trends in ACI coverage (discharge data) suggest that patients between 18 and 64 years of age constitute the majority of the market for ACI, resulting in a market dominated by private payors. Only 10% to 20% of ACI patients are estimated to be 65 years of age and older. While limited data is available for private payor reimbursement of ACI, these payors typically reimburse inpatient procedures with bundling mechanisms similar to Medicare Severity Diagnosis Related Groups. In addition, some private payors also tend to use Medicare rates as benchmarks when setting their own fee schedules. In preparation for the potential launch of NeoCart, if ever, we are developing a reimbursement dossier to facilitate the introduction of NeoCart into the marketplace. In November 2014, we submitted a protocol amendment to the FDA to augment additional Health Economics Outcomes Research data to further support our future reimbursement initiatives. These data would collect additional key economic data and outcomes associated with quality of life, productivity and return to work status, and healthcare resource utilization related to direct and indirect costs. Upon receipt of this data we plan to provide objective clinical data, patient-reported quality of life data and health economic data demonstrating NeoCart's value to assist in optimizing payment decisions for NeoCart.

Government Regulation Overview

United States

Overview

In the United States, the FDA regulates biological products under the Federal Food, Drug, and Cosmetic Act and the Public Health Service Act and related regulations. Biological products are also subject to other federal, state, local, and foreign statutes and regulations. The FDA and comparable regulatory agencies in state and local jurisdictions and in foreign countries impose substantial requirements upon the clinical development, manufacture and marketing of biological products. These agencies and other federal, state, local, and foreign entities regulate research and development activities and the testing, manufacture, quality control, safety, effectiveness, packaging, labeling, storage, distribution, record keeping, reporting, approval, advertising and promotion of our products. Failure to comply with the applicable U.S. regulatory requirements at any time during the product development process, including clinical testing, approval process or after approval may subject an applicant to administrative or judicial sanctions.

Government regulation may delay or prevent marketing of product candidates for a considerable period of time and impose costly procedures upon our activities. The testing and approval process requires substantial time, effort, and financial resources, and we cannot be certain that the FDA or any other regulatory agency will grant approvals for NeoCart or any future product candidates on a timely basis, if at all. The FDA's policies may change and additional government regulations may be enacted that could prevent or delay regulatory approval of NeoCart or any future product candidates or approval of new disease indications or label changes. We cannot predict the likelihood, nature or extent of adverse governmental regulation that might arise from future legislative, judicial, or administrative action, either in the United States or abroad.

Marketing Approval

The process required by the FDA before biological products may be marketed in the United States generally involves the following:

- completion of nonclinical laboratory and animal tests according to good laboratory practices, and applicable requirements for the humane use
 of laboratory animals or other applicable regulations;
- submission to the FDA of an IND which must become effective before human clinical trials may begin;
- performance of adequate and well-controlled human clinical trials according to the FDA's regulations commonly referred to as good clinical
 practices (GCP), and any additional requirements for the protection of human research patients and their health information, to establish the
 safety and efficacy of the proposed biological product for its intended use or uses;
- submission to the FDA of a BLA for marketing approval that includes substantive evidence of safety, purity, and potency from results of nonclinical testing and clinical trials;
- satisfactory completion of an FDA pre-approval inspection of manufacturing facilities where the biological product is produced to assess compliance with good manufacturing practices (GMP) to assure that the facilities, methods and controls are adequate to preserve the biological product's identity, strength, quality and purity and, if applicable, the FDA's current good tissue practices (GTP) for the use of human cellular and tissue products to prevent the introduction, transmission or spread of communicable diseases;
- potential FDA audit of the nonclinical study sites and clinical trial sites that generated the data in support of the BLA; and
- FDA review and approval, or licensure, of the BLA, which must occur before a biological product can be marketed or sold.

U.S. Biological Products Development Process

Before testing any biological product candidate in humans, the product candidate enters the nonclinical testing stage. Nonclinical tests include laboratory evaluations of product chemistry, toxicity and formulation, as well as animal studies to assess the potential safety and activity of the product candidate. The conduct of the nonclinical tests must comply with federal regulations and requirements including good laboratory practices.

Prior to commencing the first clinical trial, the clinical trial sponsor must submit the results of the nonclinical tests, together with manufacturing information, analytical data, any available clinical data or literature and a proposed clinical protocol, to the FDA as part of an initial IND. Some nonclinical testing may continue even after the IND is submitted. The IND automatically becomes effective 30 days after receipt by the FDA unless the FDA, within the 30-day time period, raises concerns or questions about the conduct of the clinical trial and places the clinical trial on a clinical hold. In such case, the IND sponsor must resolve any outstanding concerns with the FDA before the clinical trial may begin. Further, an IRB for each site proposing to conduct the clinical trial must review and approve the plan for any clinical trial before it commences at that site. An IRB is charged with protecting the welfare and rights of study subjects and considers such items as whether the risks to individuals participating in the clinical trials are minimized and are reasonable in relation to anticipated benefits. The IRB also approves the form and content of the informed consent that must be signed by each clinical trial subject or his or her legal representative and must monitor the clinical trial until completed. The FDA or IRB may impose clinical holds on a biological product candidate at any time before or during clinical trials due to safety concerns or non-compliance. If the FDA imposes a clinical hold, trials may not recommence without FDA or IRB authorization and then only under terms authorized by the FDA and IRB. Accordingly, we cannot be sure that submission of an IND will result in the FDA allowing clinical trials to begin or that, once begun, issues will not arise that will result in the suspension or termination of such trials.

Clinical trials involve the administration of the biological product candidate to healthy volunteers or patients under the supervision of qualified investigators, generally physicians not employed by or under the trial sponsor's control. Clinical trials are conducted under protocols detailing, among other things, the objectives of the clinical trial, dosing procedures, subject selection and exclusion criteria, and the parameters to be used to monitor subject safety,

including stopping rules that assure a clinical trial will be stopped if certain adverse events should occur. Each protocol and any amendments to the protocol must be submitted to the FDA as part of the IND and to the IRB.

For purposes of BLA approval, human clinical trials are typically conducted in three sequential phases that may overlap:

- Phase 1—The biological product is initially introduced into healthy human patients and tested for safety. In the case of some products for severe or life-threatening diseases, especially when the product may be too inherently toxic to ethically administer to healthy volunteers, the initial human testing is conducted in patients. These trials may also provide early evidence on effectiveness.
- Phase 2—These trials are conducted in a limited number of patients in the target population to identify possible adverse effects and safety risks, to preliminarily evaluate the efficacy of the product for specific targeted diseases and to determine dosage tolerance and optimal dosage. Multiple Phase 2 clinical trials may be conducted by the sponsor to obtain information prior to beginning larger and more expensive Phase 3 clinical trials.
- Phase 3—Phase 3 trials are undertaken to provide statistically significant evidence of clinical efficacy and to further evaluate dosage, potency and safety in an expanded patient population at multiple clinical trial sites. They are performed after preliminary evidence suggesting effectiveness of the product has been obtained, and are intended to establish the overall benefit-risk relationship of the investigational product and to provide an adequate basis for product approval and labeling.

Post-approval clinical trials, sometimes referred to as Phase 4 clinical trials, may be conducted after initial marketing approval. These trials may be required by the FDA as a condition of approval and are used to gain additional experience from the treatment of patients in the intended therapeutic indication, particularly for long-term safety follow-up. The FDA now has express statutory authority to require post-market clinical trials to address safety issues. All of these trials must be conducted in accordance with GCP requirements in order for the data to be considered reliable for regulatory purposes.

During all phases of clinical development, regulatory agencies require extensive monitoring and auditing of all clinical activities, clinical data and clinical trial investigators. Annual progress reports detailing the results of the clinical trials must be submitted to the FDA. Written IND safety reports must be promptly submitted to the FDA and the investigators for serious and unexpected adverse events; any findings from other studies, tests in laboratory animals or in vitro testing that suggest a significant risk for human patients; or any clinically important increase in the rate of a serious suspected adverse reaction over that listed in the protocol or investigator brochure. The sponsor must submit an IND safety report within 15 calendar days after the sponsor determines that the information qualifies for reporting. The sponsor also must notify the FDA of any unexpected fatal or life-threatening suspected adverse reaction within seven calendar days after the sponsor's initial receipt of the information.

Phase 1, Phase 2 and Phase 3 clinical trials may not be completed successfully within any specified period, if at all. Regulatory authorities, a data safety monitoring board or the sponsor may suspend a clinical trial at any time on various grounds, including a finding that the participants are being exposed to an unacceptable health risk. Similarly, an IRB can suspend or terminate approval of a clinical trial at its institution if the clinical trial is not being conducted in accordance with the IRB's requirements or if the biological product has been associated with unexpected serious harm to patients.

Our ongoing and planned clinical trials for our product candidates may not begin or be completed on schedule, if at all. Clinical trials can be delayed for a variety of reasons, including delays in:

- obtaining regulatory approval to commence a trial;
- reaching agreement with third-party clinical trial sites and their subsequent performance in conducting accurate and reliable trials on a timely basis;
- obtaining IRB approval to conduct a trial at a prospective site;

- recruiting patients to participate in a trial; and
- supply of the biological product.

Typically, if a biological product is intended to treat a chronic disease, as is the case with NeoCart, safety and efficacy data must be gathered over an extended period of time, which can range from six months to three years or more. Success in early stage clinical trials does not ensure success in later stage clinical trials. Data obtained from clinical activities is not always conclusive and may be susceptible to varying interpretations, which could delay, limit or prevent regulatory approval.

Concurrent with clinical trials, companies usually complete additional animal studies and must also develop additional information about the physical characteristics of the biological product as well as finalize a process for manufacturing the product in commercial quantities in accordance with GMP requirements. To help reduce the risk of the introduction of adventitious agents with the use of biological products, the Public Health Service Act emphasizes the importance of manufacturing control for products whose attributes cannot be precisely defined. The manufacturing process must be capable of consistently producing quality batches of the product candidate and, among other things, the sponsor must develop methods for testing the identity, strength, quality, potency and purity of the final biological product. Additionally, appropriate packaging must be selected and tested and stability studies must be conducted to demonstrate that the biological product candidate does not undergo unacceptable deterioration over its shelf life.

U.S. Review and Approval Processes

In order to obtain approval to market a biological product in the United States, a BLA must be submitted to the FDA that provides data establishing to the FDA's satisfaction the safety, purity and potency of the investigational biological product for the proposed indication. The application includes all data available from nonclinical studies and clinical trials, including negative or ambiguous results as well as positive findings, together with detailed information relating to the product's manufacture and composition, and proposed labeling, among other things. The testing and approval processes require substantial time and effort, and there can be no assurance that the FDA will accept the BLA for filing and, even if filed, that any approval will be granted on a timely basis, if at all.

Under the Prescription Drug User Fee Act (PDUFA), each BLA must be accompanied by a significant user fee and after approval, an approved biologic will also be subject to a program fee. The FDA adjusts the PDUFA user fees on an annual basis. According to the FDA's fee schedule, the user fee for an application requiring clinical data, such as a BLA, will be \$2.4 million for 2018. Fee waivers or reductions are available in certain circumstances, including a waiver of the application fee for the first application filed by a small business. Additionally, no user fees are assessed on BLAs for products designated as orphan drugs, unless the product also includes a non-orphan indication.

The FDA has 60 days from its receipt of a BLA to determine whether the application will be accepted for filing based on the FDA's threshold determination that the application is sufficiently complete to permit substantive review. The FDA may refuse to file any BLA that it deems incomplete or not properly reviewable at the time of submission and may request additional information. In this event, the BLA must be resubmitted with the additional information. The resubmitted application also is subject to review before the FDA accepts it for filing. After the BLA is accepted for filing, the FDA reviews the BLA to determine, among other things, whether the proposed product is safe and potent, or effective, for its intended use, and has an acceptable purity profile, and whether the product is being manufactured in accordance with GMPs to assure and preserve the product's identity, safety, strength, quality, potency, and purity, and biological product standards. The FDA may refer applications for novel biological products or biological products that present difficult questions of safety or efficacy to an advisory committee, typically a panel that includes clinicians and other experts, for review, evaluation and a recommendation as to whether the application should be approved and, if so, under what conditions. The FDA is not bound by the recommendations of an advisory committee, but it considers such recommendations carefully when making decisions.

Before approving a BLA, the FDA will inspect the facilities at which the product is manufactured. The FDA will not approve the product unless it determines that the manufacturing processes and facilities are in compliance with GMP requirements and adequate to assure consistent production of the product within required specifications. For a human cellular or tissue product, the FDA also will not approve the product if the manufacturer is not in compliance

with the GTP. These are FDA regulations that govern the methods used in, and the facilities and controls used for, the manufacture of HCT/Ps, which are human cells or tissue intended for implantation, transplant, infusion, or transfer into a human recipient. The primary intent of the GTP requirements is to ensure that cell and tissue based products are manufactured in a manner designed to prevent the introduction, transmission and spread of communicable disease. FDA regulations also require tissue establishments to register and list their HCT/Ps with the FDA and, when applicable, to evaluate donors through screening and testing. Additionally, before approving a BLA, the FDA may inspect one or more clinical sites to assure that the clinical trials were conducted in compliance with IND study requirements and GCP. To assure GMP, GTP and GCP compliance, an applicant must incur significant expenditure of time, money and effort. If the FDA determines the manufacturing process or manufacturing facilities are not acceptable, it typically will outline the deficiencies and often will require the facility to take corrective action and provide documentation evidencing the implementation of such corrective action. This may significantly delay further review of the application. If the FDA finds that a clinical site did not conduct the clinical trial in accordance with GCP, the FDA may determine the data generated by the clinical site should be excluded from the primary efficacy analyses provided in the BLA and request additional testing or data. Additionally, notwithstanding the submission of any requested additional information, the FDA ultimately may decide that the application does not satisfy the regulatory criteria for approval.

The FDA also has authority to require a Risk Evaluation and Mitigation Strategy (REMS) from manufacturers to ensure that the benefits of a biological product outweigh its risks. A sponsor may also voluntarily propose a REMS as part of the BLA. The need for a REMS is determined as part of the review of the BLA. Based on statutory standards, elements of a REMS may include "dear doctor letters," a medication guide, more elaborate targeted educational programs, and in some cases restrictions on distribution. These elements are negotiated as part of the BLA approval, and in some cases may delay the approval date. Once adopted, REMS are subject to periodic assessment and modification.

After the FDA completes its initial review of a BLA, it will communicate to the sponsor that the biological product will either be approved, or it will issue a complete response letter to communicate that the BLA will not be approved in its current form. The complete response letter usually describes all of the specific deficiencies in the BLA identified by the FDA. The deficiencies identified may be minor, for example, requiring labeling changes, or major, for example, requiring additional clinical trials. Additionally, the complete response letter may include recommended actions that the applicant might take to place the applicant in a condition for approval. If a complete response letter is issued, the applicant may either resubmit the BLA, addressing all of the deficiencies identified in the letter, or withdraw the application.

The FDA may not grant approval on a timely basis, or at all. We may encounter difficulties or unanticipated costs in our efforts to secure necessary governmental approvals, which could delay or preclude us from marketing our products. The testing and approval process for a biological product usually takes several years to complete.

One of the performance goals agreed to by the FDA under PDUFA is to review 90% of standard BLAs within ten months of the 60-day filing date and 90% of priority BLAs within six months of the 60-day filing date, whereupon a review decision is to be made. The FDA does not always meet its PDUFA goal dates for standard and priority BLAs and its review goals are subject to change from time to time. The review process and the PDUFA goal data may be extended by three months if the FDA requests or the BLA applicant otherwise provides additional information or clarification regarding information already provided in the submission within the last three months before the PDUFA goal date.

Even if a product candidate receives regulatory approval, the approval may be limited to specific disease states, patient populations and dosages, or the indications for use may otherwise be limited, which could restrict the commercial value of the product. Further, the FDA may require that certain contraindications, warnings, or precautions be included in the product labeling. The FDA may impose restrictions and conditions on product distribution, prescribing or dispensing in the form of a risk management plan, or otherwise limit the scope of any approval. In addition, the FDA may require Phase 4 postmarketing clinical trials, designed to further assess a biological product's safety and effectiveness, and testing and surveillance programs to monitor the safety of approved products that have been commercialized. Further, even after regulatory approval is obtained, later discovery of previously unknown problems with a product may result in the imposition of new restrictions on the product or even complete withdrawal of the product from the market. Delay in obtaining, or failure to obtain and maintain, regulatory approval for NeoCart, or obtaining approval but for significantly limited use, would harm our business.

FDA Post-Approval Requirements

Maintaining substantial compliance with applicable federal, state, local and foreign statutes and regulations requires the expenditure of substantial time and financial resources. Rigorous and extensive FDA regulation of biological products continues after approval, particularly with respect to GMP. We may rely, in the future, on third parties for the production of clinical and commercial quantities of any future products that we may commercialize. Manufacturers of our products are required to comply with applicable requirements in the GMP regulations, including quality control and quality assurance and maintenance of records and documentation. We cannot be certain that we or our present or future suppliers will be able to comply with the GMP and other FDA regulatory requirements. Other post-approval requirements applicable to biological products include reporting of GMP deviations that may affect the identity, potency, purity and overall safety of a distributed product, record-keeping requirements, reporting of adverse effects, reporting updated safety and efficacy information and complying with electronic record and signature requirements. After a BLA is approved, the product also may be subject to official lot release. As part of the manufacturing process, the manufacturer is required to perform certain tests on each lot of the product before it is released for distribution. If the product is subject to official release by the FDA, the manufacturer submits samples of each lot of product to the FDA together with a release protocol showing a summary of the history of manufacture of the lot and the results of all of the manufacturer's tests performed on the lot. The FDA also may perform certain confirmatory tests on lots of some products, such as viral vaccines, before releasing the lots for distribution by the manufacturer. In addition, the FDA conducts laboratory research related to the regulatory standards on the safety, purity, potency and effectiveness of biological products.

Discovery of previously unknown problems or the failure to comply with the applicable regulatory requirements, by us or our suppliers, may result in restrictions on the marketing of a product or withdrawal of the product from the market as well as possible civil or criminal sanctions and adverse publicity. FDA sanctions could include refusal to approve pending applications, suspension or revocation of an approval, clinical hold, warning or untitled letters, product recalls, product seizures, total or partial suspension of production or distribution, injunctions, fines, refusals of government contracts, mandated corrective advertising or communications with doctors, debarment, restitution, disgorgement of profits or civil or criminal penalties. Any agency or judicial enforcement action could have a material adverse effect on us.

Biological product manufacturers and other entities involved in the manufacture and distribution of approved biological products are required to register their facilities with the FDA and certain state agencies, and are subject to periodic unannounced inspections by the FDA and certain state agencies for compliance with GMPs and other laws. In addition, changes to the manufacturing process or facility generally require prior FDA approval before being implemented and other types of changes to the approved product, such as adding new indications and additional labeling claims, are also subject to further FDA review and approval.

Labeling, Marketing and Promotion

The FDA closely regulates the labeling, marketing and promotion of biological products, including direct-to-consumer advertising, promotional activities involving the internet, and industry-sponsored scientific and educational activities. While doctors are free to prescribe any product approved by the FDA for any use, a company can only make claims relating to safety and efficacy of a biological product that are consistent with FDA approval, and the company is allowed to market a biological product only for the particular use and treatment approved by the FDA. In addition, any claims we make for our products in advertising or promotion must be appropriately balanced with important safety and risk information and otherwise be adequately substantiated. Failure to comply with these requirements can result in adverse publicity, warning letters, corrective advertising, injunctions, seizures, potential civil and criminal penalties and exclusion from government healthcare programs.

Anti-Kickback and False Claims Laws

In the United States, the research, manufacture, distribution, sale and promotion of biological products are potentially subject to regulation by various federal, state and local authorities in addition to the FDA, including the Centers for Medicare & Medicaid Services, other divisions of the U.S. Department of Health and Human Services (for example, the Office of Inspector General), the U.S. Department of Justice, state Attorneys General, and other federal, state and local government agencies. For example, sales, marketing and scientific/educational grant

programs must comply with the Anti-Kickback Statute, the False Claims Act, the privacy regulations promulgated under the Health Insurance Portability and Accountability Act and similar state laws. Pricing and rebate programs must comply with the Medicaid Drug Rebate Program requirements of the Omnibus Budget Reconciliation Act, and the Veterans Health Care Act. If products are made available to authorized users of the Federal Supply Schedule of the General Services Administration, additional laws and requirements apply. All of these activities are also potentially subject to federal and state consumer protection and unfair competition laws.

As noted above, in the United States, we are subject to complex laws and regulations pertaining to healthcare "fraud and abuse," including the Anti-Kickback Statute, the False Claims Act and other state and federal laws and regulations. The Anti-Kickback Statute makes it illegal for any person, including a biological product manufacturer (or a party acting on its behalf), to knowingly and willfully solicit, receive, offer, or pay any remuneration that is intended to induce the referral of business, including the purchase or order of an item for which payment may be made under a federal healthcare program, such as Medicare or Medicaid. Violations of this law are punishable by up to five years in prison, criminal fines, administrative civil money penalties and exclusion from participation in federal healthcare programs. In addition, many states have adopted laws similar to the Anti-Kickback Statute. Some of these state prohibitions apply to the referral of patients for healthcare services reimbursed by any insurer, not just federal healthcare programs such as Medicare and Medicaid. Due to the breadth of these federal and state anti-kickback laws and the potential for additional legal or regulatory change in this area, it is possible that our future sales and marketing practices or our future relationships with physicians might be challenged under anti-kickback laws, which could harm us. Because we intend to commercialize products that could be reimbursed under a federal healthcare program and other governmental healthcare programs, we plan to develop a comprehensive compliance program that establishes internal controls to facilitate adherence to the rules and program requirements to which we will or may become subject.

The False Claims Act prohibits anyone from, among other things, knowingly presenting, or causing to be presented, for payment to federal programs (including Medicare and Medicaid) claims for items or services, including biological products, that are false or fraudulent. Although we likely would not submit claims directly to payers, manufacturers can be held liable under these laws if they are deemed to "cause" the submission of false or fraudulent claims by, for example, providing inaccurate billing or coding information to customers or promoting a product off-label. In addition, our future activities relating to the reporting of wholesaler or estimated retail prices for our products, the reporting of prices used to calculate Medicaid rebate information and other information affecting federal, state and third-party coverage and reimbursement for our products and the sale and marketing of our products, are subject to scrutiny under this law. For example, pharmaceutical companies have been prosecuted under the False Claims Act in connection with their off-label promotion of drugs. Penalties for a False Claims Act violation include three times the actual damages sustained by the government, plus mandatory civil penalties of between \$5,500 and \$11,000 for each separate false claim, the potential for exclusion from participation in federal healthcare programs, and, although the federal False Claims Act is a civil statute, conduct that results in a False Claims Act violation may also implicate various federal criminal statutes. If the government were to allege that we were, or convict us of, violating these false claims laws, we could be subject to a substantial fine and may suffer a decline in our stock price. In addition, private individuals have the ability to bring actions under the False Claims Act and certain states have enacted laws modeled after the False Claims Act.

There are also an increasing number of state laws that require manufacturers to make reports to states on pricing and marketing information. Many of these laws contain ambiguities as to what is required to comply with the laws. In addition, beginning in August 2013, a similar federal requirement requires manufacturers to track and report to the federal government certain payments made to physicians and teaching hospitals made in the previous calendar year. These laws may affect our sales, marketing, and other promotional activities by imposing administrative and compliance burdens on us. In addition, given the lack of clarity with respect to these laws and their implementation, our reporting actions could be subject to the penalty provisions of the pertinent state, and soon federal, authorities.

Other Regulations

We are also subject to numerous federal, state and local laws relating to such matters as safe working conditions, manufacturing practices, environmental protection, fire hazard control and disposal of hazardous or potentially hazardous substances. We may incur significant costs to comply with such laws and regulations now or in the future.

EU and EEA

Marketing authorization in the EU for products containing viable human tissues or cells such as NeoCart is governed by Regulation 1394/2007/EC on advanced therapy medicinal products, read in combination with Directive 2001/83/EC of the European parliament and of the Council, commonly known as the Community code on medicinal products. Regulation 1394/2007/EC establishes specific rules concerning the authorization, supervision and pharmacovigilance of gene therapy medicinal products, somatic cell therapy medicinal products and tissue engineered products. Manufacturers of advanced therapy medicinal products must demonstrate the quality, safety and efficacy of their products to the EMA which is required to provide an opinion regarding the application for marketing authorization. The European Commission grants or refuses marketing authorization in light of the opinion delivered by the EMA.

Applicants for marketing authorizations for medicinal products in the EEA are required to submit applications for marketing authorization in a form that is based on the ICH Common Technical Document, and must demonstrate the safety, quality and efficacy of the medicinal product for which the marketing authorization is sought. The application must include the results of pre-clinical tests and clinical trials conducted with the medicinal product.

The conduct of clinical trials in the EEA is governed by Directive 2001/20/EC which imposes obligations and procedures that are similar to those provided in applicable U.S. laws. The EU Good Clinical Practice rules and EU Good Laboratory Practice obligations must also be respected during conduct of the trials. Clinical trials must be approved by the competent regulatory authorities and the competent Ethics Committees in the EU Member States in which the clinical trials take place.

Moreover, applicants are required to provide evidence that studies have been conducted with the medicinal product in the pediatric population as provided by a Pediatric Investigation Plan approved by the Pediatric Committee of the EMA. Alternatively, confirmation that the applicant has obtained a waiver or deferral for the conduct of these studies must be provided. Cell-based products must also comply with Directive 2004/23/EC of the European Parliament and of the Council of March 31, 2004 on setting standards of quality and safety for the donation, procurement, testing, processing, preservation, storage and distribution of human tissues and cells (Tissues and Cells Directive). This Directive describes the conditions and quality requirements which must be applied when sourcing the cells intended for manufacturing of the cell-based medicinal product. The EU Member States have transposed the Tissues and Cells Directive into their national laws.

Locally different interpretations of the Tissue and Cells Directive have occurred during adoption of the national legal implementations by individual EU Member States. This has led to some inconsistency of approach leading to additional complexity in complying with the all-over requirements in this already difficult regulatory field.

Given the specific nature of cell-based products, the clinical development paths are less standardized than for classic pharmaceutical or biological products. Phase 1 studies are often not relevant, in particular for autologous cell-based products, since cells often need to be directly implanted into a tissue defect only present in patients. As cellular therapy Phase 3 studies are very complex to organize, often limited numbers of patients can be enrolled and follow up times can be very long, so that the design and execution of these large confirmatory trials might not always be possible to the classical extent. Upfront discussions and agreement with the regulatory authorities are an important criterion to success. It is also expected that new regulatory guidance will become available in the near future, more clearly describing the regulatory expectations.

Employees

As of December 31, 2017, we employed 45 full-time employees, including five in research and development, seven in clinical development and regulatory, 26 in manufacturing and quality control and assurance, and seven in executive, general and administrative. We have never had a work stoppage, and none of our employees is represented by a labor organization or under any collective bargaining arrangements.

Corporate Information

We were originally incorporated as a Massachusetts corporation in 2000. In 2006, we underwent a corporate reorganization pursuant to which we were incorporated as a Delaware corporation. Our principal offices are located at 830 Winter Street, 3rd Floor, Waltham, Massachusetts 02451, and our telephone number is (781) 547-7900. Our website address is www.histogenics.com. Our website and the information contained on, or that can be accessed through, our website shall not be deemed to be incorporated by reference in, and are not considered part of, this annual report. You should not rely on any such information in making your decision whether to purchase our common stock.

Available Information

We file annual, quarterly, and current reports, proxy statements, and other documents with the Securities and Exchange Commission (SEC) under the Securities Exchange Act of 1934, as amended (the Exchange Act). The public may read and copy any materials that we file with the SEC at the SEC's Public Reference Room at 100 F Street, NE, Washington, DC 20549. The public may obtain information on the operation of the Public Reference Room by calling the SEC at 1-800-SEC-0330. Also, the SEC maintains an Internet website that contains reports, proxy and information statements, and other information regarding issuers, including us, that file electronically with the SEC. The public can obtain any documents that we file with the SEC at www.sec.gov.

Copies of each of our filings with the SEC on Form 10-K, Form 10-Q and Form 8-K and all amendments to those reports, can be viewed and downloaded free of charge at our website, www.histogenics.com as soon as reasonably practicable after the reports and amendments are electronically filed with or furnished to the SEC.

Our code of ethics, other corporate policies and procedures, and the charters of our Audit Committee, Compensation Committee and Nominating/Corporate Governance Committee are available through our website at www.histogenics.com.

ITEM 1A. RISK FACTORS

Investing in our common stock involves risk. You should carefully consider the risks described below as well as all the other information in this report, including the consolidated financial statements and the related notes appearing at the end of this annual report on Form 10-K, before making an investment decision. The risks and uncertainties described below are not the only risks and uncertainties we face. Additional risks and uncertainties not presently known to us or that we currently deem immaterial also may impair our business operations. If any of the following risks actually occur, our business, results of operations and financial condition could suffer. In that event the trading price of our common stock could decline, and you may lose all or part of your investment. The risks discussed below also include forward-looking statements and our actual results may differ substantially from those discussed in these forward-looking statements.

Risks Related to Our Business and Commercialization of Our Product Candidates

We are a clinical-stage cell therapy company with a limited operating history of developing late-stage product candidates. There is a limited amount of information about us upon which to evaluate our product candidates and business prospects, making an investment in our common stock unsuitable for many investors.

We are a clinical-stage company focused on the development of restorative cell therapies (RCTs). We use the term RCT to refer to a new class of products we are developing that are designed to offer patients rapid-onset pain relief and restored function through the repair of damaged or worn tissue. We were formed in 2000 and have a limited operating history. Since inception we have devoted substantially all of our resources to the development of our cell therapy technology platform, the clinical and preclinical advancement of our product candidates, the creation, licensing and protection of related intellectual property rights and the provision of general and administrative support for these operations. We have not yet obtained regulatory approval for any product candidates in any jurisdiction or generated any significant revenues from product sales. If NeoCart or any of our future product candidates fails in clinical trials or preclinical development, or does not gain regulatory approval, or if our product candidates following regulatory approval, if any, do not achieve market acceptance, we may never become profitable or sustain profitability.

We commenced our first clinical trial in 2005, and we have a limited operating history developing clinical-stage RCTs upon which you can evaluate our business and prospects. In addition, besides our current ongoing NeoCart Phase 3 clinical trial, we have never conducted clinical trials of a size required for regulatory approvals. Further, we have not yet demonstrated an ability to successfully overcome many of the risks and uncertainties frequently encountered by companies in new and rapidly evolving fields, such as cell therapy. For example, to execute our current business plan we will need to successfully:

- execute our research and development strategies, including successfully completing our Phase 3 clinical trial of NeoCart and any future development programs for NeoCart or other future products;
- complete the transition of the NeoCart raw material manufacturing processes to our in-house facilities and satisfy the United States Food and Drug Administration (the FDA) as to the comparability of such raw materials to those manufactured by third parties to support a Biologics License Application (BLA) for NeoCart;
- secure additional funding as may be needed, including, without limitation, to complete our NeoCart Phase 3 clinical trial, and file a BLA with the FDA;
- obtain required regulatory approvals for the manufacturing and commercialization of NeoCart;
- obtain adequate reimbursement from third-party payors for NeoCart or any other product that may be commercialized, if approved;
- manage our spending as costs and expenses increase due to BLA preparation, potential regulatory approvals, manufacturing and potential commercialization;
- continue to build and maintain a strong intellectual property portfolio;
- recruit and retain qualified executive management and other personnel;

- build and maintain appropriate research and development, clinical, sales, manufacturing, financial reporting, distribution and marketing capabilities on our own or through third parties;
- expand potential indications of NeoCart and our RCT technology platform;
- · gain broad market acceptance for our product candidates; and
- develop and maintain successful strategic relationships.

If we are unsuccessful in accomplishing any of these objectives, we may not be able to develop product candidates, raise capital, expand our business or continue our operations.

Failure to obtain, or any delay in obtaining, FDA approval regarding the comparability of critical NeoCart raw materials following our technology transfer and manufacturing location transition may have an adverse effect on our business, operating results and prospects.

We are in the process of completing a technology transfer to transition the manufacturing of certain raw materials and components in the NeoCart supply chain from outsourced contract manufacturers to in-house manufacturing facilities. This technology transfer currently extends to our source collagen and collagen honeycomb scaffold, and may extend to certain of the three components of the CT3 bioadhesive - methylated collagen, curing component and activated polyethylene glycol.

We have also entered into a supply agreement with Collagen Solutions (UK) Limited (Collagen Solutions) pursuant to which we may request the manufacture of additional collagen used in our manufacture of NeoCart. We currently do not anticipate using any collagen produced by Collagen Solutions in the near future. However, we may need additional supplies of collagen or other critical raw materials above those we anticipate being able to produce in-house after commercialization, if ever.

Although we do not anticipate changes to the raw materials, formulations or properties, nor do we anticipate changes to the NeoCart manufacturing process or finished product specifications as a result of the transfer, we are required to demonstrate to the FDA that the raw materials manufactured in our facility, and which may be manufactured under our direction in third-party facilities (including, without limitation, facilities operated by Collagen Solutions or other third-party manufacturers) are comparable to the raw materials that were manufactured in the previous contract manufacturers' facilities. Demonstrating comparability requires evidence that the product is consistent with that produced for the clinical trial to assure that the technology transfer does not affect safety, identity, purity or efficacy during the expansion from pilot scale to full scale production. For example, in April 2016, the FDA approved our submission which provided equivalence data for the collagen manufactured at our Lexington, Massachusetts facility which would indicate that the collagen manufactured at such facility will require no further additional data or actual patient equivalence studies. However, there can be no assurance we will not be required to provide additional data to the FDA to support the approval of the NeoCart BLA. Similarly, in August 2016, the FDA notified us that it approved our collagen scaffold equivalence strategy using biomechanical data, once available, which we previously submitted in May 2016.

In the future, the FDA may determine that such analytical data is not sufficient to prove comparability of the raw materials produced at our in-house manufacturing sites, or the sites of third parties under our direction, to the raw materials sourced from external vendors for earlier clinical trial work, including the NeoCart Phase 3 clinical trial. If this is the case, the FDA may require that we provide additional preclinical or clinical data to provide evidence to support the comparability of the raw materials. The size, scope, length and costs of any new or supplemental clinical trials that may be required by the FDA to provide such data are not known at this time. Failure or delay in obtaining FDA approval of the comparability of our NeoCart raw materials or the FDA requiring us to provide clinical data may result in delays to our current projected timelines and could have an adverse effect on our business, operating results and prospects.

Additionally, our manufacturing sites, or those of third-party sites under our direction, may not receive FDA approval to operate at all, resulting in delays while we implement improvements necessary to receive approval which would lead to delays in the initiation of commercial production. In addition, we could encounter difficulties involving production yields, quality control and quality assurance, as well as shortages of qualified personnel,

leading to additional delays. Specifically, after the approval of NeoCart, if any, by the FDA we will only have one manufacturing suite in operation. In the event we encounter problems with that suite, we could be prohibited from supplying NeoCart to support commercialization activities or any future clinical trials. Failure to rapidly address and correct any such problems could have an adverse effect on our business, operating results and prospects.

We are heavily dependent on the success of our lead product candidate NeoCart, which is still under development in a Phase 3 clinical trial. If we are unable to obtain FDA approval for NeoCart, commercialize NeoCart in the future, or experience significant delays due to manufacturing or otherwise in doing so, our business will be materially harmed.

We have invested a significant portion of our time and financial resources in the development of NeoCart, our product candidate in clinical development. We anticipate that in the near term our ability to generate revenues will depend solely on the successful development, FDA approval, if at all, and commercialization of NeoCart. We may not complete our registration filings in our anticipated time frame. Even after we complete our BLA, the FDA may not accept our submission, may request additional information from us, including data from additional clinical trials, and, ultimately, may not grant marketing approval for NeoCart. In addition, the clinical data we have generated to date is susceptible to varying interpretations and many companies that have believed that their products performed satisfactorily in clinical trials have nonetheless failed to obtain FDA approval for their products.

If we are not successful in commercializing NeoCart, or are significantly delayed in doing so, our business will be materially harmed and we may need to curtail or cease operations. Our ability to successfully commercialize NeoCart will depend, among other things, on our ability to:

- successfully monitor patients during and after treatment and minimize the risk that enrolled subjects will drop out of the NeoCart Phase 3 clinical trial before they are evaluated for the primary endpoint;
- complete the data analysis for the NeoCart Phase 3 clinical trial and the BLA for NeoCart;
- produce, through a validated process, NeoCart in quantities sufficiently large to permit successful commercialization;
- receive marketing approvals from the FDA and similar foreign regulatory authorities;
- obtain adequate reimbursement from third-party payors for NeoCart, if approved;
- build a commercial infrastructure and launch commercial sales of NeoCart, including the training of physicians in the use of NeoCart;
- maintain adequate capital resources to fund operations through commercialization; and
- secure acceptance of NeoCart in the medical community and with third-party payors.

We have incurred significant losses since our inception and anticipate that we will continue to incur substantial losses for the next several years.

We have incurred net losses in each year since our inception, including net losses of \$26.4 million in 2017 and \$16.2 million in 2016. As of December 31, 2017 we had an accumulated deficit of \$208.2 million. We expect to continue to incur substantial losses for the next several years, and we expect these losses to increase as we continue our development of and seek regulatory approval for, NeoCart and potentially develop future product candidates. In addition, if we receive regulatory approval to market NeoCart or any of our future product candidates, we will incur additional losses as we scale our manufacturing operations and build an internal sales and marketing organization to commercialize any approved products. In addition, we expect our expenditures to increase as we add infrastructure and personnel to support our expanding operations in connection with the commercialization of NeoCart, if approved. We anticipate that our net losses and accumulated deficit for the next several years will be significant as we conduct our planned operations. Given our current development plans, we anticipate that our existing cash, cash equivalents and marketable securities will be sufficient to fund our operations into the fourth quarter of 2018. Accordingly, these factors, among others, raise substantial doubt about our ability to continue as a going concern. Because of the numerous risks and uncertainties associated with the development and commercialization of cell therapies, we are unable to accurately predict the timing or amount of the development and clinical expenses or when, or if we will be able to achieve, or maintain, profitability. In addition, our expenses could increase if we are required by the FDA or comparable foreign regulatory authorities to perform preclinical or clinical studies or trials

in addition to those currently expected, or if there are any delays in completing the technology transfer and manufacturing location transition of our NeoCart raw material manufacturing process or completing our clinical trials or the development and commercialization of NeoCart or our future product candidates. The amount of our future net losses will depend, in part, on the amount and timing of our expenses, our ability to generate revenue and our ability to raise additional capital. These net losses have had, and will continue to have, an adverse effect on our stockholders' equity and working capital.

We will require substantial additional funding, which may not be available to us on acceptable terms, or at all, and, if not available, may require us to delay, reduce or cease our product development activities and operations.

We are currently advancing our lead product candidate NeoCart through clinical development. Developing cell therapies, including conducting preclinical studies and clinical trials, is expensive. We will require substantial additional capital in order to file a BLA for NeoCart with the FDA, create additional manufacturing capacity for and to commercialize NeoCart and conduct the research and development and clinical and regulatory activities necessary to bring other product candidates to market. If the FDA or comparable foreign regulatory authorities require that we perform additional preclinical studies or clinical trials at any point or expand or extend our current trials, our expenses would further increase beyond what we currently expect, and the anticipated timing of any future clinical development activities and potential regulatory approvals may be delayed depending upon our allocation of resources and available funding. Raising funds currently or in the then-current economic environment may be difficult and additional funding may not be available on acceptable terms, or at all.

The global economic volatility and market instability has made the business climate more volatile and more costly. These economic conditions, and uncertainty as to the general direction of the macroeconomic environment, are beyond our control and may make any necessary debt or equity financing more difficult, more costly, and more dilutive. Additional funds may not be available when we need them on terms that are acceptable to us, or at all. If adequate funds are not available to us on a timely basis, or on acceptable terms, we may be required to delay, limit, reduce or terminate preclinical studies, clinical trials or other development activities for one or more of our product candidates or delay, limit, reduce or terminate our establishment of manufacturing, sales and marketing capabilities or other activities that may be necessary to commercialize our product candidates.

The amount and timing of our funding requirements will depend on many factors, including:

- the timing of and costs involved in obtaining NeoCart regulatory approvals, including the submission of the BLA for NeoCart;
- the scope, progress, expansion, costs and results of our clinical trials;
- the scope, timing and costs of manufacturing NeoCart implants;
- the timing of and costs associated with obtaining FDA approval of the comparability of the NeoCart and NeoCart raw materials
 manufactured in our facilities, or in third-party facilities at our direction, with the raw materials that were manufactured by third-parties for
 the use in our NeoCart clinical trials;
- market acceptance of NeoCart following the receipt of regulatory approval, if any;
- our ability to obtain adequate reimbursement from third-party payors for NeoCart or any other product that may be commercialized, if approved;
- the resources we devote to marketing and commercializing NeoCart, if approved;
- the scope, progress, expansion and costs of the commercial manufacturing of NeoCart;
- the costs of maintaining, expanding and protecting our intellectual property portfolio, including potential litigation costs and liabilities associated therewith; and
- our need to implement additional internal systems and infrastructure, including financial and reporting systems, and quality and pharmacovigilance systems related to our status as a public company and the potential commercialization of NeoCart, if approved.

Many of these factors are outside of our control. Based upon our currently expected level of operating expenditures, we believe that we will be able to fund our operations into the fourth quarter of 2018. Our expectations are based on management's current assumptions, regulatory submission timelines and clinical development plans, which may prove to be wrong, and we could spend our available financial resources much faster than we currently expect. This period could be shortened if there are any unanticipated increases in spending on development programs or other unanticipated increases in spending related to circumstances outside of our control, including, without limitation, costs associated with litigation or other legal proceedings, hiring of additional consultants and personnel or procurement of additional raw materials. Our existing cash and cash equivalents will not be sufficient to obtain regulatory approval. Accordingly, we continue to require substantial additional capital. In order to fund our future capital needs, we may seek additional funding through equity or debt financings, development partnering arrangements, lines of credit or other sources.

Our fundraising efforts in the future to secure additional financing will divert our management from our day-to-day activities, which may adversely affect our ability to develop and commercialize our product candidates. In addition, we cannot guarantee that future financing will be available in sufficient amounts or on terms acceptable to us, if at all. If we are unable to raise additional capital when required or on acceptable terms, we may be required to significantly delay, reduce or discontinue the development or commercialization of one or more of our product candidates or curtail our operations, which will have an adverse effect on our business, operating results and prospects.

NeoCart and our future product candidates are subject to extensive regulation, compliance with which is costly and time consuming, may cause unanticipated delays or prevent the receipt of the approvals required to commercialize NeoCart and our future product candidates.

The clinical development, manufacturing, quality assurance, labeling, storage, record-keeping, advertising, promotion, pharmacovigilance, import, export, marketing and distribution of NeoCart and our future product candidates are subject to extensive regulation by the FDA in the United States and by comparable authorities in foreign markets. In the United States, we are not permitted to market our product candidates until we receive regulatory approval from the FDA. The process of obtaining regulatory approval is expensive, often takes many years, and can vary substantially based upon the type, complexity, and novelty of the products involved, as well as the target indications. Approval policies or regulations may change and the FDA has substantial discretion in the approval process for cell therapies, including the ability to delay, limit or deny approval of a product candidate for many reasons. Despite the time and expense invested in clinical development of product candidates, regulatory approval is never guaranteed.

The FDA or comparable foreign regulatory authorities can delay, limit or deny approval of a product candidate for many reasons, including:

- such authorities may disagree with the design or implementation of our NeoCart Phase 3 clinical trial or any of our future development partners' clinical trials;
- we or any of our future development partners may be unable to demonstrate to the satisfaction of the FDA or other regulatory authorities that a product candidate is safe and effective for any indication;
- such authorities may not accept clinical data from trials which are conducted at clinical facilities or in countries where the standard of care is potentially different from the United States;
- the results of clinical trials may not demonstrate the safety or efficacy required by such authorities for approval;
- we or any of our future development partners may be unable to demonstrate that a product candidate's clinical and other benefits outweigh its safety risks;
- such authorities may disagree with our interpretation of data from preclinical studies or clinical trials or the use of results from studies that served as precursors to our current or future product candidates;
- such authorities may find deficiencies in our manufacturing processes or facilities or those of third-party manufacturers with which we or any of our future development partners contract for clinical and commercial supplies; or
- the approval policies or regulations of such authorities may significantly change in a manner rendering our or any of our future development partners' clinical data insufficient for approval.

With respect to foreign markets, approval procedures vary among countries and, in addition to the risks described above, can involve additional product testing, administrative review periods, and agreements with pricing authorities. In addition, events raising questions about the safety of certain marketed pharmaceuticals or biologics may result in increased cautiousness by the FDA and comparable foreign regulatory authorities in reviewing new cell therapy products based on safety, efficacy or other regulatory considerations and may result in significant delays in obtaining regulatory approvals. Any delay in obtaining, or inability to obtain, applicable regulatory approvals would prevent us or any of our future development partners from commercializing our product candidates.

If NeoCart or any future product candidate that we successfully develop does not achieve broad market acceptance among physicians, patients, third-party payors and the medical community, the revenue that it generates and the success of our operations may be limited.

Even if NeoCart or our future product candidates receive regulatory approval, they may not gain market acceptance among physicians, patients, third-party payors and the medical community. Coverage and timely reimbursement of our product candidates by third-party payors, including government payors, generally is also necessary for commercial success. The degree of market acceptance of any approved product candidates will depend on a number of factors, including:

- the efficacy and safety as demonstrated in clinical trials;
- the clinical indications and label claims for which our product candidate is approved;
- acceptance by physicians, major operators of hospitals and clinics and patients of our product candidate as a safe and effective treatment;
- the number of alternative treatments on the market and the potential and perceived advantages of our product candidates over such alternative treatments:
- the safety of product candidates seen in a broader patient group, including their use outside the approved indications;
- the cost of treatment in relation to alternative treatments;
- the availability of timely adequate reimbursement and pricing by third parties and government authorities;
- relative convenience and ease of administration;
- the prevalence and severity of adverse events;
- the effectiveness of our sales and marketing efforts; and
- unfavorable publicity relating to the product candidate or cell or tissue therapies, in general.

If any product candidate is approved but does not achieve an adequate level of acceptance by physicians, hospitals, third-party payors and patients, we may not generate sufficient revenue from that product candidate and may not become or remain profitable. Ethical, social and legal concerns about cell or tissue therapies could result in additional regulations restricting or prohibiting the use of our product candidates.

Additionally, if any of our competitors' products are approved and are unable to gain market acceptance for any reason, there could be a market perception that products like NeoCart are not able to adequately meet an unmet medical need. If we are unable to demonstrate to physicians, hospitals, third-party payors and patients that our products are better alternatives, we may not be able to gain market acceptance for our products at the levels we anticipate and our business may be materially harmed as a result.

We are subject to a multitude of manufacturing risks, any of which could substantially increase our costs and limit supply of our products.

The process of manufacturing NeoCart is complex, highly regulated and subject to several risks, including:

- The process of manufacturing NeoCart, including the use of autologous cells, is susceptible to product loss due to contamination, equipment failure or improper installation or operation of equipment, or surgeon or laboratory technician error. Even minor deviations from normal manufacturing processes could result in lost NeoCart production runs, product defects and other supply disruptions. If microbial, viral or other contaminations are discovered in our products or in the manufacturing process or facilities in which our products are made, such manufacturing facilities may need to be closed for an extended period of time to investigate and remedy the contamination.
- The manufacturing facilities in which NeoCart is made could be adversely affected by equipment failures, labor shortages, natural disasters, power failures and numerous other factors. For instance, in 2012, we voluntarily suspended manufacturing operations and paused enrollment of the NeoCart Phase 3 clinical trial upon discovery of discrepancies in the testing procedures used to assess one of the raw materials utilized in the manufacture of NeoCart implants and we could be required in the future to suspend manufacturing due to circumstances out of our control
- We and our third-party contract manufacturers must comply with the current Good Manufacturing Practices (cGMP) regulations and guidelines promulgated by the FDA. We and our third-party contract manufacturers may encounter difficulties in achieving quality control and quality assurance and may experience shortages in qualified personnel. We and third-party our contract manufacturers are subject to inspections by the FDA and comparable agencies in other jurisdictions to confirm compliance with applicable regulatory requirements. Any failure to follow cGMP or other regulatory requirements or any delay, interruption or other issues that arise in the manufacture, packaging, storage or shipping of our products as a result of a failure of our facilities or operations, or the facilities or operations of third parties, to comply with regulatory requirements or pass any regulatory authority inspection could significantly impair our ability to develop and commercialize our products. These potential failures may lead to significant delays in the availability of products for our clinical studies or the termination or hold on a clinical study, or the delay or prevention of a filing or approval of marketing applications for our product candidates. Significant noncompliance could also result in the imposition of sanctions, including fines, injunctions, civil penalties, failure of regulatory authorities to grant marketing approvals for our product candidates, delays, suspension or withdrawal of approvals, license revocation, seizures or recalls of products, operating restrictions and criminal prosecutions, any of which could damage our reputation. If we are not able to maintain regulatory compliance, we may not be permitted to market our products or may be subject to product recalls, seizures, injunctions, or criminal prosecution.
- Any adverse developments affecting manufacturing operations for our products may result in shipment delays, clinical enrollment delays, inventory shortages, lot failures, product withdrawals or recalls, or other interruptions in the supply of our products. We may also have to take inventory write-offs and incur other charges and expenses for products that fail to meet specifications, undertake costly remediation efforts or seek more costly manufacturing alternatives.

In order to manufacture NeoCart, we operate our own cGMP manufacturing facility in Waltham, Massachusetts for production of NeoCart. In 2015, we completed the buildout of a facility for our cGMP manufacturing in Lexington, Massachusetts which we plan to further qualify to produce key NeoCart raw materials, including certain of the CT3 components, source collagen and collagen scaffold. While we own the manufacturing process, unforeseen issues or outside influences could impact potential supply. For example:

- Our facility in Waltham may not meet FDA cGMP standards during the pre-approval inspection necessary for BLA approval, delaying BLA approval and resulting in added cost to mitigate issues identified during inspection.
- Our Lexington, Massachusetts facility for production of key raw materials may not receive FDA approval to operate, resulting in delays while we implement improvements necessary to receive approval, leading to delays in the initiation of commercial production of NeoCart. We met with the FDA in December 2014 to obtain preliminary feedback and general acceptance of our raw material transition

strategy. In April 2016, the FDA approved our production of collagen and the use of collagen in the NeoCart Phase 3 clinical trial and in August 2016, the FDA also approved our collagen scaffold equivalence strategy. Additionally, we have entered into a supply agreement with Collagen Solutions pursuant to which we may request the manufacture of additional collagen used in our manufacture of NeoCart. Any raw materials manufactured or handled at facilities operated by Collagen Solutions or other third-party manufacturers will similarly need to be approved by the FDA for comparability, and the FDA may delay approval of the new raw material source or require additional studies to show comparability. We are not currently using any collagen produced by Collagen Solutions. However, we may need additional supplies of collagen above those we anticipate being able to produce in-house after commercialization, if ever.

- The raw material to be produced at our facilities may not be comparable to the raw materials sourced from external vendors for earlier clinical trial work, including the ongoing NeoCart Phase 3 clinical trial, according to our current projected timelines, and the FDA may delay approval of the new raw material source or require additional studies to show comparability. Such delays may impact the timing of our BLA for NeoCart and FDA approval, if granted at all.
- We may not achieve our anticipated production throughput targets, resulting in lower than anticipated capacity, limiting supply of our products, lowering revenue and increasing costs. We may not hit our production cost target for a variety of reasons including increased raw material cost, underestimate of labor requirements, underestimate of capital requirement and other facility, personnel or materials issues that we have not anticipated. Increased costs will adversely impact gross margin achieved by our products.
- We may not be able to fund on a timely basis future expansions of additional clean rooms and associated equipment and validations to support NeoCart production and to meet market demand, or the FDA may require additional data that may delay our ability to supply anticipated market needs.
- The FDA may not approve implementation of a multi-unit or improved NeoCart reactor or approval may be delayed, which could result in capacity limitation and higher unit costs.

NeoCart or any future product candidate we or any of our future development partners advance into clinical trials may cause unacceptable adverse events or have other properties that may delay or prevent its regulatory approval or limit its commercial potential.

Unacceptable adverse events caused by NeoCart or any of our future product candidates that we advance into clinical trials could cause us or regulatory authorities to interrupt, delay or halt clinical trials and could result in the denial of regulatory approval by the FDA or other regulatory authorities for any or all targeted indications and markets. This in turn could prevent us from completing development or commercializing the affected product candidate and generating revenue from its sale.

We have not yet completed clinical testing of any of our product candidates for the treatment of the indications for which we intend to seek approval, and we currently do not know the extent of adverse events, if any, that will be observed in individuals who receive any of our product candidates. If any of our product candidates cause unacceptable adverse events in clinical trials, we may not be able to obtain regulatory approval or commercialize such product candidate.

The results of preclinical studies and early clinical trials are not always predictive of future results. Any product candidate we or any of our future development partners advance into clinical trials may not have favorable results in later clinical trials, if any, or receive regulatory approval.

The development of cell therapies has inherent risk. We or any of our future development partners will be required to demonstrate through adequate and well-controlled clinical trials that our product candidates are effective, with a favorable benefit-risk profile, for use in their target indications before we can seek regulatory approvals for their commercial sale. The development of a cell therapy is a long, expensive and uncertain process, and delay or failure can occur at any stage of development, including after commencement of any of our clinical trials. In addition, success in early clinical trials does not mean that later clinical trials will be successful because product candidates in later-stage clinical trials may fail to demonstrate sufficient safety or efficacy despite having progressed through

initial clinical testing. Furthermore, our future trials will need to demonstrate sufficient safety and efficacy for approval by regulatory authorities in larger patient populations. Companies frequently suffer significant setbacks in advanced clinical trials, even after earlier clinical trials have shown promising results. In addition, only a small percentage of biologics under development result in the submission of a BLA to the FDA and even fewer are approved for commercialization.

Development of cell therapies is inherently expensive and risky and may not be understood by or accepted in the marketplace, which could adversely affect our future value.

The clinical development, commercialization and marketing of cell therapies are at an early-stage, substantially research-oriented, and financially speculative. To date, very few companies have been successful in their efforts to develop and commercialize cell therapies. In general, cell therapies may be susceptible to various risks, including undesirable and unintended side effects, unintended immune system responses, inadequate therapeutic efficacy, potentially prohibitive costs or other characteristics that may prevent or limit their approval or commercial use. Furthermore, the number of people who may use cell- or tissue-based therapies is difficult to forecast with accuracy. Our future success is dependent on the establishment of a large global market for cell therapies and our ability to capture a share of this market with NeoCart and our future product candidates.

Our development efforts with our cell therapy technology platform are susceptible to the same risks of failure inherent in the development and commercialization of product candidates based on new technologies. The novel nature of cell therapies creates significant challenges in the areas of product development and optimization, manufacturing, government regulation, third-party reimbursement and market acceptance.

Even if we successfully develop and obtain regulatory approval for NeoCart and our future product candidates, the market may not understand or accept them. NeoCart and our future product candidates represent novel treatments and are expected to compete with a number of surgical options and more conventional products and therapies manufactured and marketed by others, including major pharmaceutical and biotechnology companies. The degree of market acceptance of any of our developed and potential product candidates will depend on a number of factors, including:

- the clinical safety and effectiveness of NeoCart and our future product candidates and their perceived advantage over alternative treatment methods, if any;
- the design of the trial protocol for our NeoCart Phase 3 clinical trial and the data generated in the trial;
- adverse events involving NeoCart and our future product candidates or the products or product candidates of others;
- the performance and price of competitive products in the market; and
- the cost of manufacturing our products, the selling price of our products, and the reimbursement policies of government and private third-party payors.

If the healthcare community does not accept NeoCart or our future product candidates for any of the foregoing reasons, or for any other reason, it could affect our sales, having an adverse effect on our business, financial condition and results of operations.

We have a limited manufacturing capacity for NeoCart and our future product candidates, which could inhibit our revenues and the long-term growth prospects of our business.

We currently produce materials for clinical trials, including production of NeoCart, at our existing manufacturing facilities in Waltham, Massachusetts, which we have designed and operated to be compliant with FDA and other regulatory authorities', cGMP and the current Good Tissue Practice as and if applicable, requirements. While we believe these facilities provide us with sufficient capacity to meet our expected clinical demand and our initial commercial launch demand, it is possible that the demand for products could exceed our existing manufacturing capacity. It will become necessary or desirable for us to expand our manufacturing capabilities for our cell therapy technology platform in the future, which may require us to invest significant amounts of capital and to obtain regulatory approvals. We may not be able to fund future expansions of additional clean rooms and associated

equipment and validations to support NeoCart production, or the FDA or other regulatory authorities may require additional data that may delay our ability to supply anticipated market needs. If we are unable to meet rising demand for products on a timely basis or unable to maintain cGMP compliance standards, then it is likely that our clients and potential clients will elect to pursue alternative treatment options, which could materially and adversely affect the level of our revenues and our prospects for growth.

Our expected initial capacity to manufacture NeoCart implants at launch, if approved, is limited by both space and equipment. For example, the current tissue engineering processor (TEP) in our Waltham facility is resource dependent due to its single-unit capacity. We are developing plans to innovate and automate our manufacturing equipment and processes with a goal of providing adequate and timely capacity to meet expected demand after the initial launch. The FDA may not, however, approve of the equipment modifications and automation plans or approval may be delayed which could result in capacity limitation or high unit costs depending upon the length of the delay.

Components of cell therapies approved for commercial sale or used in late-stage clinical trials must be manufactured in accordance with cGMP. In addition, the manufacturing process for cell therapies may be required to be modified from time to time in response to FDA or other regulatory authorities' requests. Manufacture of cell- or tissue-based therapies is complex and subjects companies to significant regulatory burdens that may change over time. We may encounter difficulties in the production of our product candidates due to our limited manufacturing experience or due to the fact that we will only have one manufacturing suite in operation through the initial phase of commercialization, if any.

Insurance coverage and reimbursement may be limited or unavailable in certain market segments for our product candidates, which could make it difficult for us to sell our product candidates profitably.

Market acceptance and sales of NeoCart and our future product candidates will depend significantly on the availability of adequate timely insurance coverage and reimbursement from third-party payors for any of our product candidates and may be affected by existing and future health care reform measures. Government authorities and third-party payors, such as private health insurers and health maintenance organizations, decide which medical treatments they will pay for and establish reimbursement levels. Reimbursement by a third-party payor may depend upon a number of factors including the third-party payor's determination that use of a product candidate is:

- a covered benefit under its health plan;
- safe, effective and medically necessary;
- appropriate for the specific patient;
- cost effective; and
- neither experimental nor investigational.

Obtaining coverage and reimbursement approval for a product candidate from a government or other third-party payor is a time-consuming and costly process that could require us to provide supporting scientific, clinical and cost effectiveness data for the use of our product candidates to the payor. We may not be able to provide data sufficient to gain acceptance with respect to coverage and reimbursement. We cannot be sure that timely coverage or adequate reimbursement will be available for any of our product candidates. Also, we cannot be sure that the reimbursement process and reimbursement amounts will not reduce the demand for, or the price of, NeoCart or our future product candidates. If reimbursement is not available or is available only to limited levels, we may not be able to commercialize certain of our product candidates profitably, or at all, even if approved. In the United States and certain foreign jurisdictions, there have been a number of legislative and regulatory changes to health care systems that could affect our ability to sell our product candidates profitably. This has resulted in lower rates of reimbursement. There have been numerous other federal and state initiatives designed to reduce payment for products.

As a result of legislative proposals and the trend toward managed health care in the United States, third-party payors are increasingly attempting to contain healthcare costs by limiting both coverage and the level of reimbursement of new cell or tissue therapies. They may also refuse to provide coverage of approved product candidates for medical

indications other than those for which the FDA has granted market approvals. As a result, significant uncertainty exists as to whether and how much third-party payors will reimburse patients for their use of newly approved cell or tissue therapies, which in turn will put pressure on the pricing of such products. We expect to experience pricing pressures in connection with the sale of our product candidates due to the trend toward managed health care, the increasing influence of health maintenance organizations, and additional legislative proposals as well as country, regional, or local healthcare budget limitations.

In addition, reimbursement agencies in foreign jurisdictions may be more conservative than those in the United States. Accordingly, in markets outside the United States, the reimbursement for our products may be more limited than in the United States and may be insufficient to generate commercially reasonable revenues and profits.

Failure to obtain or maintain adequate reimbursement for any products for which we receive marketing approval will adversely impact our ability to achieve commercial success.

We may pursue additional indications and conduct additional clinical trials for NeoCart or other products we may develop in the future. If we encounter difficulties enrolling patients in our clinical trials, our clinical development activities could be delayed or otherwise adversely affected.

We are required to identify and enroll a sufficient number of patients that meet inclusion criteria under investigation for our clinical trials. There is a limited patient population from which to draw participants in clinical trials. We may not be able to identify and enroll a sufficient number of patients, or those with required or desired characteristics and criteria, in a timely manner. In addition, there are a limited number of specialized orthopedic surgeons that perform cartilage repair implantation procedures and among physicians who perform such procedures, some may not choose to perform these procedures under conditions that fall within our protocols, which would have an adverse effect on our development of product candidates. For example, in November 2015 we changed our guidance for the completion of patient enrollment in the NeoCart Phase 3 clinical trial from June 2016 to June 2017 based on enrollment trends in November 2015 not meeting our expectations. We completed enrollment in the NeoCart Phase 3 clinical trial in June 2017.

Our ability to enroll patients in any future clinical trials is affected by a number of factors including:

- the size and nature of the patient population;
- the design of and adherence to the trial protocol for our clinical trials;
- the eligibility and exclusion criteria for the trial in question;
- the availability of competing therapies and competing clinical trials, and physician and patient perception of our product candidates and our other product candidates being studied in relation to these other potential options;
- the efforts to facilitate timely enrollment in clinical trials;
- the ability to obtain and maintain patient consent;
- the number and location of clinical sites in our clinical trials;
- the proximity and availability of clinical trial sites for prospective patients;
- the availability of time and resources at the institutions where clinical trials are and will be conducted;
- the availability of raw materials and the possibility of raw materials expiring prior to their use;
- the availability of adequate financing to fund ongoing clinical trial expenses;
- the presence of concomitant joint disease in patients under investigation; and
- the study endpoints such as pain that rely on subjective patient reported outcomes.

If we have difficulty enrolling a sufficient number of patients to conduct our clinical trials as planned, we may need to delay or terminate ongoing or planned clinical trials, either of which would have an adverse effect on our business.

A number of cell and tissue therapy companies have suffered significant setbacks or difficulty enrolling patients in later stage clinical trials even after achieving promising results in earlier stages of development. Success in preclinical testing and early clinical trials does not ensure that later clinical trials will be successful, and initial results from a clinical trial do not necessarily predict final results. Even if early stage clinical trials are successful, we may need to conduct additional clinical trials for product candidates in additional patient populations or under different treatment conditions before we are able to seek approvals from the FDA and regulatory authorities outside the United States to market and sell these product candidates. Our failure to demonstrate the required characteristics to support marketing approval for NeoCart and our product candidates in our current and future clinical trials would substantially harm our business and prospects.

If our competitors develop treatments for the target indications of NeoCart or our future product candidates that are approved more quickly, marketed more successfully or demonstrated to be safer or more effective than our product candidates, our commercial opportunity will be reduced or eliminated.

The cell and tissue therapy sector is intensely competitive and subject to rapid and significant technological change. We face competition from major multinational companies, established and early-stage biotechnology companies, and universities and other research institutions. Many of our competitors have greater financial and other resources, such as larger research and development staff and more experienced marketing and manufacturing organizations. Large pharmaceutical companies, in particular, have extensive experience in clinical testing, obtaining regulatory approvals, recruiting patients and manufacturing products. These companies also have significantly greater research, sales and marketing capabilities and collaborative arrangements in our target markets with leading companies and research institutions. Established companies may also invest heavily to accelerate discovery and development of novel therapeutics or to in-license novel therapeutics that could make the product candidates that we develop obsolete. As a result of all of these factors, our competitors may succeed in obtaining patent protection or FDA approval or discovering, developing and commercializing treatments in the indications that we are targeting before we do. Smaller or early-stage companies may also prove to be significant competitors, particularly through collaborative arrangements with large, established companies.

There are several clinical-stage development programs in various stages of development that seek to regenerate soft tissue and repair cartilage. Our competitors may succeed in developing, acquiring or licensing on an exclusive basis, technologies and products that are more effective, including a one-step alternative to NeoCart, or less costly than NeoCart or any future product candidates that we may develop, which could render our products obsolete and noncompetitive.

We believe that our ability to successfully compete will depend on, among other things:

- the results of our and our collaborative partners' preclinical studies and clinical trials;
- the relative prices and perceived value of competitive products as compared to NeoCart;
- our ability to recruit and enroll patients for our clinical trials;
- the relative efficacy, safety, ease of use, reliability and durability of our product candidates;
- the speed at which we and our competitors develop our respective product candidates;
- our ability to design and successfully execute appropriate clinical trials;
- our ability to commercialize and market any of our product candidates that receive regulatory approval;
- our ability to manufacture raw materials and NeoCart implants for use in any future clinical trials or commercial supply, if approved;
- our ability to manufacture and sell commercial quantities of any approved products to the market;
- our ability to protect and develop intellectual property rights related to our products;
- the timing and scope of regulatory approvals, if any;
- our ability to maintain a good relationship with regulatory authorities;
- market perception and acceptance of cell or tissue therapies;

- acceptance of our product candidates by physicians, patients and institutions;
- the cost to manufacture and price of our products; and
- adequate levels of reimbursement under private and governmental health insurance plans, including Medicare.

If our competitors market products that are more effective, safer or less expensive than our future products or that reach the market sooner than our future products, we may not achieve commercial success. In addition, poor market reception to MACI, another product offered to treat knee cartilage defects could negatively impact a future launch of NeoCart following FDA approval, if at all. Any inability to compete effectively will adversely impact our business and financial prospects.

Our current and potential future commercialization, license or collaboration agreements for NeoCart or any other product candidate may place some or all aspects of the development and commercialization of NeoCart or other product candidates in countries other than the United States outside our control, and may require us to relinquish important rights or may otherwise be on terms unfavorable to us.

We have entered into and may in the future enter into additional license or collaboration agreements with third parties for the development or commercialization of NeoCart or future product candidates. In December 2017, we entered into a License and Commercialization Agreement (the MEDINET Agreement) with MEDINET with regards to the commercialization of NeoCart in Japan. Our likely collaborators for any commercialization, distribution, marketing, licensing or other collaboration arrangements in jurisdictions outside the United States include pharmaceutical and biotechnology companies such as MEDINET. Because such collaborators are independent third parties, they may be subject to different risks than we are and may have significant discretion in, and different criteria for, determining the efforts and resources they will apply related to their agreements with us. We may have limited control over the amount and timing of resources that our collaborators dedicate to the development or commercialization of our product candidates. Our ability to generate revenue from these arrangements will depend in part on our collaborators' abilities to successfully perform the functions assigned to them in these arrangements.

Collaborations involving our product candidates are subject to numerous risks, which may include the following:

- Collaborators have significant discretion in determining the efforts and resources that they will apply to any such collaborations. For instance, the MEDINET Agreement, provides that they are responsible for conducting the Japanese Phase 3 clinical trial of NeoCart, and for regulatory and commercialization activities in Japan.
- Collaborators may not pursue development and commercialization of our product candidates or may elect not to continue or renew development or commercialization programs based on clinical study results, changes in their strategic focus, availability of funding or other external factors, such as a business combination that diverts resources or creates competing priorities.
- Collaborators may assume responsibility for conduct of clinical trials for product candidates in certain geographies and may fail to conduct such trials, may conduct them improperly, or may generate data inconsistent with the data from our clinical trials.
- Collaborators may assume responsibility for seeking or maintaining regulatory approvals, pricing, government reimbursement approval and public and private formulary placements. Failure to effectively obtain such approvals and clearances will substantially impact the commercial potential for the product candidate. For example, following completion of the Phase 3 clinical trial of NeoCart in Japan, MEDINET will be responsible for Japanese regulatory activities, including submitting the application for Japanese Marketing Authorization to the PMDA to obtain initial marketing approval.
- Collaborators may delay clinical studies, provide insufficient funding for a clinical study program, stop a clinical study, abandon a product candidate, repeat or conduct new clinical studies or require a new formulation of a product candidate for clinical testing.

- Collaborators may be required to conduct duplicate analytical testing of a product candidate or approved product upon importation to a specific jurisdiction. If, for example, MEDINET conducts limited release testing of NeoCart for sale in Japan, data generated could be inconsistent with the testing conducted by us or other third parties upon initial release, which would require investigation and resolution and could impact our ability to continue distribution of released material.
- Collaborators could acquire or independently develop, or develop with third parties, products that compete directly or indirectly with our
 products or product candidates.
- A collaborator with marketing and distribution rights to one or more products may not commit sufficient resources to their marketing and distribution. For example, MEDINET is responsible for all sales, marketing and related activities for NeoCart in Japan and if it fails to adequately resource these functions, the product is unlikely to reach expected revenue targets for Japan.
- The actions of a collaborator may create liability for us as the global manufacturer of a product candidate, either directly or through indemnification obligations defined in license, collaboration or other agreements.
- Collaborators may not properly maintain or defend our intellectual property rights or may use our intellectual property or proprietary
 information in a way that gives rise to actual or threatened litigation that could jeopardize or invalidate our intellectual property or proprietary
 information or expose us to potential liability.
- Collaborators may publish or otherwise publicly present or disclose information regarding our product candidates, including laboratory data or the results of preclinical or clinical research.
- Disputes may arise between us and a collaborator that causes the delay or termination of the research, development or commercialization of our product candidates or that results in costly litigation or arbitration that diverts management attention and resources.
- Collaborations may be terminated and, if terminated, may result in a need for additional capital to pursue further development or commercialization of the applicable product candidates.
- Collaborators may own or co-own intellectual property covering our products that results from our collaborating with them, and in such cases, we would not have the exclusive right to commercialize such intellectual property.

If we are not successful in discovering, developing, acquiring and commercializing additional product candidates, our ability to expand our business will be limited.

A substantial amount of our effort is focused on the continued clinical testing and potential approval of NeoCart and our future product candidates and expanding our product candidates to serve other indications of high unmet medical needs. Research programs to identify other indications require substantial technical, financial and human resources, whether or not any product candidates for other indications are ultimately identified. Our research programs may initially show promise in identifying potential product candidates, yet fail to yield product candidates for clinical development for many reasons, including the following:

- the research methodology used may not be successful in identifying potential product candidates;
- competitors may develop alternatives that render our product candidates obsolete or less attractive;
- product candidates we develop may nevertheless be covered by third parties' patents or other exclusive rights;
- a product candidate may on further study be shown to have harmful side effects or other characteristics that indicate it is unlikely to be effective or otherwise does not meet applicable regulatory criteria;
- a product candidate may not be capable of being produced in commercial quantities at an acceptable cost, or at all; and
- a product candidate may not be accepted as safe and effective by patients, the medical community or third-party payors, if applicable.

If we do not successfully develop and commercialize product candidates for other indications, our business and future prospects may be limited and our business will be more vulnerable to problems that we encounter in developing and commercializing our current product candidates.

We may fail to comply with any of our obligations under existing agreements pursuant to which we license rights or technology, which could result in the loss of rights or technology that are material to our business.

We are a party to technology licenses that are important to our business and we may enter into additional licenses in the future. We currently hold material licenses from Purpose Co., Ltd., Angiotech Pharmaceuticals (US), Inc., Angiodevice International GmbH, the Board of Trustees of The Leland Stanford Junior University, Koken Co., Ltd., Intrexon and Advanced BioMatrix, Inc. The rights licensed under these agreements, including rights relating to our scaffolds, tissue processor, bioadhesives and growth factors, are material to our cell therapy technology platform and the continued development of NeoCart and our future product candidates. These licenses impose various commercial, contingent payment, royalty, insurance, indemnification and other obligations on us. If we fail to comply with these obligations, the licensor may have the right to terminate the license, in which event we would lose valuable rights under our license agreements and our ability to develop or commercialize product candidates. Any termination or reversion of our rights to under the foregoing agreements may have a material adverse effect on our business, prospects and results of operations. Our Exclusive Channel Collaboration Agreement (the ECC) with Intrexon Corporation (Intrexon) provides that Intrexon may terminate such agreement if we do not perform certain specified requirements, including developing therapies considered demonstrably superior to existing therapies and those under development by us.

We may experience delays in commencing or conducting our clinical trials or in receiving data from third parties or in the completion of clinical testing, which could result in increased costs to us and delay our ability to generate product candidate revenue.

Before we can initiate clinical trials in the United States for our product candidates, we need to submit the results of preclinical testing to the FDA as part of an IND, along with other information including information about product candidate chemistry, manufacturing and controls and our proposed clinical trial protocol. We may rely in part on preclinical, clinical and quality data generated by contract research organization and other third parties for regulatory submissions for our product candidates. If these third parties do not make timely regulatory submissions for our product candidates, it will delay our plans for our clinical trials. If those third parties do not make this data available to us, we will likely have to develop all necessary preclinical and clinical data on our own, which will lead to significant delays and increase development costs of the product candidate. In addition, the FDA may require us to conduct additional preclinical testing for any product candidate before it allows us to initiate clinical testing under any IND, which may lead to additional delays and increase the costs of our preclinical development. Despite the presence of an active IND for a product candidate, clinical trials can be delayed for a variety of reasons including delays in:

- identifying, recruiting and training suitable clinical investigators;
- reaching agreement on acceptable terms with prospective contract research organizations and trial sites, the terms of which can be subject to
 extensive negotiation, may be subject to modification from time to time, and may vary significantly among different contract research
 organizations and trial sites;
- manufacturing and obtaining sufficient quantities of a product candidate for use in clinical trials, including as a result of transferring the manufacturing of a product candidate to another site or manufacturer or the procurement of critical raw materials required for manufacturing a product candidate;
- obtaining and maintaining institutional review board or ethics committee approval to conduct a clinical trial at an existing or prospective site;
- identifying, recruiting and enrolling subjects to participate in a clinical trial; and
- retaining or replacing participants who have initiated a clinical trial but may withdraw due to adverse events from the therapy, insufficient efficacy, fatigue with the clinical trial process, or personal issues.

The FDA may also put a clinical trial on clinical hold at any time during product candidate development. In addition, we may voluntarily pause a clinical trial for a variety of reasons. For instance, in 2012 we voluntarily suspended manufacturing operations and paused enrollment of the NeoCart Phase 3 clinical trial upon discovery of discrepancies in the testing procedures used to assess one of the raw materials utilized in the manufacture of NeoCart implants and we could be required in the future to suspend manufacturing due to circumstances out of our control.

Once a clinical trial has begun, it may also be delayed as a result of ambiguous or negative interim results. Further, a clinical trial may be suspended or terminated by us, an institutional review board, an ethics committee or a data safety monitoring committee overseeing the clinical trial, any of our clinical trial sites with respect to that site or the FDA or other regulatory authorities due to a number of factors, including:

- failure to conduct the clinical trial in accordance with regulatory requirements or our clinical protocols;
- inspection of the clinical trial operations or clinical trial site by the FDA or other regulatory authorities;
- unforeseen safety issues, known safety issues that occur at a greater frequency or severity than we anticipate, or any determination that the clinical trial presents unacceptable health risks; or
- lack of adequate funding to continue the clinical trial.

Any delays in the commencement of our clinical trials will delay our ability to pursue regulatory approval for our product candidates. Changes in U.S. and foreign regulatory requirements and guidance also may occur and we may need to amend clinical trial protocols to reflect these changes. Amendments may require us to resubmit our clinical trial protocols to institutional review boards for re-examination, which may affect the costs, timing and likelihood of a successful completion of a clinical trial. If we or any of our future development partners experience delays in the completion of, or if we or any of our future development partners must terminate, any clinical trial of any product candidate our ability to obtain regulatory approval for that product candidate will be delayed and the commercial prospects, if any, for the product candidate may suffer as a result. In addition, many of these factors may also ultimately lead to the denial of regulatory approval of a product candidate.

Regulatory authorities, including the FDA, PMDA and the European Medicines Agency, may disagree with our interpretations of data from pre-clinical studies and clinical trials. Regulatory authorities also may approve a product for narrower indications than requested or may grant approval subject to the performance of post-marketing studies for a product. There can be no guarantee that such post-approval studies, if required, will corroborate the results of earlier trials. Furthermore, the market use of such products may show different safety and efficacy profiles to those demonstrated in the trials on which marketing approval was based. Such circumstances could lead to the withdrawal or suspension of marketing approval for the product, which could have a material adverse effect on our business, financial condition, operating results or cash flows. In addition, regulatory authorities may not approve or agree with the labeling claims that are necessary or desirable for the successful commercialization of our products.

We may face product liability claims and, if successful claims are brought against us, we may incur substantial liability and costs. If the use of our product candidates harms patients, or is perceived to harm patients even when such harm is unrelated to our product candidates, our regulatory approvals could be revoked or otherwise negatively impacted and we could be subject to costly and damaging product liability claims.

The use of NeoCart and our future product candidates in clinical trials and the sale of any products for which we obtain marketing approval exposes us to the risk of product liability claims. Product liability claims might be brought against us by participants in clinical trials, consumers, healthcare providers, pharmaceutical companies or others selling or otherwise coming into contact with our product candidates and any products for which we obtain marketing approval. There is a risk that our product candidates may induce adverse events, and that such adverse events may not be detected for a long period of time. If we cannot successfully defend against product liability claims, we could incur substantial liability and costs. In addition, regardless of merit or eventual outcome, product liability claims may result in:

- · impairment of our business reputation;
- withdrawal of clinical trial participants;

- termination of clinical trial sites or entire trial programs;
- increased costs due to related litigation;
- distraction of management's attention from our primary business;
- substantial monetary awards to patients or other claimants;
- the inability to commercialize our product candidates; and
- decreased demand for our product candidates, if approved for commercial sale.

We carry product liability insurance that we believe is sufficient in light of our current clinical programs; however, we may not be able to maintain insurance coverage at a reasonable cost or in sufficient amounts to protect us against losses due to liability. If and when we obtain marketing approval for product candidates, we intend to expand our insurance coverage to include the sale of commercial products; however, we may be unable to obtain product liability insurance on commercially reasonable terms or in adequate amounts. On occasion, large judgments have been awarded in class action lawsuits based on cell or tissue therapies or medical treatments that had unanticipated adverse effects. In addition, under some of our agreements with clinical trial sites, we are required to indemnify the sites and their personnel against product liability and other claims. A successful product liability claim or series of claims brought against us or any third parties whom we are required to indemnify could cause our stock price to decline and, if judgments exceed our insurance coverage, could adversely affect our results of operations and business.

During the course of treatment, patients may suffer adverse events for reasons that may be related to our product candidates. Such events could subject us to costly litigation, require us to pay substantial amounts of money to injured patients, delay, negatively impact or end our opportunity to receive or maintain regulatory approval to market our products, or require us to suspend or abandon our commercialization efforts. Even in a circumstance in which we do not believe that an adverse event is related to our products, the investigation into the circumstance may be time-consuming or inconclusive. These investigations may interrupt our development and commercialization efforts, delay our regulatory approval process, or impact and limit the type of regulatory approvals our product candidates receive or maintain. As a result of these factors, a product liability claim, even if successfully defended, could have a material adverse effect on our business, financial condition or results of operations.

We do not carry insurance for all categories of risk that our business may encounter and we may not be able to receive or maintain insurance with adequate levels of coverage. Any significant uninsured liability may require us to pay substantial amounts, which would adversely affect our financial position and results of operations.

If we are unable to establish sales and marketing capabilities or fail to enter into agreements with third parties to market and sell any product candidates we may successfully develop, we may not be able to effectively market and sell any such product candidates.

We have no experience selling and marketing any products. We do not currently have any infrastructure for the sale, marketing and distribution of any of our product candidates once approved, if at all, and we must build this infrastructure in order to commercialize any product candidates for which we may obtain approval in the United States or make arrangements with third parties to perform these functions for us outside of the United States. To successfully commercialize any products that may result from our development programs, we will need to develop these capabilities, either on our own or with others. The establishment and development of a sales force, either by us or jointly with a development partner, or the establishment of a contract sales force to market any product candidates we may develop will be expensive and time consuming and could delay any commercial launch. If we or any of our future development partners are unable to establish sales and marketing capabilities or any other nontechnical capabilities necessary to commercialize any product candidates we may successfully develop, we will need to contract with third parties to market and sell such product candidates. We may not be able to establish arrangements with third parties on acceptable terms, if at all.

The technologies on which our channel partnering agreement with Intrexon is based are currently in the preclinical stage of development. The intellectual property of Intrexon underlying the ECC may be subject to infringement or other challenges, similar to those we face, as set forth elsewhere in these risk factors.

Our ECC with Intrexon that provides for the worldwide exclusive use of Intrexon's proprietary synthetic biology technology platform for the development and commercialization of allogeneic genetically modified chondrocyte cell therapeutics for the treatment or repair of damaged articular hyaline cartilage in humans. Such technologies have a limited history of use in the design and development of human therapeutic product candidates and may therefore involve unanticipated risks or delays. We cannot assure that any product candidates developed from this collaboration will result in nonclinical results sufficient to warrant the advancement of such product candidates into human clinical trials.

To the extent the intellectual property protection of any of the assets owned or licensed, or needed to be owned or licensed by Intrexon utilized under our ECC with Intrexon are successfully challenged or encounter problems, including, without limitation, restrictions on freedom to operate, with the United States Patent and Trademark Office or other comparable agencies throughout the world, the future development or commercialization, if any, of these potential products could be delayed or prevented. Any challenge to the intellectual property protection of intellectual property owned or licensed by Intrexon of a potential development asset arising from our ECC with Intrexon could harm our business have an adverse effect on our financial condition and results of operations.

We may incur additional expenses in connection with our exclusive channel collaboration arrangement with Intrexon.

Pursuant to our ECC with Intrexon, we are responsible for future research and development expenses of product candidates developed under each such collaboration, the effect of which may increase the level of our overall research and development expenses going forward. We have incurred \$0 and \$3.0 million for the years ended December 31, 2017 and 2016, respectively, in connection with research and development activities conducted under our collaboration with Intrexon. In addition, because development activities are determined pursuant to a joint steering committee comprised of representatives of Intrexon and us, future development costs associated this program may be difficult to anticipate and may exceed our expectations. Our actual cash requirements may vary materially from our current expectations for a number of other factors that may include, but are not limited to, unanticipated technical challenges, changes in the focus and direction of our development activities or adjustments necessitated by changes in the competitive landscape in which we operate. If we are unable to continue to financially support such collaborations due to our own working capital constraints, we may be forced to delay our activities.

Significant developments arising from the current political climate in the United States and U.K. could have a material adverse effect on us.

The current presidential administration has expressed antipathy towards existing trade agreements such as the North American Free Trade Agreement, greater restrictions on free trade generally and significant increases on tariffs on goods imported into the United States, particularly from China and Mexico. Changes in United States social, political, regulatory and economic conditions or in laws and policies governing foreign trade, manufacturing, development and investment, and any negative sentiments towards the United States as a result of such changes, could adversely affect our business.

Additionally, on June 23, 2016, the United Kingdom held a referendum and voted in favor of leaving the European Union. On February 1, 2017, the United Kingdom parliament voted to allow the United Kingdom to exit the European Union by passing a bill that gives the prime minister of the United Kingdom the authority to invoke Article 50 of the Lisbon Treaty. This referendum has created political and economic uncertainty, particularly in the United Kingdom and the European Union, and this uncertainty may last for years. There are many ways in which our business could be affected, only some of which we can identify.

The referendum, and the likely withdrawal of the United Kingdom from the European Union, it triggers, has caused and, along with events that could occur in the future as a consequence of the United Kingdom's withdrawal, including the possible breakup of the United Kingdom, may continue to cause significant volatility in global financial markets, including in global currency and debt markets. This volatility could cause a slowdown in economic activity in the United Kingdom, Europe or globally, which could adversely affect our operating results and growth prospects. In addition, our business could be negatively affected by new trade agreements between the United Kingdom and other countries, including the United States, and by the possible imposition of trade or other regulatory barriers in the United Kingdom, especially if the United Kingdom withdraws from the European Union. These possible negative impacts, and others resulting from the United Kingdom's actual or threatened withdrawal from the European Union, may adversely affect our operating results and growth prospects as well as the manner in which we conduct our business operations in Europe.

Changes in government funding for the FDA and other government agencies could hinder their ability to hire and retain key leadership and other personnel, properly administer drug innovation, or prevent new products and services from being developed or commercialized by our life science tenants, which could negatively impact our business.

The ability of the FDA to review and approve new products can be affected by a variety of factors, including budget and funding levels, ability to hire and retain key personnel, and statutory, regulatory, and policy changes. Average review times at the agency have fluctuated in recent years as a result. In addition, government funding of other government agencies that fund research and development activities is subject to the political process, which is inherently fluid and unpredictable.

In December 2016, the 21st Century Cures Act was signed into law. This new legislation is designed to advance medical innovation and empower the FDA with the authority to directly hire positions related to drug and device development and review. In the past, the FDA was often unable to offer key leadership candidates (including scientists) competitive compensation packages as compared to those offered by private industry. The 21st Century Cures Act is designed to streamline the agency's hiring process and enable the FDA to compete for leadership talent by expanding the narrow ranges that are provided in the existing compensation structures.

In the first week of the new presidential administration, it issued executive orders to freeze government hiring of new employees with the exception of military, national security and public safety personnel. This hiring freeze could impede current or future operations at the FDA and other agencies. It is unknown at this time what the impact of the hiring freeze will have on the FDA and on programs such as the 21st Century Cures Act. Furthermore, future government proposals to reduce or eliminate budgetary deficits may include reduced allocations to the FDA and other related government agencies. These budgetary pressures may result in a reduced ability by the FDA to perform their respective roles; including the related impact to academic institutions and research laboratories whose funding is fully or partially dependent on both the level and timing of funding from government sources.

Disruptions at the FDA and other agencies may also slow the time necessary for new drugs, biologics and devices to be reviewed and/or approved by necessary government agencies and the healthcare and drug industries' ability to deliver new products to the market in a timely manner, which would adversely affect our tenants' operating results and business. Interruptions to the function of the FDA and other government agencies could adversely affect the demand for office/laboratory space and significantly impact our operating results and our business. For example, over the last several years, the U.S. government has shut down several times and certain regulatory agencies, such as the FDA, have had furlough critical FDA employees. If a prolonged government shutdown occurs, it could delay the acceptance, review and any approval of the NeoCart BLA.

Legislative or regulatory healthcare reforms in the United States and abroad may make it more difficult and costly for us to obtain regulatory approval of our product candidates and to produce, market and distribute our products after approval is obtained.

From time to time, legislation is drafted and introduced in Congress that could significantly change the statutory provisions governing the regulatory approval, manufacture and marketing of regulated products or the reimbursement thereof. In addition, FDA regulations and guidance are often revised or reinterpreted by the FDA in ways that may significantly affect our business and our products. Any new regulations or revisions or reinterpretations of existing regulations may impose additional costs or lengthen review times of NeoCart or any future product candidates. Recent presidential and congressional elections in the U.S. could result in significant changes in, and uncertainty with respect to, legislation, regulation and government policy that could significantly impact our business and the health care industry. We cannot determine what effect changes in regulations, statutes, legal interpretation or policies, when and if promulgated, enacted or adopted may have on our business in the future. Such changes could, among other things, require:

- changes to manufacturing methods;
- additional studies, including clinical studies;
- recall, replacement, or discontinuance of one or more of our products;
- the payment of additional taxes; or
- additional record keeping.

Each of these requirements would likely entail substantial time and cost and could adversely harm our business and our financial results. In addition, delays in receipt of or failure to receive regulatory approvals for any future products would harm our business, financial condition and results of operations. We intend to seek approval to market our product candidates in both the United States and in foreign jurisdictions. If we obtain approval in one or more foreign jurisdictions, we will be subject to rules and regulations in those jurisdictions relating to such product candidate. If reimbursement of our future products is unavailable or limited in scope or amount, or if pricing is set at unsatisfactory levels, we may be unable to achieve or sustain profitability.

We currently rely on third parties in order to perform certain aspects of our business, including to support certain aspects of our clinical trials and to supply certain raw materials and the NeoCart tissue engineering processor. If these third parties do not successfully carry out their contractual duties or meet expected deadlines, we may not be able to obtain regulatory approval for or commercialize our product candidates and our business could be substantially harmed.

We have relied upon and plan to continue to rely upon third parties to monitor and manage data for our ongoing clinical programs. For example, we rely on these parties for the collection and reporting of our primary and secondary endpoint data, execution of our clinical trials, and control only certain aspects of their activities. Nevertheless, we are responsible for ensuring that each of our studies is conducted in accordance with the applicable protocol and legal, regulatory and scientific standards, and our reliance on third parties does not relieve us of our regulatory responsibilities. We also rely on third parties to assist in conducting our nonclinical studies in accordance with good laboratory practices. We and our third-party service providers are required to comply with good clinical practices, which are regulations and guidelines enforced by the FDA, as well as comparable foreign regulations and guidelines, for all of our product candidates in clinical development. Regulatory authorities enforce these good clinical practices through periodic inspections of trial sponsors, principal investigators and trial sites. If we or any of our third-party service providers or clinical trial sites fail to comply with applicable good clinical practices, the clinical data generated in our clinical trials may be deemed unreliable and the FDA or comparable foreign regulatory authorities may require us to perform additional clinical trials before approving our marketing applications. We cannot assure you that upon inspection by a given regulatory authority, such regulatory authority will determine that any of our clinical trials comply with good clinical practices requirements. In addition, our clinical trials must be conducted with product produced under applicable good manufacturing practices requirements. Failure to comply with these regulations may require us to repeat nonclinical and clinical trials, which would delay the regulatory approval process.

Our third-party service providers are not our employees, and except for remedies available to us under our agreements with such third parties, we cannot control whether or not they devote sufficient time and resources to our on-going clinical and nonclinical programs. If third-party service providers do not successfully carry out their contractual duties or obligations or meet expected deadlines or if the quality or accuracy of the clinical data they obtain is compromised due to the failure to adhere to our clinical protocols, regulatory requirements or for other reasons, our clinical trials may be extended, delayed or terminated and we may not be able to obtain regulatory approval for or successfully commercialize our product candidates. As a result, our results of operations and the commercial prospects for our product candidates would be harmed, our costs could increase and our ability to generate revenues could be delayed.

Because we have relied on third parties, our internal capacity to perform these functions is limited. Outsourcing these functions involves risk that third parties may not perform to our standards, may not produce results in a timely manner or may fail to perform at all. In addition, the use of third-party service providers requires us to disclose our proprietary information to these parties, which could increase the risk that this information will be misappropriated. We currently have a small number of employees, which limits the internal resources we have available to identify and monitor our third-party service providers. To the extent we are unable to identify and successfully manage the performance of third-party service providers in the future, our business may be adversely affected. Although we carefully manage our relationships with our third-party service providers, there can be no assurance that we will not encounter similar challenges or delays in the future or that these delays or challenges will not have a material adverse impact on our business, financial condition and prospects.

We are also dependent on third-party suppliers, most of which are sole source suppliers of certain raw materials used in the manufacture of NeoCart, and of the components used to manufacture our TEP. If these third-party suppliers do not supply sufficient quantities to us on a timely basis and in accordance with applicable specifications and other regulatory requirements, there could be a significant interruption of our ability to supply, which would adversely affect clinical development or commercial production of the product candidate. Furthermore, if any of these third parties cannot successfully supply TEPs that we require for our production that conforms to our specifications and with regulatory requirements, we will not be able to meet demand, for our product candidates.

We do not expect to have the resources or capacity to commercially manufacture TEPs required to manufacture our proposed product candidates if approved, and will likely continue to be dependent on third-party suppliers. Our dependence on third parties to manufacture and supply us with these TEPs may adversely affect our ability to develop and commercialize our product candidates on a timely basis.

We have also entered into a supply agreement with Collagen Solutions pursuant to which we may oversee the manufacture of additional collagen used in our manufacture of NeoCart. We currently do not anticipate using any collagen produced by Collagen Solutions during our Phase 3 clinical trial or to support our commercialization activities in the U.S. However, we may need additional supplies of collagen above those we anticipate being able to produce in-house upon commercialization, if ever.

We may not be successful in establishing and maintaining development or other strategic partnerships, which could adversely affect our ability to develop and commercialize product candidates.

As part of our strategy, we intend to enter into development or other strategic partnerships in the future, including collaborations with major biotechnology or pharmaceutical companies. We face significant competition in seeking appropriate partners and the negotiation process is time consuming and complex. Moreover, we may not be successful in our efforts to establish a development or commercialization partnership or other alternative arrangements for any of our other existing or future product candidates and programs because our research and development pipeline may be insufficient, our product candidates and programs may be deemed to be at too early a stage of development for collaborative effort or third parties may not view our product candidates and programs as having the requisite potential to demonstrate safety and efficacy. Even if we are successful in our efforts to establish development partnerships, the terms that we agree upon may not be favorable to us and we may not be able to maintain such development partnerships if, for example, development or approval of a product candidate is delayed or sales of an approved product candidate are disappointing. Any delay in entering into development partnership agreements related to our product candidates could delay the development and commercialization of our product candidates and reduce their competitiveness if they reach the market.

Moreover, if we fail to establish and maintain development or other strategic partnerships related to our product candidates:

- the development of certain of our current or future product candidates may be terminated or delayed;
- our cash expenditures related to development of certain of our current or future product candidates would increase significantly and we may need to seek additional financing;
- we may be required to hire additional employees or otherwise develop expertise, such as sales and marketing expertise, for which we have not budgeted; and
- we will bear all of the risk related to the development of any such product candidates.

We will need to expand our operations and increase the size of our company and we may experience difficulties in managing any such growth.

As we continue to advance NeoCart towards potential commercialization, increase the number of ongoing product development programs and advance our future product candidates through preclinical studies and clinical trials, we will need to expand our development, regulatory, manufacturing, marketing and sales capabilities and, in some cases, collaborate and contract with third parties to provide these capabilities for us. Our management, personnel and information and quality systems currently in place may not be adequate to support this future growth. Our need to effectively manage our operations, growth and various projects requires that we:

- successfully attract and recruit new employees or consultants with the requisite expertise and experience;
- manage our preclinical and clinical programs effectively;
- develop a marketing and sales infrastructure if we receive regulatory approval for any product candidate;
- continue to improve our operational, financial and management controls, reporting systems and procedures, including those related to being a
 public company that is potentially manufacturing and selling commercial products; and
- construct, validate and effectively operate new and expanded manufacturing facilities, along with the required logistical, quality systems, information systems and distribution capabilities that may be required upon approval.

If we are unable to successfully manage this growth and increased complexity of operations, our business may be adversely affected.

If we fail to attract and keep senior management and key scientific personnel, the future development and commercialization of our product candidates may suffer, harming future regulatory approvals, sales of our product candidates or our results of operations.

We are highly dependent on members of our management and scientific teams, including Adam Gridley, our Chief Executive Officer and President; Donald Haut, Ph.D., our Chief Business Officer; Stephen Kennedy, our Chief Operating Officer; and Jonathan Lieber, our Chief Financial Officer. The loss of the services of any of these persons could impede the achievement of our research, development and commercialization objectives. We do not maintain "key person" insurance for any of our executives or other employees.

Recruiting and retaining qualified scientific, clinical, manufacturing, sales and marketing personnel will also be critical to our success. We may not be able to attract and retain these personnel on acceptable terms given the competition among numerous pharmaceutical and biotechnology companies for similar personnel, particularly in the greater Boston area. We also experience competition for the hiring of scientific and clinical personnel from universities and research institutions. In addition, we rely on consultants and advisors, including scientific and clinical advisors, to assist us in formulating our research and development and commercialization strategies. Our consultants and advisors may be employed by employers other than us and may have commitments under consulting or advisory contracts with other entities that may limit their availability to us.

We may not be able to manage our business effectively if we are unable to attract and retain key personnel and consultants.

Given the specialized nature of cell and tissue therapy and that it is a relatively new field, there is an inherent scarcity of experienced personnel in the field. We may not be able to attract or retain qualified management (including a new chief executive officer), finance, scientific and clinical personnel and consultants due to the intense competition for qualified personnel and consultants among biotechnology, pharmaceutical and other businesses. If we are not able to attract and retain necessary personnel and consultants to accomplish our business objectives, we may experience constraints that will significantly impede the achievement of our development objectives, our ability to raise additional capital and our ability to implement our business strategy.

Our industry has experienced high turnover of management personnel in recent years. We are highly dependent on the development, regulatory, commercialization and business development expertise of our senior management team. The loss of Mr. Gridley or one or more additional executive officers or key employees, could seriously harm our ability to implement our business strategy successfully. While we have entered into employment contracts with each of our executive officers, any of them could leave our employment at any time, as all of our employees are at-will employees. Replacing key personnel and consultants may be difficult and may take an extended period of time because of the limited number of individuals in our industry with the breadth of skills and experience required to develop, gain regulatory approval of and commercialize products successfully. Competition to hire and retain employees and consultants from this limited pool is intense, and we may be unable to hire, train, retain or motivate these additional key personnel and consultants. Our failure to retain key personnel or consultants could materially harm our business, and the transition to any replacement personnel, particularly at the chief executive officer position, may cause or result in:

- speculation and uncertainty about our business and future direction;
- distraction of our employees and management;
- difficulty in recruiting, hiring, motivating and retaining talented and skilled personnel;
- volatility in our stock price; and
- difficulty in negotiating, maintaining or consummating business or strategic relationships or transactions.

We rely on our scientific and clinical advisors and consultants to assist us in formulating our research, development and clinical strategies. These advisors and consultants are not our employees and may have commitments to, or consulting or advisory contracts with, other entities that may limit their availability to us. In addition, these advisors and consultants typically will not enter into non-compete agreements with us. If a conflict of interest arises between their work for us and their work for another entity, we may lose their services. Furthermore, our advisors may have arrangements with other companies to assist them in developing products or technologies that may compete with ours. If we are unable to maintain consulting relationships with our key advisors or consultants or if they provide services to our competitors, our development and commercialization efforts will be impaired, and our business will be significantly harmed.

Failure to build our finance infrastructure and improve our accounting systems and controls could impair our ability to comply with the financial reporting and internal control requirements for publicly traded companies.

As a public company, we operate in an increasingly demanding regulatory environment, which requires us to comply with the Sarbanes-Oxley Act and the related rules and regulations of the SEC, expanded disclosure requirements, accelerated reporting requirements and more complex accounting rules. Company responsibilities required by the Sarbanes-Oxley Act include establishing corporate oversight and adequate internal control over financial reporting and disclosure controls and procedures. Effective internal controls are necessary for us to produce reliable financial reports and are important to help prevent financial fraud.

Pursuant to Section 404 of the Sarbanes-Oxley Act and related rules, our management will be required to report upon the effectiveness of our internal control over financial reporting when we are no longer a "smaller reporting company" or an "emerging growth company," each as defined under the Exchange Act. When and if we are a "large accelerated filer" or an "accelerated filer" and are no longer an "emerging growth company," each as defined in the

Exchange Act, our independent registered public accounting firm will be required to attest to the effectiveness of our internal control over financial reporting. However, for so long as we remain an emerging growth company, we intend to take advantage of certain exemptions from various reporting requirements that are applicable to public companies that are not emerging growth companies, including not being required to comply with the auditor attestation requirements of Section 404 for a period of no more than five years. Once we are no longer an emerging growth company or, if prior to such date, we opt to no longer take advantage of the applicable exemption, we will be required to include an opinion from our independent registered public accounting firm on the effectiveness of our internal control over financial reporting. The rules governing the standards that must be met for management to assess our internal control over financial reporting are complex and require significant documentation, testing, and possible remediation. To comply with the requirements of being a reporting company under the Exchange Act, we need to: upgrade our systems, including information technology; implement additional financial and management controls, reporting systems and procedures; and hire additional accounting and finance staff. The timing of implementation of these changes may coincide with the potential commercialization of NeoCart, which may divert the time and resources of the management and other employees during commercialization activities in order to comply with the enhanced requirements.

We are also subject to complex tax laws, regulations, accounting principles and interpretations thereof. The preparation of our financial statements requires us to interpret accounting principles and guidance and make estimates and judgments that affect the reported amounts of assets and liabilities and the disclosure of contingent assets and liabilities at the date of the financial statements, as well as the reported revenue generated and expenses incurred during the reporting periods. Our interpretations, estimates and judgments are based on our historical experience and on various other factors that we believe are reasonable under the circumstances, the results of which form the basis for the preparation of our financial statements. U.S. generally accepted accounting principles presentation is subject to interpretation by the SEC, the Financial Accounting Standards Board and various other bodies formed to interpret and create appropriate accounting principles and guidance. In the event that one of these bodies disagrees with our accounting recognition, measurement or disclosure or any of our accounting interpretations, estimates or assumptions, it may have a significant effect on our reported results and may retroactively affect previously reported results. The need to restate our financial results could, among other potential adverse effects, result in us incurring substantial costs, affect our ability to timely file our periodic reports until such restatement is completed, divert the attention of our management and employees from managing our business, result in material changes to our historical and future financial results, result in investors losing confidence in our operating results, subject us to securities class action litigation, and cause our stock price to decline.

We may identify material weaknesses in the future that may cause us to fail to meet our reporting obligations or result in material misstatements of our financial statements.

Our management team is responsible for establishing and maintaining adequate internal control over financial reporting. Internal control over financial reporting is a process designed to provide reasonable assurance regarding the reliability of financial reporting and the preparation of financial statements in accordance with U.S. generally accepted accounting principles. A material weakness is a deficiency, or a combination of deficiencies, in internal control over financial reporting such that there is a reasonable possibility that a material misstatement of annual or interim financial statements will not be prevented or detected on a timely basis.

We cannot assure you that we will not have material weaknesses or significant deficiencies in our internal control over financial reporting. If we identify any material weaknesses or significant deficiencies that may exist, the accuracy and timing of our financial reporting may be adversely affected, we may be unable to maintain compliance with securities law requirements regarding timely filing of periodic reports in addition to applicable stock exchange listing requirements, and our stock price may decline materially as a result.

If we engage in an acquisition, reorganization or business combination, we will incur a variety of risks that could adversely affect our business operations or our stockholders.

From time to time we have considered, and we will continue to consider in the future, strategic business initiatives intended to further the expansion and development of our business. These initiatives may include acquiring businesses, technologies or products or entering into a business combination with another company.

For instance, in 2011, we acquired ProChon Biotech Ltd. Although we intend to evaluate and consider acquisitions, reorganizations and business combinations in the future, we have no agreements or understandings with respect to any acquisition, reorganization or business combination at this time. Any acquisitions we undertake, including our prior acquisition of ProChon Biotech Ltd., will likely be accompanied by business risks which may include:

- the effect of the acquisition on our financial and strategic position and reputation;
- the need to reprioritize our development programs and even cease development and commercialization of our product candidates;
- the failure of an acquisition to result in expected benefits, which may include benefits relating to enhanced revenues, technology, human resources, costs savings, operating efficiencies, goodwill and other synergies;
- the difficulty, cost and management effort required to integrate the acquired businesses, including costs and delays in implementing common systems and procedures and costs and delays caused by communication difficulties;
- the assumption of certain known or unknown liabilities of the acquired business, including litigation-related liabilities;
- the reduction of our cash available for operations and other uses, the increase in amortization expense related to identifiable assets acquired, potentially dilutive issuances of equity securities or the incurrence of debt;
- a lack of experience in new markets, new business culture, products or technologies or an initial dependence on unfamiliar distribution partners;
- the possibility that we will pay more than the value we derive from the acquisition;
- · the impairment of relationships with customers, partners or suppliers of the acquired business; and
- the potential loss of key employees of the acquired company.

These factors could harm our business, results of operations or financial condition.

In addition to the risks commonly encountered in the acquisition of a business or assets as described above, we may also experience risks relating to the challenges and costs of evaluating or closing a transaction, including distraction of our management team from normal business operations. The risks described above may be exacerbated as a result of managing multiple acquisitions at once.

U.S. federal income tax reform could adversely affect us.

On December 22, 2017, U.S. federal tax legislation, commonly referred to as the Tax Cuts and Jobs Act (TCJA), was signed into law, significantly reforming the U.S. Internal Revenue Code (the Code). The TCJA, among other things, includes changes to U.S. federal tax rates, imposes significant additional limitations on the deductibility of interest, allows for the expensing of capital expenditures, puts into effect the migration from a "worldwide" system of taxation to a territorial system and modifies or repeals many business deductions and credits.

We continue to examine the impact the TCJA may have on our business. We will evaluate the effect of the TCJA on our net operating losses and our projection of taxes. As a result of the passage of the TJCA, corporate tax rates in the United States will decrease in 2018, which could result in changes in the valuation of our deferred tax asset and liabilities. Any such change in valuation could have a material impact on our income tax expense and deferred tax balances.

The TCJA is a far-reaching and complex revision to the U.S. federal income tax laws with disparate and, in some cases, countervailing impacts on different categories of taxpayers and industries, and will require subsequent rulemaking and interpretation in a number of areas. The long-term impact of the TCJA on the overall economy, the industries in which we operate and our and our partners business cannot be reliably predicted at this early stage of the new law's implementation. There can be no assurance that the TCJA will not negatively impact our operating results, financial condition, and future business operations. The estimated impact of the TCJA is based on our management's current knowledge and assumptions, following consultation with our tax advisors, and recognized

impacts could be materially different from current estimates based on our actual results and our further analysis of the new law. The impact of the TCJA on holders of common stock is uncertain and could be materially adverse. This Annual Report does not discuss any such tax legislation or the manner in which it might affect investors in common stock. Investors should consult with their own tax advisors with respect to such legislation and the potential tax consequences of investing in common stock.

New legislation or regulation which could affect our tax burden could be enacted by any governmental authority. We cannot predict the timing or extent of such tax-related developments which could have a negative impact on our financial results. Additionally, we use our best judgment in attempting to quantify and reserve for these tax obligations. However, a challenge by a taxing authority, our ability to utilize tax benefits such as carryforwards or tax credits, or a deviation from other tax-related assumptions may cause actual financial results to deviate from previous estimates.

Our ability to utilize our net operating loss carryforwards and certain other tax attributes may be limited.

We have incurred substantial losses during our history and do not expect to become profitable in the foreseeable future and may never achieve profitability. To the extent that we continue to generate taxable losses, unused losses will carry forward to offset future taxable income, if any, until such unused losses expire. We may be unable to use these losses to offset income before such unused losses expire. Under Sections 382 and 383 of the Code, utilization of net operating losses and research and development credit carryforwards may be subject to a substantial annual limitation due to ownership change limitations that have occurred or that could occur in the future. In general, an "ownership change" as defined by Section 382 of the Code results from a transaction or series of transactions over a three year period resulting in an ownership change of more than 50 percentage points of the outstanding stock of a company by certain stockholders. We have in the past experienced ownership changes that have resulted in limitations on the use of a portion of our net operating loss carryforwards. We have completed a study to assess whether an ownership change has occurred or whether there have been multiple ownership changes since our formation. The results of this study indicated we experienced ownership changes, as defined by Section 382 of the Code, in each of 2006, 2011, 2012, 2013 and 2016. If we experience further ownership changes, our ability to utilize our net operating loss carryforwards could be further limited.

Our internal computer systems, or those of our development partners, third-party clinical research organizations or other contractors or consultants, may fail or suffer security breaches, which could result in a material disruption of our product development programs.

Despite the implementation of security measures, our internal computer systems and those of our development partners, third-party clinical research organizations, data management organizations and other contractors and consultants are vulnerable to damage from computer viruses, unauthorized access, natural disasters, terrorism, war and telecommunication and electrical failures. While we have not experienced any such system failure, accident or security breach to date, if such an event were to occur and cause interruptions in our operations, it could result in a material disruption of our programs. For example, the loss of clinical trial data for any of our product candidates could result in delays in our regulatory approval efforts and significantly increase our costs to recover or reproduce the data. To the extent that any disruption or security breach results in a loss of or damage to our data or applications or other data or applications relating to our technology or product candidates, or inappropriate disclosure of confidential or proprietary information, we could incur liabilities and the further development of our product candidates could be delayed.

We rely on email and other messaging services in connection with our operations. We may be targeted by parties using fraudulent spoofing and phishing emails to misappropriate passwords, payment information or other personal information or to introduce viruses through Trojan horse programs or otherwise through our networks, computers, smartphones, tablets or other devices. Despite our efforts to mitigate the effectiveness of such malicious email campaigns through a variety of control and non-electronic checks, spoofing and phishing may damage our business and increase our costs. We do not currently maintain a cyber insurance policy. Any of these events or circumstances could materially adversely affect our business, financial condition and operating results.

We use hazardous chemicals and biological materials in our business. Any claims relating to improper handling, storage or disposal of these materials could be time consuming and costly. We may incur significant costs complying with environmental laws and regulations.

Our research and development and manufacturing processes involve the controlled use of hazardous materials, including chemicals and biological materials. Our operations produce hazardous waste products. We cannot eliminate the risk of accidental contamination or discharge and any resultant injury from these materials. We may be sued for any injury or contamination that results from our use or the use by third parties of these materials, and our liability may exceed our insurance coverage and our total assets. Federal, state and local laws and regulations govern the use, manufacture, storage, handling and disposal of these hazardous materials and specified waste products, as well as the discharge of pollutants into the environment and human health and safety matters.

Compliance with environmental laws and regulations may be expensive and may impair our research, development and production efforts. If we fail to comply with these requirements, we could incur substantial costs, including civil or criminal fines and penalties, clean-up costs or capital expenditures for control equipment or operational changes necessary to achieve and maintain compliance. In addition, we cannot predict the impact on our business of new or amended environmental laws or regulations or any changes in the way existing and future laws and regulations are interpreted and enforced.

Our employees may engage in misconduct or other improper activities, including noncompliance with regulatory standards and requirements and insider trading.

We are exposed to the risk of employee fraud or other misconduct. Misconduct by employees could include intentional failures to comply with the regulations of the FDA or foreign regulators, failure to provide accurate information to regulatory authorities, failure to comply with manufacturing standards we have established, failure to comply with federal and state health care fraud and abuse laws and regulations in the United States and abroad, failure to report financial information or data accurately, disclose unauthorized activities to us or failure to comply with our own internal company policies. In particular, sales, marketing and business arrangements in the healthcare industry are subject to extensive laws and regulations intended to prevent fraud, misconduct, kickbacks, self-dealing and other abusive practices. These laws and regulations may restrict or prohibit a wide range of pricing, discounting, marketing and promotion, sales commission, customer incentive programs and other business arrangements. Employee misconduct could also involve the improper use of information obtained in the course of clinical trials, which could result in regulatory sanctions and cause harm to our reputation. We have adopted a code of business conduct and ethics, but it is not always possible to identify and deter employee misconduct, and the precautions we take to detect and prevent this activity may not be effective in controlling unknown or unmanaged risks or losses or in protecting us from governmental investigations or other actions or lawsuits stemming from a failure to comply with these laws or regulations. If any such actions are instituted against us, and we are not successful in defending ourselves or asserting our rights, those actions could have a significant impact on our business, including the imposition of significant fines or other sanctions.

In addition, during the course of our operations our directors, executives and employees may have access to material, nonpublic information regarding our business, our results of operations or potential transactions we are considering. We may not be able to prevent a director, executive or employee from trading in our common stock on the basis of, or while having access to, material, nonpublic information. If a director, executive or employee was to be investigated or an action was to be brought against a director, executive or employee for insider trading, it could have a negative impact on our reputation and our stock price. Such a claim, with or without merit, could also result in substantial expenditures of time and money and divert attention of our management team from other tasks important to the success of our business.

Costs associated with being a public reporting company are significant, and public reporting requirements divert significant company resources and management attention.

We are subject to the reporting requirements of the Exchange Act and the other rules and regulations of the SEC. We are working with our legal, independent accounting and financial advisors to identify those areas in which changes should be made to our financial and management control systems to manage our growth and our obligations as a public reporting company including preparing for the commercialization of NeoCart, if approved. These areas

include corporate governance, corporate control, disclosure controls and procedures, and financial reporting and accounting systems. We have made, and will continue to make, changes in these and other areas. Compliance with the various reporting and other requirements applicable to public reporting companies will require considerable time, attention of management and financial resources. In addition, the changes we make may not be sufficient to allow us to satisfy our obligations as a public reporting company on a timely basis.

Further, the listing requirements of Nasdaq require that we satisfy certain corporate governance requirements relating to director independence, distributing annual and interim reports, stockholder meetings, approvals and voting, soliciting proxies, conflicts of interest and a code of conduct. Our management and other personnel will need to devote a substantial amount of time to ensure that we comply with all of these requirements. Moreover, the reporting requirements, rules and regulations will increase our legal and financial compliance costs and will make some activities more time-consuming and costly. These reporting requirements, rules and regulations, coupled with the increase in potential litigation exposure associated with being a public company, could also make it more difficult for us to attract and retain qualified persons to serve as our directors or executive officers, or to obtain certain types of insurance, including directors' and officers' insurance, on acceptable terms.

Our business is subject to the risks of earthquakes, fire, power outages, floods and other catastrophic events, and to interruption by manmade problems such as terrorism. If any of our manufacturing, processing or storage facilities are damaged or destroyed, our business and prospects would be adversely affected.

A significant natural disaster, such as an earthquake, fire or flood, or a significant power outage, could have a material adverse impact on our business, operating results and financial condition. If any of our manufacturing, processing or storage facilities, or any of the equipment in such facilities were to be damaged or destroyed, this would force us to delay or halt our clinical trial or commercial production processes. We currently produce materials for our clinical trials at our manufacturing facilities located in Waltham, Massachusetts, and we produce our critical raw materials for use in NeoCart production in our facilities located in Lexington, Massachusetts. If these facilities or the equipment in them are significantly damaged or destroyed, we may not be able to quickly or inexpensively replace our manufacturing capacity. In addition, natural disasters could affect our third-party service providers' and manufacturers ability to perform services and provide materials for us on a timely basis. If these third parties do not successfully carry out their contractual duties or meet expected deadlines, our efforts to obtain regulatory approvals for, and to commercialize, our product candidates may be delayed or prevented. For example, if natural weather or disasters were to interrupt air travel, our NeoCart implants may not be delivered to patients before expiry resulting in a loss of product and a related financial loss as well as the potential loss of a customer. In addition, acts of terrorism could cause disruptions in our business or the business of our third-party service providers, partners, customers or the economy as a whole.

Our loan and security agreement contains operating covenants and restrictions that may restrict our business and financing activities.

We are party to a loan and security agreement with Silicon Valley Bank, which provides for a line of credit of up to \$1.75 million in the aggregate to finance certain equipment purchases. As of December 31, 2017, the amount outstanding under the line of credit was \$0.2 million and we intend to pay the line of credit in full by the end of 2018. Borrowings under this agreement are secured by a first priority lien over all equipment purchased using the line of credit. This agreement restricts our ability to, among other things:

- sell assets;
- engage in any business other than our current business;
- merge or consolidate with other entities;
- incur additional indebtedness;
- create liens on our assets;
- make investments;
- pay or declare dividends, or, in certain cases, repurchase our stock;
- enter into transactions with affiliates; or
- make any payment on subordinated indebtedness.

The operating covenants and restrictions in the loan and security agreement, as well as covenants and restrictions in any future financing agreements that we may enter into, may restrict our ability to finance our operations, engage in business activities or expand or fully pursue our business strategies. Our ability to comply with these covenants may be affected by events beyond our control, and we may not be able to meet those covenants. A breach of any of these covenants could result in a default under the loan and security agreement or any future financing agreement, which could cause all of the outstanding indebtedness under the facility to become immediately due and payable and terminate all commitments to extend further credit.

We cannot assure you that we will continue to maintain sufficient cash reserves or that our business will ever generate cash flow from operations at levels sufficient to permit us to pay principal, premium, if any, and interest on our indebtedness, or that our cash needs will not increase. If we are unable to generate sufficient cash flow or otherwise obtain funds necessary to make required payments, or if we fail to comply with the various requirements of our loan and security agreement with Silicon Valley Bank, or any indebtedness which we may incur in the future, we would be in default under our agreement with Silicon Valley Bank, or any indebtedness that we may incur in the future, could have a material adverse effect on our business, results of operations and financial condition.

We are increasingly dependent on information technology systems, infrastructure and data.

We are increasingly dependent upon information technology systems, infrastructure and data. Our computer systems may be vulnerable to service interruption or destruction, malicious intrusion and random attack. Security breaches pose a risk that sensitive data, including intellectual property, clinical data, trade secrets or personal information may be exposed to unauthorized persons or to the public. Cyber-attacks are increasing in their frequency, sophistication and intensity, and have become increasingly difficult to detect. Cyber-attacks could include the deployment of harmful malware, denial-of service, social engineering and other means to affect service reliability and threaten data confidentiality, integrity and availability. Our key business partners face similar risks, and a security breach of their systems could adversely affect our security posture. While we continue to invest data protection and information technology, there can be no assurance that our efforts will prevent service interruptions, or identify breaches in our systems, that could adversely affect our business and operations and/or result in the loss of critical or sensitive information or the illegal transfer of funds to unknown persons, which could result in financial, legal, business or reputational harm.

Risks Related to Regulatory Approval

If we fail to complete clinical trials and obtain regulatory approval for NeoCart, our business would be significantly harmed.

We have not completed clinical development for any of our product candidates and will only obtain regulatory approval to commercialize a product candidate if we can demonstrate to the satisfaction of the FDA or comparable foreign regulatory authorities in well-designed and conducted clinical trials that the product candidate is safe, effective, and otherwise meets the appropriate standards required for approval for a particular class of products or indication. Clinical trials are lengthy, complex and extremely expensive processes with uncertain results. A failure of one or more clinical trials may occur at any stage. Of the large number of products in development, only a small percentage successfully complete the FDA regulatory approval process and are commercialized.

We have never obtained marketing approval from the FDA or any comparable foreign regulatory authority for NeoCart or any of our products in the recent past. Our ability to obtain regulatory approval of our product candidates depends on, among other things, whether our clinical trials demonstrate statistically significant efficacy with safety issues that do not potentially outweigh the therapeutic benefit of the product candidates, and whether the regulatory agencies agree that the data from our future clinical trials is sufficient to support approval for any of our product candidates. The final results of our current and future clinical trials may not meet the FDA's or other regulatory agencies' requirements to approve a product candidate for marketing, and the regulatory agencies may otherwise determine that our manufacturing processes or facilities are insufficient to support approval. We may need to conduct more clinical trials than we currently anticipate. Even if we do receive FDA or other regulatory agency approval, we may not be successful in commercializing approved product candidates. If any of these events occur, our business could be materially harmed and the value of our common stock would likely decline.

Our clinical development of NeoCart could be substantially delayed if the FDA requires us to conduct additional studies or trials or imposes other requirements or restrictions.

We will need to generate and provide the FDA with comparability data from our new raw material production for the critical raw materials used in our manufacturing process and intended for clinical use. The FDA may also require us to generate additional preclinical or clinical data to support the use of these new critical raw material supplies in our NeoCart Phase 3 clinical trial. Additionally, the FDA may impose other requirements on the protocol for our NeoCart Phase 3 clinical trial. These additional requirements may cause further delays in our NeoCart Phase 3 clinical trial which could require us to incur additional development costs, seek funding for these increased costs or delay or cease our clinical development activities for NeoCart. Any inability to advance NeoCart or any other product candidate through clinical development would have a material adverse effect on our business.

We expect to conduct an additional study in pediatric patients, if and when NeoCart is approved. The recently enacted Food and Drug Administration Safety and Innovation Act made permanent the Pediatric Research Equity Act, which requires a sponsor to conduct pediatric studies for most tissue regeneration products for a new active ingredient, new indication, new dosage form, new dosing regimen or new route of administration. Under the Pediatric Research Equity Act, original NDAs and BLAs and supplements thereto must contain a pediatric assessment unless the sponsor has received a deferral or waiver. The required assessment must evaluate the safety and effectiveness of the product for the claimed indications in all relevant pediatric subpopulations and support dosing and administration for each pediatric subpopulation for which the product is safe and effective. The sponsor or FDA may request a deferral of pediatric studies for some or all of the pediatric subpopulations, and it is likely that we will request such a deferral. A deferral may be granted for several reasons, including a finding that the tissue regeneration products is ready for approval for use in adults before pediatric studies are complete or that additional safety or effectiveness data needs to be collected before the pediatric studies begin. The FDA must send a non-compliance letter to any sponsor that fails to submit the required assessment, keep a deferral current or fails to submit a request for approval of a pediatric formulation.

We are subject to numerous U.S. federal and state laws pertaining to health care fraud and abuse, including anti-kickback, self-referral, false claims and fraud laws, and any violation by us of such laws could result in fines or other penalties.

If one or more of our product candidates is approved, we will be subject to U.S. federal and state laws intended to prevent health care fraud and abuse. The federal anti-kickback statute prohibits the offer, receipt, or payment of remuneration in exchange for or to induce the referral of patients or the use of products or services that would be paid for in whole or part by Medicare, Medicaid or other federal health care programs. Remuneration has been broadly defined to include anything of value, including cash, improper discounts, and free or reduced price items and services. Many states have similar laws that apply to their state health care programs as well as private payors. Violations of the anti-kickback laws can result in exclusion from federal health care programs and substantial civil and criminal penalties.

The False Claims Act imposes liability on persons who, among other things, present or cause to be presented false or fraudulent claims for payment by a federal health care program. The False Claims Act has been used to prosecute persons submitting claims for payment that are inaccurate or fraudulent, that are for services not provided as claimed, or for services that are not medically necessary. The False Claims Act includes a whistleblower provision that allows individuals to bring actions on behalf of the federal government and share a portion of the recovery of successful claims. If our marketing or other arrangements were determined to violate the False Claims Act or anti-kickback or related laws, then our revenue could be adversely affected, which would likely harm our business, financial condition and results of operations.

State and federal authorities have aggressively targeted medical technology companies for alleged violations of these anti-fraud statutes, based on improper research or consulting contracts with doctors, certain marketing arrangements that rely on volume-based pricing, off-label marketing schemes and other improper promotional practices. Companies targeted in such prosecutions have paid substantial fines in the hundreds of millions of dollars or more, have been forced to implement extensive corrective action plans or Corporate Integrity Agreements, and have often become subject to consent decrees severely restricting the manner in which they conduct their business. If we become the target of such an investigation or prosecution based on our contractual relationships with providers or institutions, or our marketing and promotional practices, we could face similar sanctions, which would materially harm our business.

The Foreign Corrupt Practices Act and similar worldwide anti-bribery laws generally prohibit companies and their intermediaries from making improper payments to non-U.S. officials for the purpose of obtaining or retaining business. We cannot assure you that our internal control policies and procedures will protect us from reckless or negligent acts committed by our employees, future distributors, partners, collaborators or agents. Violations of these laws, or allegations of such violations, could result in fines, penalties or prosecution and have a negative impact on our business, results of operations and reputation.

Also, the Physician Payment Sunshine Act imposes new reporting and disclosure requirements on drug, device, biologic and medical supply manufacturers for any "transfer of value" made or distributed to prescribers and other healthcare providers. In addition, device and drug manufacturers will also be required to report and disclose any investment interests held by physicians and their immediate family members during the preceding calendar year. Failure to submit required information may result in significant civil monetary penalties.

Our failure to comply with extensive governmental regulation may significantly affect our operating results.

Even if we obtain regulatory approval for some or all of our product candidates, we will continue to be subject to extensive ongoing requirements by the FDA, as well as by a number of foreign, national, state and local agencies.

These regulations will impact many aspects of our operations, including testing, research and development, manufacturing, safety, efficacy, labeling, storage, quality control, adverse event reporting, import and export, record keeping, approval, distribution, advertising and promotion of our future products. We must also submit new or supplemental applications and obtain FDA approval for certain changes to an approved product, product labeling or manufacturing process. Application holders must also submit advertising and other promotional material to the FDA and report on ongoing clinical trials. The FDA enforces post-marketing regulatory requirements, including cGMP requirements, through periodic unannounced inspections. We do not know whether we will pass any future FDA inspections. Failure to pass an inspection could disrupt, delay or shut down our manufacturing operations. Failure to comply with applicable regulatory requirements could, among other things, result in:

- administrative or judicial enforcement actions;
- changes to advertising;
- failure to obtain marketing approvals for our product candidates;
- revocation or suspension of regulatory approvals of products;
- product seizures or recalls;
- court-ordered injunctions;
- import detentions;
- delay, interruption or suspension of product manufacturing, distribution, marketing and sales; or
- civil or criminal sanctions.

The discovery of previously unknown problems with our product candidates or future products may result in restrictions of the products, including withdrawal from the market. In addition, the FDA may revisit and change its prior determinations with regard to the safety or efficacy of our future products. If the FDA's position changes, we may be required to change our labeling or cease to manufacture and market our future products.

Even prior to any formal regulatory action, we could voluntarily decide to cease the distribution and sale or recall any of our future products if concerns about their safety or efficacy develop.

In their regulation of advertising and other promotion, the FDA and the U.S. Federal Trade Commission may issue correspondence alleging that some advertising or promotional practices are false, misleading or deceptive. The FDA and the U.S. Federal Trade Commission are authorized to impose a wide array of sanctions on companies for such advertising and promotion practices, which could result in any of the following:

- our incurrence of substantial expenses, including fines, penalties, legal fees and costs to comply with the FDA's requirements;
- our being required to change in the methods of marketing and selling products;
- our being required to take FDA mandated corrective action, which may include placing advertisements or sending letters to physicians rescinding previous advertisements or promotions; or
- a disruption in the distribution of products and loss of sales until compliance with the FDA's position is obtained.

Improper promotional activities may also lead to investigations by federal or state prosecutors, and result in criminal and civil penalties. If we become subject to any of the above requirements, it could be damaging to our reputation and restrict our ability to sell or market our future products, and our business condition could be adversely affected. We may also incur significant expenses in defending ourselves.

Physicians may prescribe pharmaceutical or biologic products for uses that are not described in a product's labeling or differ from those tested by us and approved by the FDA. While such "off-label" uses are common and the FDA does not regulate physicians' choice of treatments, the FDA does restrict a manufacturer's communications on the subject of off-label use. Companies cannot promote FDA-approved pharmaceutical or biologic products for off-label uses, but under certain limited circumstances they may disseminate to practitioners' articles published in peer-reviewed journals. To the extent allowed by the FDA, we intend to disseminate peer-reviewed articles on our future products to practitioners. If, however, our activities fail to comply with the FDA's regulations or guidelines, we may be subject to warnings from, or enforcement action by, the FDA or other regulatory or law enforcement authorities.

Depending on the circumstances, failure to meet post-approval requirements can result in criminal prosecution, fines or other penalties, injunctions, recall or seizure of products, total or partial suspension of production, denial or withdrawal of pre-marketing product approvals, or refusal to allow us to enter into supply contracts, including government contracts. Any government investigation of alleged violations of law could require us to expend significant time and resources in response, and could generate negative publicity.

Even if we obtain regulatory approval for a product candidate, our products will remain subject to regulatory scrutiny.

Any product candidate for which we obtain marketing approval, along with the manufacturing processes, qualification testing, post-approval clinical data, labeling and promotional activities for such product, will be subject to continuing and additional requirements of the FDA and other regulatory authorities. These requirements include submissions of safety and other post-marketing information, reports, registration and listing requirements, cGMP requirements relating to quality control, quality assurance and corresponding maintenance of records and documents, and recordkeeping. Even if marketing approval of a product candidate is granted, the approval may be subject to limitations on the indicated uses for which the product may be marketed or to conditions of approval, or contain requirements for costly post-marketing testing and surveillance to monitor the safety or efficacy of the product. The FDA closely regulates the post-approval marketing and promotion of pharmaceutical and biological products to ensure such products are marketed only for the approved indications and in accordance with the provisions of the approved labeling.

In addition, later discovery of previously unknown problems with our products, manufacturing processes, or failure to comply with regulatory requirements, may lead to various adverse results, including:

- restrictions on such products, manufacturers or manufacturing processes;
- restrictions on the labeling or marketing of a product;
- restrictions on product distribution or use;

- requirements to conduct post-marketing clinical trials;
- requirements to institute a risk evaluation and mitigation strategy to monitor safety of the product post-approval;
- warning letters issued by the FDA or other regulatory authorities;
- withdrawal of the products from the market;
- refusal to approve pending applications or supplements to approved applications that we submit;
- recalls of products, fines, restitution or disgorgement of profits or revenue;
- suspension, revocation or withdrawal of marketing approvals;
- refusal to permit the import or export of our products; or
- injunctions or the imposition of civil or criminal penalties.

The FDA's policies may change and additional government regulations may be enacted that could prevent, limit or delay regulatory approval of our product candidates. If we are slow or unable to adapt to changes in existing requirements or the adoption of new requirements or policies, or if we are not able to maintain regulatory compliance, we may lose any marketing approval that we may have obtained, which would adversely affect our business, prospects and ability to achieve or sustain profitability.

Risks Related to Our Intellectual Property

Our success depends on our ability to protect our intellectual property and our proprietary technologies.

Our commercial success depends in part on our ability to obtain and maintain patent protection and trade secret protection for our product candidates, proprietary technologies and their uses as well as our ability to operate without infringing upon the proprietary rights of others. There can be no assurance that our patent applications or those of our licensors will result in additional patents being issued or that issued patents will afford sufficient protection against competitors with similar technology, nor can there be any assurance that the patents issued will not be infringed, designed around, or invalidated by third parties. Even issued patents may later be found unenforceable or may be modified or revoked in proceedings instituted by third parties before various patent offices or in courts. The degree of future protection for our proprietary rights is uncertain. Only limited protection may be available and may not adequately protect our rights or permit us to gain or keep any competitive advantage. This failure to properly protect the intellectual property rights relating to these product candidates could have a material adverse effect on our financial condition and results of operations.

Composition-of-matter patents are generally considered to be the strongest form of intellectual property protection as such patents provide protection without regard to any method of use. We cannot be certain that the claims in our patent applications covering composition-of-matter of our product candidates will be considered patentable by the U.S. Patent and Trademark Office and courts in the United States or by the patent offices and courts in foreign countries, nor can we be certain that the claims in our issued composition-of-matter patents will not be found invalid or unenforceable if challenged. Method-of-use patents protect the use of a product for the specified method. This type of patent does not prevent a competitor from making and marketing a product that is identical to our product for a use that is outside the scope of the patented method. Moreover, even if competitors do not actively promote their product for our targeted indications, physicians may prescribe these products "off-label." Although off-label prescriptions may infringe or contribute to the infringement of method-of-use patents, the practice is common and such infringement is difficult to prevent or prosecute.

The patent application process is subject to numerous risks and uncertainties, and there can be no assurance that we or any of our future development partners will be successful in protecting our product candidates by obtaining and defending patents. These risks and uncertainties include the following:

- The U.S. Patent and Trademark Office and various foreign governmental patent agencies require compliance with a number of procedural, documentary, fee payment and other provisions during the patent process. There are situations in which noncompliance can result in abandonment or lapse of a patent or patent application, resulting in partial or complete loss of patent rights in the relevant jurisdiction. In such an event, competitors might be able to enter the market earlier than would otherwise have been the case.
- Patent applications may not result in any patents being issued.
- Patents that may be issued or in-licensed may be challenged, invalidated, modified, revoked, circumvented, found to be unenforceable, or otherwise may not provide any competitive advantage.
- Our competitors, many of whom have substantially greater resources than we do and many of whom have made significant investments in competing technologies, may seek or may have already obtained patents that will limit, interfere with, or eliminate our ability to make, use and sell our potential product candidates.
- There may be significant pressure on the U.S. government and international governmental bodies to limit the scope of patent protection both inside and outside the United States for treatments that prove successful, as a matter of public policy regarding worldwide health concerns.
- Countries other than the United States may have patent laws less favorable to patentees than those upheld by U.S. courts, allowing foreign competitors a better opportunity to create, develop, and market competing product candidates.

In addition, we rely on the protection of our trade secrets and proprietary know-how. Although we have taken steps to protect our trade secrets and unpatented know-how, including entering into confidentiality agreements with third parties, and confidential information and inventions agreements with employees, consultants and advisors, third parties may still obtain this information or may come upon this or similar information independently. If any of these events occurs or if we otherwise lose protection for our trade secrets or proprietary know-how, the value of this information may be greatly reduced.

If we or any of our future development or collaborative partners are sued for infringing intellectual property rights of third parties, it will be costly and time consuming, and an unfavorable outcome in that litigation could have a material adverse effect on our business.

Our success also depends on our ability and the ability of our current or future development or collaborative partners to develop, manufacture, market and sell our product candidates without infringing upon the proprietary rights of third parties. Numerous U.S. and foreign-issued patents and pending patent applications owned by third parties exist in the fields in which we are developing product candidates, some of which may contain claims that overlap with the subject matter of our intellectual property or are directed at our product candidates, technologies or methods of manufacture. When we become aware of patents held by third parties that may implicate the manufacture, development or commercialization of our product candidates, we evaluate our need to license rights to such patents. If we need to license rights from third parties to manufacture, develop or commercialize our product candidates, there can be no assurance that we will be able to obtain a license on commercially reasonable terms or at all.

Because patent applications can take many years to issue there may be currently pending applications, unknown to us, that may later result in issued patents upon which our product candidates or proprietary technologies may infringe. Similarly, there may be issued patents relevant to our product candidates of which we are not aware.

There is a substantial amount of litigation involving patent and other intellectual property rights in the biologics industry generally. If a third-party claims that we or any of our licensors, suppliers or development partners infringe upon a third-party's intellectual property rights, we may have to:

- seek to obtain licenses that may not be available on commercially reasonable terms, if at all;
- abandon an infringing product candidate or redesign our products or processes to avoid infringement;

- pay substantial damages including, in an exceptional case, treble damages and attorneys' fees, which we may have to pay if a court decides
 that the product candidate or proprietary technology at issue infringes upon or violates the third-party's rights;
- pay substantial royalties or fees or grant cross-licenses to our technology; or
- defend litigation or administrative proceedings that may be costly whether we win or lose, and which could result in a substantial diversion of our financial and management resources.

We may be involved in lawsuits to protect or enforce our patents or the patents of our licensors, which could be expensive, time consuming and unsuccessful.

Third parties may infringe upon our patents or the patents of our licensors. To counter infringement or unauthorized use, we may be required to file infringement claims, which can be expensive and time consuming. An adverse result in any litigation or defense proceedings could put one or more of our patents at risk of being invalidated, found to be unenforceable or interpreted narrowly and could put our patent applications at risk of not issuing. Furthermore, because of the substantial amount of discovery required in connection with intellectual property litigation, there is a risk that some of our confidential information could be compromised by disclosure during this type of litigation.

Most of our competitors are larger than we are and have substantially greater resources. They are, therefore, likely to be able to sustain the costs of complex patent litigation longer than we could. In addition, the uncertainties associated with litigation could have a material adverse effect on our ability to raise the funds necessary to continue our clinical trials, continue our internal research programs, in-license needed technology, or enter into development partnerships that would help us bring our product candidates to market.

In addition, any future patent litigation, interference or other administrative proceedings will result in additional expense and distraction of our personnel. An adverse outcome in such litigation or proceedings may expose us, or any of our future development partners to loss of our proprietary position, expose us to significant liabilities or require us to seek licenses that may not be available on commercially acceptable terms, if at all.

Our issued patents could be found invalid or unenforceable if challenged in court which could have a material adverse effect on our business.

If we or any of our future development partners were to initiate legal proceedings against a third party to enforce a patent covering one of our product candidates or one of our future product candidates, technologies or methods of manufacture, the defendant could counterclaim that our patent is invalid or unenforceable. In patent litigation in the United States, defendant counterclaims alleging invalidity or unenforceability are commonplace. Grounds for a validity challenge could be an alleged failure to meet any of several statutory requirements, including lack of novelty, obviousness or non- enablement. Grounds for an unenforceability assertion could be an allegation that someone connected with prosecution of the patent withheld relevant information from the U.S. Patent and Trademark Office, or made a misleading statement, during prosecution. Third parties may also raise similar claims before the U.S. Patent and Trademark Office even outside the context of litigation. The outcome following legal assertions of invalidity and unenforceability is unpredictable. With respect to the validity question, for example, we cannot be certain that there is no invalidating prior art, of which we and the patent examiner were unaware during prosecution. If a defendant were to prevail on a legal assertion of invalidity or unenforceability, we would lose at least part, and perhaps all, of the patent protection on such product candidate. Such a loss of patent protection would have a material adverse impact on our business.

We may be subject to claims that our consultants or independent contractors have wrongfully used or disclosed alleged trade secrets of their other clients or former employers to us, which could subject us to costly litigation.

As is common in the biotechnology industry, we engage the services of consultants to assist us in the development of our product candidates. Many of these consultants were previously employed at, or may have previously or may be currently providing consulting services to, other biotechnology or pharmaceutical companies, including our competitors or potential competitors. We may become subject to claims that our company or a consultant inadvertently or otherwise used or disclosed trade secrets or other information proprietary to their former employers or their former or current clients. Litigation may be necessary to defend against these claims. Even if we are successful in defending against these claims, litigation could result in substantial costs and be a distraction to our management team.

Changes in U.S. patent law could diminish the value of patents in general, which could materially impair our ability to protect our product candidates.

As is the case with other biotechnology companies, our success is heavily dependent on intellectual property, particularly patents. Obtaining and enforcing patents in the biotechnology industry involve technological and legal complexity. Therefore, obtaining and enforcing biotechnology patents is costly, time consuming and inherently uncertain. In addition, Congress recently passed patent reform legislation. The Supreme Court has ruled on several patent cases in recent years, either narrowing the scope of patent protection available in certain circumstances or weakening the rights of patent owners in certain situations. In addition to increasing uncertainty with regard to our ability to obtain patents in the future, this combination of events has created uncertainty with respect to the value of patents, once obtained. Depending on decisions by the U.S. Congress, the federal courts and the U.S. Patent and Trademark Office, the laws and regulations governing patents could change in unpredictable ways that would weaken our ability to obtain new patents or to enforce our existing patents and patents we might obtain in the future.

We may not be able to protect our intellectual property rights throughout the world which could materially, negatively affect our business.

Filing, prosecuting and defending patents on product candidates in all countries throughout the world would be prohibitively expensive, and our intellectual property rights in some countries outside the United States can be less extensive than those in the United States. In addition, the laws of some foreign countries do not protect intellectual property rights to the same extent as federal and state laws in the United States. Consequently, we may not be able to prevent third parties from practicing our inventions in all countries outside the United States, or from selling or importing products made using our inventions in and into the United States or other jurisdictions. Competitors may use our technologies in jurisdictions where we have not obtained patent protection to develop their own products and further, may export otherwise infringing products to territories where we have patent protection, but enforcement is not as strong as that in the United States. These products may compete with our product candidates and our patents or other intellectual property rights may not be effective or sufficient to prevent them from competing.

Many companies have encountered significant problems in protecting and defending intellectual property rights in foreign jurisdictions. The legal systems of certain countries, particularly certain developing countries, do not favor the enforcement of patents and other intellectual property protection, particularly those relating to biotechnology, which could make it difficult for us to stop the infringement of our patents or marketing of competing products in violation of our proprietary rights generally. Proceedings to enforce our patent rights in foreign jurisdictions could result in substantial costs and divert our efforts and attention from other aspects of our business, could put our patents at risk of being invalidated or interpreted narrowly and our patent applications at risk of not issuing and could provoke third parties to assert claims against us. We may not prevail in any lawsuits that we initiate and the damages or other remedies awarded, if any, may not be commercially meaningful. Accordingly, our efforts to enforce our intellectual property rights around the world may be inadequate to obtain a significant commercial advantage from the intellectual property that we develop or license and may adversely affect our business.

If our trademarks and trade names are not adequately protected, then we may not be able to build name recognition in our markets of interest and our business may be adversely affected.

Our registered or unregistered trademarks or trade names may be challenged, infringed, circumvented or declared generic or determined to be infringing on other marks. We may not be able to protect our rights to these trademarks and trade names, which we need to build name recognition by potential partners or customers in our markets of interest. Over the long term, if we are unable to establish name recognition based on our trademarks and trade names, then we may not be able to compete effectively and our business may be adversely affected.

Risks Related to Our Common Stock

The trading price of our common stock has been, and is likely to continue to be, volatile, and you might not be able to sell your shares at or above the price you paid.

We completed our initial public offering in December 2014 at an initial price to the public of \$11.00 per share. Subsequently, our common stock has traded as low as \$1.39 per share, and as of March 13, 2018, the closing price per share of our common stock, as reported by The Nasdaq Capital Market, was \$2.80. The realization of any of the risks described in these risk factors or other unforeseen risks could have a dramatic and adverse effect on the market price of our common stock. The trading price of our common stock is likely to continue to be highly volatile and could be subject to wide fluctuations in response to various factors, some of which are beyond our control. These factors include those discussed elsewhere in this "Risk Factors" section and others such as:

- the delay or failure in initiating, enrolling or completing preclinical studies or clinical trials, or unsatisfactory results of these trials;
- announcements about us or about our competitors including clinical trial results, regulatory approvals, or new product candidate introductions and the revenue and growth potential of such new products;
- developments concerning our current or future development partners, licensors or product candidate manufacturers;
- litigation and other developments relating to our patents or other proprietary rights or those of our competitors;
- conditions in the pharmaceutical or biotechnology industries, regulations or concerns related to cell and gene therapies, and the economy as a whole;
- governmental regulation and legislation;
- the recruitment or departure of members of our board of directors, management team or other key personnel;
- changes in our operating results;
- any changes in the financial projections we may provide to the public, our failure to meet these projections, or changes in recommendations by any securities analysts that elect to follow our common stock;
- any change in securities analysts' estimates of our performance, or our failure to meet analysts' expectations;
- the expiration of market standoff or contractual lock-up agreements;
- sales or potential sales of substantial amounts of our common stock; and
- price and volume fluctuations in the overall stock market or resulting from inconsistent trading volume levels of our shares.

In recent months and years, the stock market in general, and the market for pharmaceutical and biotechnological companies in particular, has experienced extreme price and volume fluctuations that have often been unrelated or disproportionate to changes in the operating performance of the companies whose stock is experiencing those price and volume fluctuations. In addition, Brexit or actions taken by the new presidential administration and Congress could adversely affect United States, European or worldwide economic or market conditions and could contribute to instability and volatility in global financial markets. Broad market and industry factors may seriously affect the market price of our common stock, regardless of our actual operating performance.

Our quarterly operating results may fluctuate substantially, which may cause the price of our common stock to fluctuate substantially.

We expect our quarterly operating results to be subject to fluctuations. Our net income or loss and other operating results may be affected by numerous factors, including:

- · any variations in the level of expenses related to our development and expected manufacturing and commercialization of NeoCart;
- derivative instruments recorded at fair value;
- the addition or termination of any clinical trials;
- Further development of future product candidates or post-marketing requirements for NeoCart
- any regulatory or clinical developments affecting NeoCart;
- the nature and terms of any stock-based compensation grants and any intellectual property infringement lawsuits in which we may become
 involved; and
- market acceptance of NeoCart upon FDA approval, if at all, and expectations regarding sales of NeoCart following such approval, if at all.

If our quarterly operating results fall below the expectations of investors or securities analysts, the price of our common stock could decline substantially. Furthermore, any quarterly fluctuations in our operating results may, in turn, cause the price of our stock to fluctuate substantially. We believe that quarterly comparisons of our financial results are not necessarily meaningful and should not be relied upon as an indication of our future performance.

Our stock price may continue to be volatile, and securities class action litigation has often been instituted against companies following periods of volatility of their stock price. Any such litigation, if instituted against us, could result in substantial costs and a diversion of our management's attention and resources.

In the past, following periods of volatility in the overall market and the market price of a particular company's securities, securities class action litigation has often been instituted against these companies. This litigation, if instituted against us, could result in substantial costs and a diversion of our management's attention and resources.

If securities analysts do not publish research or publish unfavorable research about our business, our stock price and trading volume could decline.

The trading market for our common stock will depend in part on the research and reports that securities and industry analysts publish about us or our business. In the event we obtain additional securities or industry analyst coverage, if one or more of the analysts who covers us downgrades our stock or publishes unfavorable research about our business, or if our clinical trials or operating results fail to meet the analysts' expectations, our stock price would likely decline. If one or more of these analysts ceases coverage of our company or fails to publish reports on us regularly, demand for our stock could decrease, which could cause our stock price and trading volume to decline.

Raising additional funds by issuing securities or through licensing or lending arrangements may cause dilution to our existing stockholders, restrict our operations or require us to relinquish proprietary rights.

We will need to raise additional funding in order to gain any regulatory approval of NeoCart, create additional manufacturing capacity and to commercialize NeoCart and to conduct the research and development and clinical and regulatory activities necessary to bring other product candidates to market. To the extent that we raise additional capital by issuing equity securities, the share ownership of existing stockholders will be diluted. Any future debt financing may involve covenants that restrict our operations, including limitations on our ability to incur liens or additional debt, pay dividends, redeem our stock, make certain investments, and engage in certain merger, consolidation, or asset sale transactions. In addition, if we seek funds through arrangements with collaborative partners, these arrangements may require us to relinquish rights to some of our technologies or product candidates or otherwise agree to terms unfavorable to us.

We have never paid and do not intend to pay cash dividends and, consequently, your ability to achieve a return on your investment will depend on appreciation in the price of our common stock.

We have never paid cash dividends on any of our capital stock, and we currently intend to retain future earnings, if any, to fund the development and growth of our business. Therefore, you are not likely to receive any dividends on our common stock for the foreseeable future or at all. Since we do not intend to pay dividends, your ability to receive a return on your investment will depend on any future appreciation in the market value of our common stock. There is no guarantee that our common stock will appreciate or even maintain the price at which you have purchased it.

Our principal stockholders and management own a significant percentage of our stock and will be able to exert significant control over matters subject to stockholder approval.

As of March 13, 2018, our executive officers, directors, holders of more than 5% of our capital stock and their respective affiliates beneficially owned 56% of our outstanding capital stock. These stockholders have the ability to influence us through their ownership position. These stockholders are able to determine all matters requiring stockholder approval. For example, these stockholders are able to control elections of directors, amendments of our organizational documents, or approval of any merger, sale of assets, or other major corporate transaction. This may prevent or discourage unsolicited acquisition proposals or offers for our common stock that you may feel are in your best interest as one of our stockholders.

Substantial future sales of shares by existing stockholders, including pursuant to our equity incentive plans, or the perception that such sales may occur, could cause our stock price to decline.

A small number of institutional investors and private equity funds hold a significant number of shares of our common stock and all of our shares of Series A Convertible Preferred Stock and warrants to purchase our common stock issued in our September 2016 private placement. If these existing stockholders, particularly our directors and executive officers and the venture capital funds affiliated with our current and former directors, sell substantial amounts of our common stock in the public market, or are perceived by the public market as intending to sell substantial amounts of our common stock, the trading price of our common stock could decline.

Some of pre-IPO existing security holders have demand and piggyback rights to require us to register with the SEC up to 4,479,418 shares of our common stock. If we register these shares of common stock, the stockholders would be able to sell those shares freely in the public market, subject to Rule 144 transfer restrictions applicable to affiliates. In November 2016, we registered 26,800,001 shares of common stock for resale by selling stockholders, including 10,737,275 shares of common stock underlying our outstanding Series A Convertible Preferred Stock and 13,466,667 shares of common stock underlying outstanding warrants issued in connection with our September 2016 private placement. The selling stockholders in the private placement are able to freely trade such shares of common stock, subject to Rule 144 transfer restrictions applicable to affiliates. We have registered an additional 3,471,339 shares of our common stock that we may issue under our equity plans. Once we issue these shares, they can be freely sold in the public market upon issuance, contractual lock-up agreements or Rule 144 transfer restrictions applicable to affiliates.

We may not satisfy The Nasdaq Capital Market's requirements for continued listing. If we cannot satisfy these requirements, Nasdaq could delist our common stock.

Our common stock is listed on The Nasdaq Capital Market under the symbol "HSGX". To continue to be listed on Nasdaq, we are required to satisfy a number of conditions. We previously received two letters from Nasdaq, with the first letter in November 2016 notifying us of our failure to maintain a minimum market value of listed securities of \$50,000,000 for the 30 consecutive business days. We subsequently regained compliance with this listing standard in March 2017. The second letter in May 2017 notified us of our failure to maintain a minimum of \$10,000,000 in stockholders' equity as required for companies trading on The Nasdaq Global Market. In response to the second letter, we transferred our securities to The Nasdaq Capital Market in June 2017 to regain compliance with the minimum stockholders' equity requirement.

We cannot assure you that we will be able to satisfy the Nasdaq listing requirements in the future. If we are delisted from Nasdaq, trading in our shares of common stock may be conducted, if available, on the "OTC Bulletin Board Service" or, if available, via another market. In the event of such delisting, an investor would likely find it significantly more difficult to dispose of, or to obtain accurate quotations as to the value of the shares of our common stock, and our ability to raise future capital through the sale of the shares of our common stock or other securities convertible into or exercisable for our common stock could be severely limited. A determination could also then be made that our common stock is a "penny stock" which would require brokers trading in our common stock to adhere to more stringent rules and possibly result in a reduced level of trading. This could have a long-term impact on our ability to raise future capital through the sale of our common stock.

Provisions in our amended and restated certificate of incorporation and amended and restated bylaws and Delaware law might discourage, delay or prevent a change in control of our company or changes in our management and, therefore, depress the market price of our common stock.

Our certificate of incorporation and bylaws contain provisions that could depress the market price of our common stock by acting to discourage, delay or prevent a change in control of our company or changes in our management that the stockholders of our company may deem advantageous. These provisions among other things:

- establish a classified board of directors so that not all members of our board are elected at one time;
- permit the board of directors to establish the number of directors;
- provide that directors may only be removed "for cause";
- require super-majority voting to amend some provisions in our certificate of incorporation and bylaws;
- authorize the issuance of "blank check" preferred stock that our board of directors could use to implement a stockholder rights plan;
- eliminate the ability of our stockholders to call special meetings of stockholders;
- prohibit stockholder action by written consent, which requires all stockholder actions to be taken at a meeting of our stockholders;
- provide that the board of directors is expressly authorized to make, alter or repeal our bylaws; and
- establish advance notice requirements for nominations for election to our board of directors or for proposing matters that can be acted upon by stockholders at annual stockholder meetings.

In addition, Section 203 of the Delaware General Corporation Law may discourage, delay or prevent a change in control of our company. Section 203 imposes certain restrictions on merger, business combinations and other transactions between us and holders of 15% or more of our common stock.

We are an emerging growth company and the extended transition period for complying with new or revised financial accounting standards and reduced disclosure and governance requirements applicable to emerging growth companies could make our common stock less attractive to investors.

We are an emerging growth company. Under the Jumpstart Our Business Startups Act, emerging growth companies can delay adopting new or revised accounting standards until such time as those standards apply to private companies. We plan to avail ourselves of this exemption from new or revised accounting standards and, therefore, we may not be subject to the same new or revised accounting standards as other public companies that are not emerging growth companies.

For as long as we continue to be an emerging growth company, we also intend to take advantage of certain other exemptions from various reporting requirements that are applicable to other public companies, including reduced disclosure obligations regarding executive compensation in our periodic reports and proxy statements, exemptions from the requirements of holding a nonbinding advisory stockholder vote on executive compensation and any golden parachute payments not previously approved, exemption from the requirement of auditor attestation on our internal control over financial reporting and exemption from any requirement that may be adopted by the Public Company Accounting Oversight Board regarding mandatory audit firm rotation or a supplement to the auditor's report providing additional information about the audit and the financial statements (auditor discussion and analysis). If we do, the information that we provide stockholders may be different than what is available with respect to other public companies.

Investors could find our common stock less attractive because we will rely on these exemptions, which may make it more difficult for investors to compare our business with other companies in our industry. If some investors find our common stock less attractive as a result, there may be a less active trading market for our common stock and our stock price may be more volatile. In addition, it may be difficult for us to raise additional capital as and when we need it. If we are unable to do so, our financial condition and results of operations could be materially and adversely affected.

We will remain an emerging growth company until the earliest of: (1) the end of the fiscal year in which the market value of our common stock that is held by non-affiliates exceeds \$700.0 million as of the end of the second fiscal quarter; (2) the end of the fiscal year in which we have total annual gross revenue of \$1.0 billion or more during such fiscal year; (3) the date on which we issue more than \$1.0 billion in non-convertible debt in a three-year period or (4) December 31, 2019, the end of the fiscal year following the fifth anniversary of the completion of our initial public offering.

ITEM 1B. UNRESOLVED STAFF COMMENTS

Not applicable.

ITEM 2. PROPERTIES

Our corporate headquarters are currently located in Waltham, Massachusetts, for which we have a lease until December 2024, renewable for one five-year term. We lease approximately 25,472 square feet of office, manufacturing and laboratory space, including 5,700 square feet of cGMP clean room space that is outfitted for NeoCart manufacturing. This facility also houses our quality staff, including quality control testing, necessary to support NeoCart manufacturing. The Waltham facility is expected to be adequate for a potential initial commercial launch of NeoCart in the second half of 2019.

Additionally, we lease approximately 16,601 square feet of laboratory and manufacturing space, along with related office space, in Lexington, Massachusetts. The term of the Lexington lease expires on October 1, 2022 and can be extended for one five-year period thereafter. This facility includes clean room space that will be utilized for production of our CT3 adhesive components, our collagen scaffold and the collagen raw material used to produce the scaffold and components of the CT3 adhesive. This facility also includes necessary space for quality operations, including necessary quality control testing.

Management believes that the leased facilities are suitable and adequate to meet our anticipated near-term needs.

ITEM 3. LEGAL PROCEEDINGS

From time to time, we may become subject to legal proceedings, claims and litigation arising in the ordinary course of business. We currently are not a party to any threatened or pending litigation and do not have contingency reserves established for any litigation liabilities. However, third parties might allege that we are infringing their patent rights or that we are otherwise violating their intellectual property rights, including trade names and trademarks. Such third parties may resort to litigation. We accrue contingent liabilities when it is probable that future expenditures will be made and such expenditures can be reasonably estimated.

ITEM 4. MINE SAFETY DISCLOSURES

Not applicable.

PART II

ITEM 5. MARKET FOR REGISTRANT'S COMMON EQUITY, RELATED SHAREHOLDER MATTERS AND ISSUER PURCHASES OF EQUITY SECURITIES

Our common stock has been trading on The Nasdaq Capital Market or The Nasdaq Global Market under the symbol "HSGX" since our initial public offering in December 2014. Prior to that time, there was no established public trading market for our common stock. The following table sets forth, for the periods indicated, the range of high and low sale prices of our common stock as reported by The Nasdaq Capital Market (or The Nasdaq Global Market where our common stock traded from the date of our initial public offering until May 2017 when we switched to The Nasdaq Capital Market).

Year ending December 31, 2016		High	Low	
First Quarter:	\$	3.60	\$	1.95
Second Quarter:		2.75		1.39
Third Quarter:		4.47		1.6
Fourth Quarter:		3.56		1.58
Year ending December 31, 2017		High		Low
First Quarter:	\$	2.24	\$	1.45
Second Quarter:		1.89		1.59
Third Quarter:		2.19		1.60
Fourth Quarter:		2.37		1.72

Holders

As of March 14, 2018, there were [12] holders of record of our common stock. The number of holders of record of our common stock does not reflect the number of beneficial holders whose shares are held by depositors, brokers or other nominees.

Dividends

We have not declared or paid any cash dividends on our common stock since our inception. We do not plan to pay dividends in the foreseeable future. Under our credit facility, we have agreed not to pay any dividends so long as it has any outstanding obligations thereunder. We currently intend to retain earnings, if any, to finance our growth. Consequently, stockholders will need to sell shares of our common stock to realize a return on their investment, if any.

Securities Authorized for Issuance under Equity Incentive Plans

Information regarding securities authorized for issuance under equity incentive plans will be contained in our Proxy Statement for the 2018 Annual Meeting of Stockholders to be filed with the SEC within 120 days after the end of the fiscal year ended December 31, 2017, under the captions "Equity Compensation Plan Information" and "Security Ownership of Certain Beneficial Owners and Management" and is incorporated herein by reference pursuant to General Instruction G(3) to Form 10-K.

ITEM 6. SELECTED CONSOLIDATED FINANCIAL DATA

As a smaller reporting company, we are not required to provide this information.

ITEM 7. MANAGEMENT'S DISCUSSION AND ANALYSIS OF FINANCIAL CONDITION AND RESULTS OF OPERATIONS

The following discussion and analysis should be read in conjunction with our audited annual consolidated financial statements and the related notes that appear elsewhere in this annual report on Form 10-K. This discussion contains forward-looking statements reflecting our current expectations that involve risks and uncertainties. Actual results may differ materially from those discussed in these forward-looking statements due to a number of factors, including those set forth in the section entitled "Risk Factors" and elsewhere in this annual report on Form 10-K. For further information regarding forward-looking statements, please refer to the "Special Note Regarding Forward-Looking Statements" at the beginning of Part I of this annual report on Form 10-K.

Overview

We are a leader in the development of restorative cell therapies (RCTs). We use the term RCT to refer to a new class of products we are developing that are designed to offer patients rapid-onset pain relief and restored function through the repair of damaged or worn tissue. Our lead investigational product, NeoCart, is an innovative cell therapy that utilizes various aspects of our RCT technology platform to treat tissue injury in the field of orthopedics, specifically cartilage damage in the knee. NeoCart is designed to rebuild a patient's own knee cartilage to treat pain at the source, improve function and potentially prevent a patient's progression to osteoarthritis (OA). We have designed NeoCart to perform like articular hyaline cartilage at the time of treatment with the objective of providing patients with an accelerated recovery as compared to other alternatives, including microfracture, the current standard of care used to treat knee cartilage damage. NeoCart is one of the most rigorously studied restorative cell therapies for orthopedic use and is currently in a 249 patient, Phase 3 clinical trial. Patient enrollment in this trial is complete with top-line, one-year superiority data expected in the third quarter of 2018, with a potential Biologics License Application (BLA) submission expected in the third quarter of 2018.

In December 2017, we entered into a license agreement with MEDINET Co., Ltd. (MEDINET) for the development and commercialization of NeoCart in Japan for the replacement or repair of damaged, worn or defective cartilage. Pursuant to the terms of the license agreement, we received a non-refundable, upfront payment of \$10.0 million and are eligible to receive up to an additional \$76.9 million in milestones, plus a transfer price for clinical and commercial supply and royalties, consisting of:

- potential regulatory and development milestone payments of up to an aggregate of \$10.5 million;
- sales-dependent milestones of up to an aggregate of \$66.4 million; and
- tiered royalties on net sales of NeoCart in Japan;

In return for such consideration, MEDINET gained exclusive commercialization rights to NeoCart in Japan. We intend to explore additional opportunities to license the rights to NeoCart in other territories outside the United States, where advanced regenerative medicine regulatory pathways may exist and appropriate market need is identified.

NeoCart is based on our RCT technology platform, which we believe has the potential to be used for a broad range of additional therapeutic indications and combines expertise in the following areas:

- Cell therapy and processing: the handling of tissue biopsies and the extraction, isolation and expansion of the cells;
- Biomaterials and Scaffold: three-dimensional biomaterials structures that enable the proper delivery, distribution and organization of cells in their natural environment to support tissue formation;
- · Tissue engineering: the use of a combination of cells, engineering and biomaterials to improve or restore biological functions; and
- Bioadhesives: natural, biocompatible materials that act as adhesives for biological tissue and allow for natural cell and tissue infiltration and integration with native cells.

We have devoted substantially all of our resources to the development of our RCT platform, the preclinical and clinical advancement of our product candidates, the creation and protection of related intellectual property and the provision of general and administrative support for these operations. We have funded our operations primarily through the private placement of preferred stock and convertible promissory notes, commercial bank debt, the proceeds from the sale of equity in our December 2014 initial public offering, a subsequent private placement of common and preferred stock in 2016, a registered direct offering of our common stock in January 2018 and our collaboration with MEDINET in December 2017.

We have never been profitable and incurred net losses in each year since inception. Our accumulated deficit was \$208.2 million as of December 31, 2017. Substantially all of our net losses resulted from costs incurred in connection with our research and development programs and from general and administrative costs associated with our operations. Our net losses may fluctuate significantly from quarter to quarter and year to year. We expect to continue to incur significant expenses and operating losses in connection with our ongoing activities as we:

- continue scale up and improvement of our manufacturing processes;
- complete the transition of our manufacturing technology transfer;
- seek regulatory approvals and reimbursement from payors for NeoCart or any other product candidates that successfully complete clinical trials:
- prepare to commercialize NeoCart, if approved;
- seek to gain adequate reimbursement for NeoCart from third-party payors and insurers, if approved;
- continue our research and development efforts;
- conduct clinical trials of our future product candidates;
- manufacture preclinical study and clinical trial materials;
- hire additional clinical, quality control and technical personnel to conduct any future clinical trials;
- hire additional scientific personnel to support our product development efforts;
- maintain, expand and protect our intellectual property portfolio;
- implement operational, financial and management systems associated with the potential commercialization of NeoCart, if approved; and
- hire additional general and administrative personnel to operate as a public company.

We do not expect to generate any future revenue from product sales until we successfully complete development and obtain regulatory approval for NeoCart or any other product candidates we may develop, which we expect will take a number of years. If we obtain regulatory approval for any of our product candidates, we expect to incur significant commercialization expenses related to product sales, marketing, manufacturing and distribution. Accordingly, we will seek to fund our operations through public or private equity or debt financings or other sources. However, we may be unable to raise additional funds or enter into such other arrangements when needed on favorable terms or at all. Our failure to raise capital or enter into such other arrangements when needed would have a negative impact on our financial condition and ability to develop our product candidates.

Financial Operations Overview

We conduct operations in two geographic regions: Histogenics Corporation, a Delaware corporation, at our facilities in Waltham and Lexington, Massachusetts, and ProChon Biotech Ltd. (ProChon) in Tel Aviv, Israel. We own 100% of the voting shares of ProChon. As the nature of the products, customers and methods to distribute products are the same and the nature of the regulatory environment, the production processes and historical and estimated future margins are similar, the two operations have been aggregated into one reporting segment.

In May 2011, we acquired ProChon, a privately held biotechnology company focused on modulating the fibroblast growth factor system to enable it to create more effective solutions for tissue regeneration. The ProChon acquisition was accounted for as a business combination and the results of operations of ProChon have been included in our consolidated statements of operations since May 2011.

In September 2016, we completed a private placement (the Private Placement) where we issued 2,596,059 shares of our common stock at a per share price of \$2.25 and 24,158.8693 shares of our newly-created Series A Convertible Preferred Stock, which shares of preferred stock are convertible into approximately 10,737,275 shares of common stock. The Series A Convertible Preferred Stock became convertible into shares of our common stock following approval of the private placement by our stockholders in the fourth quarter of 2016. The net proceeds after deduction of placement agent fees and other transaction-related expenses were \$27.6 million. As part of the Private Placement, the investors received warrants to purchase up to 13,333,334 shares of our common stock at an exercise price of \$2.25 per share. The warrants include a cashless-exercise feature that may be exercised solely in the event there is no effective registration statement registering, or no current prospectus available for, the resale of the shares of common stock underlying the warrants as of the six-month anniversary of the closing of the Private Placement. The warrants became exercisable following approval of the Private Placement by our stockholders in the fourth quarter of 2016 and expire five years after the date of such stockholder approval.

The consolidated financial statements and the following information include the accounts of Histogenics, ProChon and Histogenics Securities Corporation. All intercompany accounts and transactions have been eliminated in consolidation.

Revenue

We did not generate any revenue in 2017 or 2016 and do not expect to generate any revenue from product sales in the future until we have successfully completed the development of NeoCart and received approval from the FDA to market NeoCart or any future product candidates. However, we expect to generate collaboration revenue starting in 2018 from our license agreement with MEDINET entered into in December 2017.

Research and Development Expenses

Research and development expenses consist of development costs associated with our RCT platform and development programs. These costs are expensed as incurred and include:

- compensation and employee-related costs;
- costs incurred under clinical trial agreements with investigative sites;
- costs to acquire, develop and manufacture preclinical study and clinical trial materials;
- costs associated with conducting our preclinical, clinical and regulatory activities, including fees paid to third-party professional consultants and service providers;
- costs for laboratory supplies and laboratory equipment;
- charges associated with the achievement of certain preclinical and financial milestones pursuant to our licenses for our bioadhesive, and our tissue engineering processor; and
- facilities, depreciation and other expenses including allocated expenses for rent and maintenance of facilities.

We plan to increase our research and development expenses for the foreseeable future as we continue the development of our RCT platform and our initial therapeutic product candidate. Our current planned research and development activities include the following:

- continuing the NeoCart Phase 3 clinical trial and preparing the BLA to the FDA, subject to positive Phase 3 data;
- completing the manufacturing technology transfer;
- leveraging our RCT technology platform to expand into additional therapeutic applications; and
- expanding and protecting our intellectual property platform.

We cannot determine with certainty the timing and costs of initiation, the duration and the completion of current or future preclinical studies and clinical trials of our product candidates. At this time, due to the inherently unpredictable nature of preclinical and clinical development, we are unable to estimate with any certainty the costs we will incur and the timelines we will require in the continued development of our product candidates, including NeoCart. Clinical and preclinical development timelines, the probability of success and related development costs can differ materially from expectations. In addition, we cannot forecast which product candidates may be subject to future collaborations, when such arrangements will be secured, if at all, and to what degree such arrangements would affect our development plans and capital requirements.

We do not track research and development expenses by product. We do not allocate general equipment and supply costs, facilities, depreciation and other miscellaneous expenses to specific products as these expenses are deployed across all of our products.

General and Administrative Expenses

General and administrative expenses consist primarily of salaries and employee-related costs, including stock-based compensation and travel expenses for our employees in the executive, finance, sales and marketing, and human resource functions. Other general and administrative expenses include facility-related costs, professional fees for accounting, legal services and directors, consulting expenses and expenses associated with obtaining and maintaining patents.

We anticipate that our general and administrative expenses will increase in the future to support the continued research and development and potential commercialization of NeoCart and any other product development programs as well as to maintain compliance with SEC requirements and related costs associated with being a public company.

Total Other Income (Expense), Net

Total other income (expense), net consists primarily of warrant expense for fees paid in our Private Placement; interest income earned on cash, cash equivalents and marketable securities; interest expense on our equipment loan; and changes in liabilities that are held at fair value.

Critical Accounting Policies and Significant Judgments and Estimates

Our management's discussion and analysis of our consolidated financial condition and results of operations are based on our consolidated financial statements, which have been prepared in accordance with U.S. generally accepted accounting principles. The preparation of these consolidated financial statements requires us to make estimates and judgments that affect the reported amounts of assets, liabilities, revenue and expenses and the disclosure of contingent assets and liabilities in our consolidated financial statements. On an ongoing basis, we evaluate our estimates and judgments, including those related to accrued expenses and stock-based compensation and the fair value of the warrants issued in connection with our 2016 Private Placement. We base our estimates on historical experience, known trends and events, and various other factors that are believed to be reasonable under the circumstances, the results of which form the basis for making judgments about the carrying values of assets and liabilities that are not readily apparent from other sources. Actual results may differ from these estimates under different assumptions or conditions.

While our significant accounting policies are described in more detail in the notes to our consolidated financial statements appearing elsewhere in this annual report on Form 10-K, we believe the following accounting policies to be most critical to the significant judgments and estimates used in the preparation of our consolidated financial statements.

Revenue Recognition

In May 2014, the Financial Accounting Standards Board (the FASB) issued a new standard related to revenue recognition, Accounting Standards Updated (ASU) No. 2014-09, Revenue from Contracts with Customers. This new accounting standard will replace most current U.S. GAAP guidance on this topic and eliminate most industry-

specific guidance. It provides a unified model to determine when and how revenue is recognized. The core principle is that an entity should recognize revenue to depict the transfer of promised goods or services to customers in an amount that reflects the consideration for which the entity expects to be entitled in exchange for those goods or services. Entities may adopt the new standard either retrospectively to all periods presented in the financial statements (the full retrospective method) or as a cumulative-effect adjustment as of the date of adoption (modified retrospective method) in the year of adoption without applying to comparative years' financial statements. Further, in August 2015, the FASB issued ASU No. 2015-14, Revenue from Contracts with Customers: Deferral of the Effective Date, to defer the effective adoption date by one year to December 15, 2017 for annual reporting periods beginning after that date and permitted early adoption of the standard, but not before fiscal years beginning after the original effective date of December 15, 2016. We elected to early adopt the guidance in 2017 using the modified retrospective method.

Revenue is recognized when, or as, performance obligations are satisfied, which occurs when control of the promised products or services is transferred to customers. Revenue is measured as the amount of consideration we expect to receive in exchange for transferring products or services to a customer ("transaction price"). To the extent that the transaction price includes variable consideration, we estimate the amount of variable consideration that should be included in the transaction price utilizing the most likely amount method. Variable consideration is included in the transaction price if, in our judgment, it is probable that a significant future reversal of cumulative revenue under the contract will not occur. Estimates of variable consideration and determination of whether to include estimated amounts in the transaction price are based largely on an assessment of our anticipated performance and all information (historical, current and forecasted) that is reasonably available.

If the contract contains a single performance obligation, the entire transaction price is allocated to the single performance obligation. Contracts that contain multiple performance obligations require an allocation of the transaction price to each performance obligation based on a relative standalone selling price basis unless the transaction price is variable and meets the criteria to be allocated entirely to a performance obligation or to a distinct service that forms part of a single performance obligation. Our revenues are generated primarily through collaborative research, development and commercialization agreements. The terms of these agreements may contain multiple promises which may include: (i) licenses to our technology; (ii) services related to the transfer and update of know-how; and (iii) manufacturing supply services. Payments to the us under these arrangements typically include one or more of the following: non-refundable upfront license fees; milestone payments; royalties on future product sale; and fees for manufacturing supply services. None of our contracts as of December 31, 2017 contained a significant financing component.

We assess the promises to determine if they are distinct performance obligations. Once the performance obligations are determined, the transaction price is allocated based on a relative standalone selling price basis. Milestone payments and royalties are typically considered variable consideration at the outset of the contract and are recognized in the transaction price either upon occurrence or when the constraint of a probable reversal is no longer applicable.

Collaboration Revenue

While no revenue has been recognized as of December 31, 2017, we expect to generate revenue through collaboration and license agreements with strategic partners for the development and commercialization of product candidates. The collaboration and license agreements are within the scope of Accounting Standards Codification (ASC) 606 Revenue from Contracts with Customers.

In determining the appropriate amount of revenue to be recognized as we fulfill our obligations under the agreements, we perform the following steps: (i) identification of the promised goods or services in the contract; (ii) determination of whether the promised goods or services are performance obligations including whether they are distinct in the context of the contract; (iii) measurement of the transaction price, including the constraint on variable consideration; (iv) allocation of the transaction price to the performance obligations; and (v) recognition of revenue when (or as) we satisfy each performance obligation. As part of the accounting for the arrangement, we must develop assumptions that require judgment to determine the stand-alone selling price for each performance obligation identified in the contract. We use key assumptions to determine the stand-alone selling price, which may include market conditions, reimbursement rates for personnel costs, development timelines and probabilities of regulatory success.

Licenses of intellectual property: If the license to our intellectual property is determined to be distinct from the other performance obligations identified in the arrangement, we recognize revenues from non-refundable, up-front fees allocated to the license when the license is transferred to the customer and the customer is able to use and benefit from the license. For licenses that are bundled with other promises, we utilize judgment to assess the nature of the combined performance obligation to determine whether the combined performance obligation is satisfied over time or at a point in time and, if over time, the appropriate method of measuring progress for purposes of recognizing revenue from non-refundable, up-front fees. We evaluate the measure of progress each reporting period and, if necessary, adjust the measure of performance and related revenue recognition.

Manufacturing Supply Services: If the promise to supply products for clinical and/or commercial development are determined to be distinct from the other performance obligations identified in the arrangement, we recognize revenues from the fees allocated to the supply when or as the supply is transferred to the customer, generally upon delivery to the customer. If the promise to supply products for clinical and/or commercial development are not determined to be distinct from the other performance obligations identified in the arrangement, we utilize judgement to assess the nature of the combined performance obligation to determine whether the combined performance obligation is satisfied over time or at a point in time and, if over time, the appropriate method of measuring progress for purposes of recognizing revenue, including amounts from non-refundable, up-front fees. We evaluate the measure of progress each reporting period and, if necessary, adjust the measure of performance and related revenue recognition.

Milestone Payments: At the inception of each arrangement that includes developmental and regulatory milestone payments, we evaluate whether the achievement of each milestone specifically relates to our effort to satisfy a performance obligation or transfer a distinct good or service within a performance obligation. If the achievement of a milestone is considered a direct result of our efforts to satisfy a performance obligation or transfer a distinct good or service and the receipt of the payment is based upon the achievement of the milestone, the associated milestone value is allocated to that distinct good or service and revenue is recognized in the period in which the milestone is achieved. If the milestone payment is not specifically related to our effort to satisfy a performance obligation or transfer a distinct good or service, we evaluate the milestone to determine whether the milestone is considered probable of being reached and estimate the amount to be included in the transaction price using either the most likely amount or the expected value method. If it is probable that a significant revenue reversal would not occur, the associated milestone value is included in the transaction price to be allocated. At the end of each subsequent reporting period, we re-evaluate the probability of achievement of such development milestones and any related constraint, and if necessary, adjust our estimate of the overall allocation. Any such adjustments are recorded on a cumulative catch-up basis, which would affect license, collaboration and other revenues and earnings in the period of adjustment.

Royalties: For arrangements that include sales-based or usage-based royalties, including milestone payments based on the level of sales, and the license is deemed to be the predominant item to which the royalties relate, we will recognize revenue at the later of: (i) when the related sales occur; or (ii) when the performance obligation to which some or all of the royalty has been allocated has been satisfied (or partially satisfied).

Income Taxes

We utilize the asset and liability method of accounting for income taxes. Under this method, deferred tax assets and liabilities are determined based on the difference between the financial statement carrying amounts and tax basis of assets and liabilities using enacted tax rates in effect for years in which temporary differences are expected to reverse. We provide a valuation allowance when it is more likely than not that deferred tax assets will not be realized. We recognize the benefit of an uncertain tax position that has been taken or we expect to take on income tax returns if such tax position is more likely than not to be sustained.

We follow the authoritative guidance regarding accounting for uncertainty in income taxes, which prescribes a recognition threshold and measurement attribute for the financial statement recognition and measurement of a tax position taken or expected to be taken in a tax return. These unrecognized tax benefits relate primarily to issues related to the timing of certain income and deductions for federal income tax purposes. We apply a variety of methodologies in making these estimates which include advice and studies performed by independent subject matter

experts, evaluation of public actions taken by the U.S. Internal Revenue Service and other taxing authorities, as well as our own industry experience. We provide estimates for unrecognized tax benefits which may be subject to material adjustments until matters are resolved with taxing authorities or statutes expire. If our estimates are not representative of actual outcomes, our results of operations could be materially impacted.

We continue to maintain a valuation allowance against our deferred tax assets due to our assessment that their realization is not certain. We periodically evaluate the likelihood of the realization of deferred tax assets and reduce the carrying amounts of these deferred tax assets by a valuation allowance to the extent we believe a portion will not be realized. We consider many factors when assessing the likelihood of future realization of deferred tax assets, including our recent cumulative earnings experience by taxing jurisdiction, expectations of future taxable income, carryforward periods available to us for tax reporting purposes, various income tax strategies and other relevant factors. Significant judgment is required in making this assessment and, to the extent future expectations change, we would assess the recoverability of our deferred tax assets at that time. If we determine that the deferred tax assets become realizable in a future period, we would record material adjustments to income tax expense that period.

TAX REFORM

On December 22, 2017, the Tax Cuts and Jobs Act (the TCJA) was signed into United States law. The TCJA includes a number of changes to existing tax law, including, among other things, a permanent reduction in the federal corporate income tax rate from 34% to 21%, effective as of January 1, 2018, as well as limitation of the deduction for net operating losses to 80% of annual taxable income and elimination of net operating loss carrybacks, in each case, for losses arising in taxable years beginning after December 31, 2017 (though any such net operating losses may be carried forward indefinitely). The tax rate change resulted in (i) a reduction in the gross amount of our deferred tax assets recorded as of December 31, 2017, without an impact on the net amount of its deferred tax assets, which are recorded with a full valuation allowance, and (ii) no income tax expense or benefit being recognized as of the enactment date of the TCJA. The staff of the Securities and Exchange Commission issued Staff Accounting Bulletin No. 118 to address the application of U.S. GAAP in situations when a registrant does not have the necessary information available, prepared or analyzed (including computations) in reasonable detail to complete the accounting for certain income tax effects of the TCJA. In connection with the analysis of the impact of the TCJA, we remeasured its deferred tax assets and liabilities based on the rates at which they are expected to reverse in the future, which is generally 21% for federal tax purposes. The remeasurement of our deferred tax assets and liabilities was offset by a change in the valuation allowance. Treasury is expected to issue guidance which clarifies provisions of TCJA. Additionally, state taxing agencies may issue guidance in application of the Act. The provisional amount of zero recorded as of December 31, 2017 may change as a result of additional guidance issued by one or more taxing authority.

Uncertain Income Tax Positions

We record uncertain tax positions on the basis of a two-step process whereby (1) we determine whether it is more likely than not that the tax positions will be sustained on the basis of the technical merits of the positions and (2) for those tax positions that meet the more-likely-than-not recognition threshold, we recognize the largest amount of tax benefit that is more than 50% likely to be realized upon ultimate settlement with the related tax authority. We recognize interest and penalties related to unrecognized tax benefits within income tax expense. Any accrued interest and penalties are included within the related tax liability. A reconciliation of the beginning and ending pre-tax amounts of uncertain tax positions is as follows:

	 Tax Positions
	(in thousands)
Balance at December 31, 2015	\$ (687)
Reductions based on tax positions related to the period	125
Balance at December 31, 2016	(562)
Reductions based on tax positions related to the period	123
Federal rate revision	136
Balance at December 31, 2017	\$ (303)

The uncertain tax positions giving rise to the unrecognized tax benefits of \$0.3 million at December 31, 2017 relate to the timing of certain income and deductions for federal income tax purposes. The reversal of unrecognized tax benefits would not have any impact on the effective tax rate in future periods and are not expected to create cash tax liability upon settlement due to our ability to utilize both pre-change and post-change NOLs to offset their impact.

Accrued Expenses

As part of the process of preparing our consolidated financial statements, we are required to estimate our accrued expenses. This process involves reviewing open contracts and purchase orders, communicating with our personnel to identify services that have been performed on our behalf and estimating the level of service performed and the associated cost incurred for the service when we have not yet been invoiced or otherwise notified of the actual cost. The majority of our service providers invoice us monthly in arrears for services performed or when contractual milestones are met. We make estimates of our accrued expenses as of each balance sheet date in our consolidated financial statements based on facts and circumstances known to us at that time. We periodically confirm the accuracy of our estimates with the service providers and make adjustments if necessary. Examples of estimated accrued research and development expenses include fees payable to:

- clinical research organizations and investigative sites in connection with clinical trials;
- vendors in connection with preclinical development activities;
- · vendors related to product manufacturing, development, and distribution of clinical materials; and
- professional service fees for consulting and related services.

We base our expense accruals related to clinical trials on our estimates of the services received and efforts expended pursuant to our contract arrangements. The financial terms of these agreements are subject to negotiation, vary from contract to contract and may result in uneven payment flows and expense recognition. Payments under some of these contracts depend on factors such as the successful enrollment of patients and the completion of clinical trial milestones. In accruing service fees, we estimate the time period over which services will be performed and the level of effort to be expended in each period. If the actual timing of the performance of services or the level of effort varies from our estimate, we adjust the accrual or prepaid accordingly. Our understanding of the status and timing of services performed relative to the actual status and timing of services performed may vary and may result in our reporting changes in estimates in any particular period.

Although we do not expect our estimates to be materially different from amounts actually incurred, if our estimates of the status and timing of services performed differs from the actual status and timing of services performed, we may report amounts that are too high or too low in any particular period. To date, there have been no material differences from our estimates to the amount actually incurred.

Impairment of Long-Lived Assets

Long-lived assets consist primarily of property and equipment. We test long-lived assets for impairment at year end or whenever events or circumstances present an indication of impairment. If the sum of expected future cash flows (undiscounted and without interest charges) of the long-lived assets is less than the carrying amount of such assets, an impairment loss would be recognized in earnings. The long-lived asset would be written down to the estimated fair value, calculated based on the present value of expected future cash flows. While our current negative cash flows are indicators of impairment, we believe that future cash flows to be received support the carrying value of our long-lived assets.

Impairment of Intangible Assets

We test intangible assets for impairment at year end or whenever events or circumstances present an indication of impairment. If the sum of expected future cash flows (undiscounted and without interest charges) of the intangible assets is less than the carrying amount of such assets, an impairment loss would be recognized in earnings in "impairment of goodwill and intangible assets." The intangible assets would be written down to the estimated fair value, calculated based on the present value of expected future cash flows. Our intangible assets consisted of in-process research and development (IPR&D) obtained through the acquisition of ProChon and the AT Grade license. For year ended December 31, 2016, we deemed the value of the IPR&D to be zero as we have no plans to advance the technology or use it in any future clinical development activities. The result was a write-off of \$0.2 million at December 31, 2016. IPR&D is now fully impaired.

Financial Instruments Indexed to and Potentially Settled in the Our Common Stock

We evaluate all financial instruments issued in connection with its equity offerings when determining the proper accounting treatment for such instruments in our financial statements. We consider a number of generally accepted accounting principles under U.S. GAAP to determine such treatment and evaluates the features of the instrument to determine the appropriate accounting treatment. We utilize the Probability Weighted Expected Return Method (PWERM), Option Pricing Model (OM) or other appropriate methods to determine the fair value of its derivative financial instruments such as the warrant liability. For financial instruments indexed to and potentially settled in our common stock that are determined to be classified as liabilities on the consolidated balance sheet, changes in fair value are recorded as a gain or loss in our consolidated statement of operations with the corresponding amount recorded as an adjustment to the liability on its consolidated balance sheet.

Stock-Based Compensation

We account for grants of stock options and restricted stock based on their grant date fair value and recognize compensation expense over their vesting period. We estimate the fair value of stock options as of the date of grant using the Black-Scholes option pricing model and, if issued, restricted stock based on the fair value of the underlying common stock as determined by management or the value of the services provided, whichever is more readily determinable.

Stock-based compensation expense represents the cost of the grant date fair value of employee stock option grants recognized over the requisite service period of the awards (usually the vesting period) on a straight-line basis, net of estimated forfeitures. The expense is adjusted for actual forfeitures at year end. Stock-based compensation expense recognized in the financial statements is based on awards that are ultimately expected to vest.

The Black-Scholes option pricing model requires us to make certain assumptions and estimates concerning our stock price volatility, the rate of return of risk-free investments, the expected term of the awards, and our anticipated dividends. We utilize the volatility from an analysis of peer group companies used in the Black-Scholes model, as we do not believe we have sufficient historical data to support this assumption.

We account for stock options and restricted stock awards to non-employees using the fair value approach. Stock options and restricted stock awards granted to non-employees are subject to periodic revaluation over their vesting terms.

Other Company Information

JOBS Act

On April 5, 2012, the Jumpstart Our Business Startups Act (JOBS Act) was enacted. Section 107 of the JOBS Act permits an "emerging growth company" to delay the adoption of new or revised accounting standards until those standards would otherwise apply to private companies. We plan to avail ourselves of this exemption from new or revised accounting standards and, therefore, we may not be subject to the same new or revised accounting standards as other public companies that are not emerging growth companies.

For so long as we are an "emerging growth company," we intend to rely on exemptions relating to: (1) providing an auditor's attestation report on our system of internal control over financial reporting pursuant to Section 404(b) of the Sarbanes-Oxley Act and (2) complying with any requirement that may be adopted by the Public Company Accounting Oversight Board regarding mandatory audit firm rotation or a supplement to the auditor's report providing additional information about the audit and the financial statements, known as the auditor discussion and analysis. We will remain an emerging growth company until the earliest of (a) the last day of the fiscal year in which we have total annual gross revenue of \$1.0 billion or more, (b) December 31, 2019, the last day of our fiscal year following the fifth anniversary of the date of the completion of our initial public offering, (c) the date on which we have issued more than \$1.0 billion in non-convertible debt during the previous three years and (d) the date on which we are deemed to be a large accelerated filer under the rules of the SEC.

Net Operating Loss Carryforwards

Utilization of the net operating loss (NOL) and research and development credit carryforwards may be subject to a substantial annual limitation due to ownership change limitations that have occurred or that could occur in the future, as required by Section 382 and 383 of the Internal Revenue Code (Code), as well as similar state and foreign provisions. These ownership changes may limit the amount of NOL and research and development credit carryforwards that can be utilized annually to offset future taxable income and tax, respectively. In general, an "ownership change" as defined by Section 382 of the Code results from a transaction or series of transactions over a three-year period resulting in an ownership change of more than 50% of the outstanding stock of a company by certain stockholders. We have completed a study to assess whether an ownership change has occurred or whether there have been multiple ownership changes since our formation. The results of this study indicated we experienced ownership changes, as defined by Section 382 of the Code, in each of 2006, 2011, 2012, 2013, and 2016. We have not recorded \$52.9 million of NOLs that as a result of the 2016 ownership change will expire unused.

As of December 31, 2017, and 2016, we had U.S. federal NOL carryforwards of \$43.9 million and \$24.5 million respectively, which may be available to offset future income tax liabilities and expire at various dates through 2037. As of December 31, 2017, and 2016, we also had U.S. state NOL carryforwards of \$43.6 million and \$24.3 million, respectively, which may be available to offset future income tax liabilities and expire at various dates through 2037. At December 31, 2017 and 2016, we also had \$26.3 million and \$26.1 million, respectively, of foreign NOL carryforwards which may be available to offset future income tax liabilities, which carryforwards do not expire.

As of December 31, 2017, we have provided a full valuation allowance for deferred tax assets.

Recent Accounting Pronouncements

In July 2017, the FASB issued ASU No. 2017-11, Earnings Per Share (Topic 260): Distinguishing Liabilities from Equity (Topic 480); Derivatives and Hedging (Topic 815): (PART I) Accounting for certain financial instruments with down round features. This update addresses the complexity of accounting for certain financial instruments with down round features. The guidance is effective for fiscal years, and interim periods within those fiscal years, beginning after December 15, 2018. We have concluded that this guidance has no impact on the presentation of our results of operations, financial position and disclosures.

In March 2016, the FASB issued ASU No. 2016-09, Compensation-Stock Compensation (Topic 718): Improvements to Employee Shared-Based Payment Accounting. This standard provides guidance on accounting for employee share-based payments. This guidance addresses several aspects of the accounting for share-based payment award transactions, including: (a) income tax consequences; (b) classification of awards as either equity or liabilities; and (c) classification on the statement of cash flows. This standard will be effective for fiscal years beginning after December 15, 2016, including interim periods within those fiscal years. We have concluded that this guidance has no material impact on the presentation of our results of operations, financial position and disclosures.

In August 2014, the FASB issued ASU No. 2014-15, Presentation of Financial Statements—Going Concern (Subtopic 2015-40): Disclosure of Uncertainties about an Entity's Ability to Continue as a Going Concern. This guidance addresses management's responsibility in evaluating whether there is substantial doubt about a company's ability to continue as a going concern and to provide related footnote disclosures. The guidance is effective for fiscal years ending after December 15, 2016 and for interim periods within those fiscal years. We adopted this guidance in the fourth quarter of 2016 and made the relevant disclosures in the consolidated financial statements and related footnotes.

In May 2014, the FASB issued ASU No. 2014-09, Revenue from Contracts with Customers (Topic 606), which requires an entity to recognize the amount of revenue to which it expects to be entitled for the transfer of promised goods or services to customers. In the fourth quarter of 2017, we early adopted ASC 606 and this standard applies to all contracts with customers, except for contracts that are within the scope of other standards, such as leases, insurance, collaboration arrangements and financial instruments. We had only one revenue arrangement as of the adoption date. Topic 606 requires an entity to recognize the amount of revenue to which it expects to be entitled for the transfer of promised goods or services to customers. Topic 606 provides a five-step model for determining revenue recognition for arrangements that are within the scope of the standard: (i) identify the contract(s) with a customer; (ii) identify the performance obligations in the contract; (iii) determine the transaction price; (iv) allocate the transaction price to the performance obligations in the contract; and (v) recognize revenue when (or as) the entity satisfies a performance obligation. We only apply the five-step model to contracts when it is probable that the entity will collect the consideration it is entitled to in exchange for the goods or services it transfers to the customer. At contract inception, once the contract is determined to be within the scope of Topic 606, we assess the goods or services promised within each contract, determine those that are performance obligations and assess whether each promised good or service is distinct. We then recognize as revenue the amount of the transaction price that is allocated to the respective performance obligation when (or as) the performance obligation is satisfied. For a complete discussion of accounting for revenues, see Note 2. Revenue Recognition.

In May 2017, the FASB issued ASU No. 2017-09, Compensation-Stock Compensation (Topic 718): Scope of Modification Accounting. This standard provides guidance on changes to the terms or conditions of a share based payment award that requires an entity to apply modification accounting. The guidance is effective for annual periods beginning after December 15, 2017, and for interim periods and annual periods thereafter. We are currently evaluating the impact that the adoption of this guidance will have on our consolidated financial statements and related disclosures.

In November 2016, the FASB issued guidance that requires restricted cash and restricted cash equivalents be included with cash and cash equivalents when reconciling the total beginning and ending amounts for the periods shown on the statement of cash flows. The new standard is effective for us on January 1, 2018 using a retrospective transition method to each period presented. Early adoption is permitted. We are currently evaluating the timing of our adoption and the expected impact that this standard could have on our consolidated financial statements and related disclosures.

In February 2016, the FASB, issued ASU No. 2016-02- *Leases (Topic 842)*. This requires companies to recognize on the balance sheet the assets and liabilities for the rights and obligations created by leased assets. ASU 2016-02 will be effective for us in the first quarter of 2019, with early adoption permitted. We are currently evaluating the impact that the adoption of ASU 2016-02 will have on our consolidated financial statements or related disclosures.

Results of Operations

Years Ended December 31, 2017 and 2016

The following table summarizes the results of our operations for the years ended December 31, 2017 and 2016:

	<u> </u>	Decem	ber 31,		 Change	
		2017		2016	 \$	%
		(in tho	usands)			
Research and development expenses	\$	15,566	\$	21,577	\$ (6,011)	(28) %
General and administrative expenses		9,384		8,530	854	10 %
Impairment of goodwill and intangible assets		-		200	(200)	(100) %
Other (expense), net		(1,464)		14,099	(15,563)	(110) %

Revenue. We did not record any revenue for the years ended December 31, 2017 and 2016. We do not expect to generate any product sales revenue in the future until we have successfully completed the development of NeoCart and received approval from the FDA to market NeoCart or any future product candidates. However, we do expect to report revenue from our collaboration with MEDINET in 2018.

Research and Development Expenses. Research and development expenses were \$15.6 million for the year ended December 31, 2017 as compared to \$21.6 million for the year ended December 31, 2016. The decrease in research and development expenses of \$6.0 million was primarily due to a reduction in collaboration, consulting and temporary labor expenses of \$3.9 million, a reduction in clinical trial costs of \$0.7 million, a reduction of salaries and benefits of \$0.5 million, a reduction in patient recruitment costs of \$0.5 million, and a reduction in clinical materials and repairs and maintenance of \$0.4 million.

General and Administrative Expenses. General and administrative expenses were \$9.4 million for the year ended December 31, 2017 as compared to \$8.5 million for the year ended December 31, 2016. The increase in expense of \$0.9 million was primarily due to an increase in personnel related costs of approximately \$0.5 million, an increase in professional fees of \$0.2 million, an increase of \$0.2 million in facility-related expenses and an increase of approximately \$0.1 million related to stock-based compensation expense from new option grants which was partially offset by a decrease of \$0.2 million in recruiting fees.

Impairment of Intangible Assets. Impairment of intangible assets was \$0 and \$0.2 million for the years ended December 31, 2017 and 2016, respectively. An impairment of IPR&D was identified during our annual impairment testing for the year ended December 31, 2016. The underlying IPR&D is a secondary asset to our core product NeoCart, which receives virtually all of our development and commercialization efforts. As a result, in the fourth quarter of 2016 we deemed the value of the IPR&D to be zero as we had no plans to advance the technology or use it any future development activities and we recorded the necessary reduction of \$0.2 million in the value IPR&D. The result was a complete write-off of the asset.

Other Income (Expense), Net. Other income (expense), net was (\$1.5) million for the year ended December 31, 2017 as compared to 14.1 million for the year ended December 31, 2016. The \$15.6 million decrease was primarily due to the reduction of the periodic fair value adjustment of warrant liability of \$19.0 million which was partially offset by costs incurred of \$3.1 million in conjunction with the Private Placement in September 2016 that did not occur in 2017.

Liquidity and Capital Resources

Through December 31, 2017, we had an accumulated deficit of \$208.2 million and anticipate that we will continue to incur net losses for the next several years as we complete the development of NeoCart and potentially file a BLA and subsequently prepare for the potential commercialization of NeoCart, if approved.

Through December 31, 2017, we have funded our consolidated operations primarily through the proceeds of our initial public offering, private placement of preferred stock and convertible notes and commercial bank debt. As of December 31, 2017, we had cash, cash equivalents and marketable securities of \$8.0 million.

We believe our existing cash and cash equivalents combined with net proceeds received in January 2018 from the up-front license payment received in connection with our agreement with MEDINET and the net proceeds from our common stock offering in January 2018 will be sufficient to fund our projected cash needs into the fourth quarter of 2018. We will require additional capital for the further development and commercialization activities of NeoCart and any product candidates we may develop in the future.

The following table sets forth a summary of the net cash flow activity for each of the periods indicated:

	December 31,		Change			
		2017		2016	\$	%
		(in thou	sands)		
Net cash used in operating activities	\$	(23,020)	\$	(25,736)	\$ 2,716	(11) %
Net cash used in investing activities		(1,230)		(320)	(910)	284
Net cash used / provided by financing activities		(577)		27,049	(27,626)	(102)
Net increase (decrease) in cash and cash						
equivalents	\$	(24,827)	\$	993	\$ (25,820)	(2,600) %

Operating Capital Requirements

We anticipate that we will continue to incur losses for the next several years, and we expect the losses to increase as we continue the development of and seek regulatory approvals for NeoCart and our future product candidates and begin to commercialize any approved products. We are subject to all risks incident to the development of new therapeutic products, and we may encounter unforeseen expenses, difficulties, complications, delays and other unknown factors that may adversely affect our business. We anticipate that we will need substantial additional funding in the future in connection with our continuing operations.

We believe our existing cash, cash equivalents and marketable securities will be sufficient to fund our projected cash needs into the fourth quarter of 2018. Until we can generate a sufficient amount of revenue from the sale or licensing of our products, if ever, we expect to finance future cash needs through public or private equity or debt offerings. Additional capital may not be available on reasonable terms, if at all. If we are unable to raise additional capital in sufficient amounts or on terms acceptable to us, we may have to significantly delay, scale back or discontinue the development or commercialization of one or more of our product candidates. If we raise additional funds through the issuance of additional debt or equity securities, it could result in dilution to our existing stockholders, increased fixed payment obligations and the existence of securities with rights that may be senior to those of our common stock. If we incur indebtedness, we could become subject to covenants that would restrict our operations and potentially impair our competitiveness, such as limitations on our ability to incur additional debt, limitations on our ability to acquire, sell or license intellectual property rights and other operating restrictions that could adversely impact our ability to conduct our business. Any of these events could significantly harm our business, financial condition and prospects.

Our forecast of the period of time through which our financial resources will be adequate to support our operations is a forward-looking statement and involves risks and uncertainties, and actual results could vary as a result of a number of factors. We have based this estimate on assumptions that may prove to be wrong, and we could utilize our available capital resources sooner than we currently expect. The amount and timing of future funding requirements, both near- and long-term, will depend on many factors, including:

- the outcome, timing and cost of regulatory approvals by the U.S. Food and Drug Administration (FDA) and comparable foreign regulatory authorities, including the potential for the FDA or comparable foreign regulatory authorities to require that we perform more studies than, or evaluate clinical endpoints other than those that we currently expect;
- the timing and costs associated with our manufacturing technology transfer;
- the timing and costs associated with manufacturing NeoCart and our future product candidates for clinical trials, preclinical studies and, if approved, for commercial sale;
- the cost of establishing sales, marketing and distribution capabilities for NeoCart, or any products for which we may receive regulatory approval;
- our ability to obtain adequate reimbursement from payors for any product which may be commercialized, if approved;
- the design, initiation, progress, size, timing, costs and results of non-clinical studies and clinical trials for our product candidates;
- the number and characteristics of product candidates that we pursue;
- the extent to which we are required to pay milestone or other payments under our in-license agreements and the timing of such payments;
- the cost of filing, prosecuting, defending and enforcing any patent claims and other intellectual property rights;
- our need to expand our research and development activities, including our need and ability to hire additional employees;
- our need to implement additional infrastructure and internal systems and hire additional employees to operate as a public company and prepare to support the commercialization of NeoCart, if approved; and
- the effect of competing technological and market developments.

If we cannot expand our operations or otherwise capitalize on our business opportunities because we lack sufficient capital, our business, financial condition and results of operations could be materially adversely affected.

Operating Activities

Cash used in operating activities decreased \$2.7 million to \$23.0 million for the year ended December 31, 2017 from \$25.7 million for the year ended December 31, 2016. During the year ended December 31, 2017, the net cash used for operating activities of \$23.0 million consisted primarily of our net loss of \$26.4 million adjusted for non-cash items, including the increase in fair value of warrants of \$1.5 million, \$1.5 million in depreciation expense, \$1.6 million in stock-based compensation expense, a \$0.7 million decrease in operating assets and liabilities and a \$0.5 million decrease in deferred rent and lease incentive. During the year ended December 31, 2016, the net cash used for operating activities of \$25.7 million consisted primarily of our net loss of \$16 million adjusted for non-cash items including: the decrease in fair value of warrants of \$17.5 million, \$3.1 million in warrant expense, \$1.7 million in depreciation expense, a \$2.0 million increase in operating assets and liabilities, \$1.5 million in stock-based compensation expense, a \$0.5 million decrease in deferred rent and lease incentive and \$0.2 million related to the impairment of intangible assets.

Investing Activities

Cash used in investing activities increased \$1.0 million to \$1.2 million for the year ended December 31, 2017 from \$0.3 million for the year ended December 31, 2016. The difference was primarily related to a purchase of marketable securities for \$1.0 million.

Financing Activities

Cash provided by financing activities decreased \$27.6 million for the year ended December 31, 2017 due to the private placement of \$27.7 million in September 2016.

Loan and Security Agreements

Equipment Loan

In July 2014, we entered into a loan and security agreement with Silicon Valley Bank, which provides for a line of credit to finance certain equipment purchases up to an aggregate of \$1.75 million through March 31, 2015. The line has been fully drawn and is payable in 36 monthly installments of principal and interest commencing six months following the date of the draw with an annual interest rate of 2.75% plus the greater of 3.25% and the prime rate in effect at the time of each draw, as published in the Wall Street Journal. The outstanding balance on the line of credit is secured by a first priority lien over all equipment purchased using the line of credit.

In accordance with the terms of the equipment line of credit, we issued a warrant to Silicon Valley Bank in July 2014 to purchase 6,566 shares of our common stock at an exercise price per share of \$7.99.

The equipment line of credit includes customary operating but non-financial covenants, including limitations on our ability to incur additional indebtedness, issue dividends, sell assets, engage in any business other than our current business, merge or consolidate with other entities, create liens on our assets, make investments, repurchase our stock in certain instances, enter into transactions with affiliates, make payments on subordinated indebtedness and transfer or encumber any collateral securing the debt. As of December 31, 2017 and 2016, \$0.2 million and \$0.8 million, respectively, of borrowings were outstanding under the line of credit and we were in compliance with all required covenants.

Off-Balance Sheet Arrangements

We did not have any off-balance sheet arrangements during the periods presented, and we do not currently have, any off-balance sheet arrangements, as defined in the rules and regulations of the SEC.

ITEM 7A. QUALITATIVE AND QUANTITATIVE DISCLOSURES ABOUT MARKET RISK

Not applicable.

ITEM 8. FINANCIAL STATEMENTS AND SUPPLEMENTARY DATA

The consolidated financial statements and related consolidated financial statement schedules required to be filed are indexed on page 97 and are incorporated herein.

ITEM 9. CHANGES IN AND DISAGREEMENTS WITH ACCOUNTANTS ON ACCOUNTING AND FINANCIAL DISCLOSURE

Not applicable.

ITEM 9A. CONTROLS AND PROCEDURES

Conclusion Regarding the Effectiveness of Disclosure Controls and Procedures

Our management, with the participation of our Chief Executive Officer and our Chief Financial Officer, evaluated the effectiveness of our disclosure controls and procedures as of December 31, 2017. The term "disclosure controls and procedures," as defined in Rules 13a-15(e) and 15d-15(e) under the Exchange Act, means controls and other procedures of a company that are designed to ensure that information required to be disclosed by a company in the reports that it files or submits under the Exchange Act is recorded, processed, summarized and reported, within the time periods specified in the SEC's rules and forms. Disclosure controls and procedures include, without limitation, controls and procedures designed to ensure that information required to be disclosed by a company in the reports that it files or submits under the Exchange Act is accumulated and communicated to the company's management, including its principal executive and principal financial officers, as appropriate to allow timely decisions regarding required disclosure. Management recognizes that any controls and procedures, no matter how well designed and operated, can provide only reasonable assurance of achieving their objectives and management necessarily applies its judgment in evaluating the cost-benefit relationship of possible controls and procedures. Based on the evaluation of our disclosure controls and procedures as of December 31, 2017, our Chief Executive Officer and Chief Financial Officer concluded that, as of such date, our disclosure controls and procedures were effective at the reasonable assurance level.

Management's Report on Internal Control over Financial Reporting

Our management is responsible for establishing and maintaining adequate "internal control over financial reporting" for the Company, as that term is defined in Rule 13a-15(f) and Rule 15d-15(f) under the Exchange Act. Our internal control over financial reporting is a process designed to provide reasonable assurance regarding the reliability of financial reporting and the preparation of our consolidated financial statements for external purposes in accordance with U.S. generally accepted accounting principles. Internal control over financial reporting includes those policies and procedures that (i) pertain to the maintenance of records that in reasonable detail accurately and fairly reflect the transactions and dispositions of the assets of the company; (ii) provide reasonable assurance that transactions are recorded as necessary to permit preparation of financial statements in accordance with U.S. generally accepted accounting principles, and that receipts and expenditures of the company are being made only in accordance with authorizations of management and directors of the company; and (iii) provide reasonable assurance regarding prevention or timely detection of unauthorized acquisition, use or disposition of the company's assets that could have a material effect on the financial statements.

Under the supervision and with the participation of our management, including our Chief Executive Officer and Chief Financial Officer, we have conducted an evaluation of the effectiveness of our internal control over financial reporting based upon the criteria established in *Internal Control—Integrated Framework (2013)* issued by the Committee of Sponsoring Organizations of the Treadway Commission. Based on this evaluation, our management has concluded that our internal control over financial reporting was effective as of December 31, 2017 to provide reasonable assurance regarding the reliability of financial reporting and the preparation of financial statements for external reporting purposes in accordance with U.S. generally accepted accounting principles.

Because of its inherent limitations, a system of internal control over financial reporting can provide only reasonable assurances and may not prevent or detect misstatements. Also, projections of any evaluation of effectiveness to future periods are subject to the risk that controls may become inadequate because of changes in conditions, or that the degree of compliance with policies and procedures may deteriorate.

Changes in Internal Control over Financial Reporting

There has been no change in our internal control over financial reporting (as defined in Rules 13a-15(f) and 15d-15(f) of the Exchange Act) during the fourth quarter of 2017 that has materially affected, or is reasonably likely to materially affect, our internal control over financial reporting.

Limitations on the Effectiveness of Controls

Control systems, no matter how well conceived and operated, are designed to provide a reasonable, but not an absolute, level of assurance that the objectives of the control system are met. Further, the design of a control system must reflect the fact that there are resource constraints, and the benefits of controls must be considered relative to their costs. Because of the inherent limitations in all control systems, no evaluation of controls can provide absolute assurance that all control issues and instances of fraud, if any, have been detected. Because of the inherent limitations in any control system, misstatements due to error or fraud may occur and not be detected.

ITEM 9B. OTHER INFORMATION

None.

PART III

ITEM 10. DIRECTORS, EXECUTIVE OFFICERS AND CORPORATE GOVERNANCE

The information required by this item regarding our directors, including the audit committee and audit committee financial experts, and executive officers corporate governance, our code of conduct and compliance with Section 16(a) of the Exchange Act will be included in our Proxy Statement for the 2018 Annual Meeting of Stockholders to be filed with the Securities and Exchange Commission within 120 days of fiscal year ended December 31, 2017 (2018 Proxy Statement) and is incorporated herein by reference.

ITEM 11. EXECUTIVE COMPENSATION

The information required by this item regarding executive compensation will be included in our 2018 Proxy Statement and is incorporated herein by reference.

ITEM 12. SECURITY OWNERSHIP OF CERTAIN BENEFICIAL OWNERS AND MANAGEMENT AND RELATED STOCKHOLDER MATTERS

Information required by this item regarding security ownership of certain beneficial owners and management will be included in our 2018 Proxy Statement and is incorporated herein by reference.

ITEM 13. CERTAIN RELATIONSHIPS AND RELATED TRANSACTIONS, AND DIRECTOR INDEPENDENCE

The information required by this item regarding certain relationships and related transactions and directors independence will be included in our 2018 Proxy Statement and is incorporated herein by reference.

ITEM 14. PRINCIPAL ACCOUNTANT FEES AND SERVICES

The information required by this item regarding principal accounting fees and services will be included in our 2018 Proxy Statement and is incorporated herein by reference.

PART IV

EXHIBITS AND FINANCIAL STATEMENTS SCHEDULES ITEM 15.

- (a) The following documents are filed as part of, or incorporated by reference into, this annual report on Form 10-K:
 - Financial Statements. See Index to Consolidated Financial Statements under Item 8 of this annual report on Form 10-K. 1.
 - Financial Statement Schedules. All schedules have been omitted because the information required to be presented in them is not applicable or 2. is shown in the consolidated financial statements or related notes.
 - Exhibits. We have filed, or incorporated into this annual report on Form 10-K by reference, the exhibits listed on the accompanying Exhibit 3. Index immediately following the consolidated financial statements of this annual report on Form 10-K.
- (b) *Exhibits*. The following exhibits are filed as part of this annual report on Form 10-K or are incorporated herein by reference:

EXHIBIT INDEX

Exhibit	Description
3.1	Sixth Amended and Restated Certificate of Incorporation (filed as Exhibit 3.1 to the Company's Current Report on Form 8-K as filed on December 8, 2014, and incorporated herein by reference)
3.2	Amended and Restated Bylaws (filed as Exhibit 3.4 to the Company's Registration Statement on Form S-1 (SEC File No. 333-199202), as filed on October 7,2014, and incorporated herein by reference)
3.3	<u>Certificate of Designation of Preferences, Rights and Limitations of Series A Convertible Preferred Stock of Histogenics Corporation (filed as Exhibit 3.3 to the Company's Current Report on Form 8-K as filed on September 16, 2016, and incorporated herein by reference)</u>
4.1	<u>Specimen stock certificate evidencing the shares of common stock (filed as Exhibit 4.1 to Amendment No. 3 to the Company's Registration Statement on Form S-1 (SEC File No. 333-199202), as filed on November 26, 2014, and incorporated herein by reference)</u>
4.2	Second Amended and Restated Investors' Rights Agreement dated as of December 18, 2013 (filed as Exhibit 4.2 to the Company's Registration Statement on Form S-1 (SEC File No. 333-199202), as filed on October 7, 2014, and incorporated herein by reference)
4.3	Second Amended and Restated Stockholders' Agreement dated as of December 18, 2013 (filed as Exhibit 4.3 to the Company's Registration Statement on Form S-1 (SEC File No. 333-199202), as filed on October 7, 2014, and incorporated herein by reference).
4.4	Warrant to Purchase Common Stock dated July 9, 2014 issued to Silicon Valley Bank (filed as Exhibit 4.4 to the Company's Registration Statement on Form S-1 (SEC File No. 333-199202), as filed on October 7, 2014, and incorporated herein by reference)
4.5	Amended and Restated Royalty Agreement dated as of October 14, 2014 (filed as Exhibit 4.5 to Amendment No. 1 to the Company's Registration Statement on Form S-1 (SEC File No. 333-199202), as filed on November 7, 2014, and incorporated herein by reference)
4.6	Registration Rights Agreement dated September 29, 2016 (filed as Exhibit 10.35 to the Company's Current Report on Form 8-K as filed on September 29, 2016, and incorporated herein by reference)
4.7	Form of Warrant to Purchase Common Stock (filed as Exhibit 4.6 to the Company's Current Report on Form 8-K as filed on September 29, 2016, and incorporated herein by reference)
4.8	Warrant to Purchase Common Stock of Histogenics Corporation issued to H.C. Wainwright & Co., LLC dated September 29, 2016 (filed as Exhibit 4.7 to the Company's Current Report on Form 8-K as filed on September 29, 2016, and incorporated herein by reference)
	99

Exhibit	Description
10.1	Form of Indemnity Agreement for directors and officers (filed as Exhibit 10.1 to the Company's Registration Statement on Form S-1 (SEC File No. 333-199202), as filed on October 7, 2014, and incorporated herein by reference)
10.2+	2012 Equity Incentive Plan, as amended, and form of option agreement thereunder (filed as Exhibit 10.6 to the Company's Registration Statement on Form S-1 (SEC File No. 333-199202), as filed on October 7, 2014, and incorporated herein by reference)
10.3+	2013 Equity Incentive Plan (filed as Exhibit 10.3 to the Company's Current Report on Form 8-K as filed on May 4, 2016, and incorporated herein by reference)
10.3A+	Amendment No. 1 to 2013 Equity Incentive Plan (filed as Exhibit 10.3A to the Company's Registration Statement on Form S-8 (SEC File No. 333-212358), as filed on June 30, 2016, and incorporated herein by reference)
10.4+	2013 Employee Stock Purchase Plan (filed as Exhibit 10.4 to the Company's Current Report on Form 8-K as filed on May 4, 2016, and incorporated herein by reference)
10.5†	<u>License Agreement dated as of May 12, 2005 among the Company and Angiotech Pharmaceuticals (US), Inc. and Angiodevice</u> <u>International GmbH (filed as Exhibit 10.10 to the Company's Registration Statement on Form S-1 (SEC File No. 333-199202), as filed on October 7, 2014, and incorporated herein by reference)</u>
10.6†	Amendment to License Agreement dated as of August 31, 2007 among the Company and Angiotech Pharmaceuticals (US), Inc. and Angiodevice International GmbH (filed as Exhibit 10.11 to the Company's Registration Statement on Form S-1 (SEC File No. 333-199202), as filed on October 7, 2014, and incorporated herein by reference)
10.7†	Second Amendment to License Agreement dated as of January 1, 2008 among the Company and Angiotech Pharmaceuticals (US), Inc. and Angiodevice International GmbH (filed as Exhibit 10.12 to the Company's Registration Statement on Form S-1 (SEC File No. 333-199202), as filed on October 7, 2014, and incorporated herein by reference)
10.8†	Third Amendment to License Agreement dated as of April 15, 2008 among the Company and Angiotech Pharmaceuticals (US), Inc. and Angiodevice International GmbH (filed as Exhibit 10.13 to the Company's Registration Statement on Form S-1 (SEC File No. 333-199202), as filed on October 7, 2014, and incorporated herein by reference)
10.9†	Fourth Amendment to License Agreement dated as of November 1, 2008 among the Company and Angiotech Pharmaceuticals (US), Inc. and Angiodevice International GmbH (filed as Exhibit 10.14 to the Company's Registration Statement on Form S-1 (SEC File No. 333-199202), as filed on October 7, 2014, and incorporated herein by reference)
10.10†	Fifth Amendment to License Agreement dated as of August 6, 2010 among the Company and Angiotech Pharmaceuticals (US), Inc. and Angiodevice International GmbH (filed as Exhibit 10.15 to the Company's Registration Statement on Form S-1 (SEC File No. 333-199202), as filed on October 7, 2014, and incorporated herein by reference)
10.11†	Reinstatement Agreement and Sixth Amendment to License Agreement dated as of February 8, 2011 among the Company and Angiotech Pharmaceuticals (US), Inc. and Angiodevice International GmbH (filed as Exhibit 10.16 to the Company's Registration Statement on Form S-1 (SEC File No. 333-199202), as filed on October 7, 2014, and incorporated herein by reference)
10.12†	Seventh Amendment to License Agreement dated as of March 31, 2011 among the Company and Angiotech Pharmaceuticals (US), Inc. and Angiodevice International GmbH (filed as Exhibit 10.17 to the Company's Registration Statement on Form S-1 (SEC File No. 333-199202), as filed on October 7, 2014, and incorporated herein by reference)
	400

Exhibit	Description
10.13†	<u>Eighth Amendment to License Agreement dated as of June 29, 2012 among the Company and Angiotech Pharmaceuticals (US), Inc. and Angiodevice International GmbH (filed as Exhibit 10.18 to the Company's Registration Statement on Form S-1 (SEC File No. 333-199202), as filed on October 7, 2014, and incorporated herein by reference)</u>
10.14†	Paid-up License Agreement dated as of March 6, 2013 between the Company and Koken Co., Ltd. (filed as Exhibit 10.19 to the Company's Registration Statement on Form S-1 (SEC File No. 333-199202), as filed on October 7, 2014, and incorporated herein by reference)
10.15†	Agreement dated as of June 22, 2012 between the Company and Purpose Co., Ltd. f/k/a Takagi Sangyo Co. Ltd. and f/k/a Takagi Industrial Co., Ltd. (filed as Exhibit 10.20 to the Company's Registration Statement on Form S-1 (SEC File No. 333-199202), as filed on October 7, 2014, and incorporated herein by reference)
10.16†	Exclusive Agreement dated as of April 15, 2001 between the Company and The Board of Trustees of The Leland Stanford Junior University (filed as Exhibit 10.21 to the Company's Registration Statement on Form S-1 (SEC File No. 333-199202), as filed on October 7, 2014, and incorporated herein by reference)
10.17	First Amendment to Exclusive Agreement dated as of October 26, 2005 between the Company and The Board of Trustees of The Leland Stanford Junior University (filed as Exhibit 10.22 to the Company's Registration Statement on Form S-1 (SEC File No. 333-199202), as filed on October 7, 2014, and incorporated herein by reference)
10.18†	Second Amendment to Exclusive Agreement dated as of January 15, 2006 between the Company and The Board of Trustees of The Leland Stanford Junior University (filed as Exhibit 10.23 to the Company's Registration Statement on Form S-1 (SEC File No. 333-199202), as filed on October 7, 2014, and incorporated herein by reference)
10.19†	Amendment No. 3 to the License Agreement Effective 4/15/2001 dated as of May 1, 2009 between the Company and The Board of Trustees of The Leland Stanford Junior University (filed as Exhibit 10.24 to the Company's Registration Statement on Form S-1 (SEC File No. 333-199202), as filed on October 7, 2014, and incorporated herein by reference)
10.20	Amendment No. 4 to the License Agreement Effective 4/15/2001 dated as of April 29, 2010 between the Company and The Board of Trustees of The Leland Stanford Junior University (filed as Exhibit 10.25 to the Company's Registration Statement on Form S-1 (SEC File No. 333-199202), as filed on October 7, 2014, and incorporated herein by reference)
10.21	Lease Agreement dated of June 9, 2006 between the Company and Intercontinental Fund III 830 Winter Street LLC (filed as Exhibit 10.28 to the Company's Registration Statement on Form S-1 (SEC File No. 333-199202), as filed on October 7, 2014, and incorporated herein by reference)
10.22	First Amendment to Lease dated as of October 1, 2009 between the Company and Intercontinental Fund III 830 Winter Street LLC (filed as Exhibit 10.29 to the Company's Registration Statement on Form S-1 (SEC File No. 333-199202), as filed on October 7, 2014, and incorporated herein by reference)
10.23†	Collagen Technology Transfer Agreement dated as of April 15, 2014 between the Company and Advanced BioMatrix, Inc. (filed as Exhibit 10.31 to the Company's Registration Statement on Form S-1 (SEC File No. 333-199202), as filed on October 7, 2014, and incorporated herein by reference)
10.24+	Employment Agreement dated April 26, 2014 between the Company and Adam Gridley (filed as Exhibit 10.32 to the Company's Registration Statement on Form S-1 (SEC File No. 333-199202), as filed on October 7, 2014, and incorporated herein by reference)
10.25	<u>Lease Agreement dated as of June 2, 2014 between the Company and ARE-60 Westview, LLC (filed as Exhibit 10.33 to the Company's Registration Statement on Form S-1 (SEC File No. 333-199202), as filed on October 7, 2014, and incorporated herein by reference)</u>
	101

	Company's Registration Statement on Form S-1 (SEC File No. 333-199202), as filed on October 7, 2014, and incorporated herein by reference)
10.27†	Exclusive Channel Collaboration Agreement dated as of September 30, 2014 between the Company and Intrexon Corporation (filed as Exhibit 10.35 to the Company's Registration Statement on Form S-1 (SEC File No. 333-199202), as filed on October 7, 2014, and incorporated herein by reference)
10.28+	Employment Agreement by and between the Company and Jonathan Lieber, entered into as of June 17, 2015 (filed as Exhibit 10.38 to the Company's Current Report on Form 8-K as filed on June 22, 2015, and incorporated herein by reference)
10.29+	Amended and Restated Employment Agreement by and between Histogenics Corporation and Stephen Kennedy dated October 10, 2017 (filed as Exhibit 10.39 to the Company's Current Report on Form 8-K as filed on October 12, 2017, and incorporated herein by reference)
10.30+	Amended and Restated Compensation Program for Non-Employee Directors adopted on June 24, 2015 (filed as Exhibit 10.32 to the Company's Annual Report on Form 10-K as filed on March 10, 2016, and incorporated herein by reference)
10.31†	First Amendment to License Agreement, dated May 9, 2016, between the Company and Purpose Co., Ltd., f/k/a Takagi Sangyo Co. Ltd. (filed as Exhibit 10.33 to the Company's Quarterly Report on Form 10-Q as filed on August 11, 2016, and incorporated herein by reference)
10.32	Second Amendment to Lease dated as of April 28, 2017 between the Company and CRP/KING 830 Winter, L.L.C. (filed as Exhibit 10.33 to the Company's Quarterly Report on Form 10-Q as filed on August 10, 2017, and incorporated herein by reference)
10.33‡*	License and Commercialization Agreement dated as of December 21, 2017 between the Company and MEDINET Co., Ltd.
21.1	List of Subsidiaries (filed as Exhibit 21.1 to the Company's Annual Report on Form 10-K as filed on March 27, 2015, and incorporated herein by reference)
23.1*	Consent of Grant Thornton LLP, independent registered public accounting firm
31.1*	Certification of the Chief Executive Officer, as required by Section 302 of the Sarbanes-Oxley Act of 2002
31.2*	Certification of the Chief Financial Officer as required by Section 302 of the Sarbanes-Oxley Act of 2002
32.1*	Certifications of the Chief Executive Officer and Chief Financial Officer as required by 18 U.S.C. 1350
101.INS*	XBRL Instance Document
101.SCH*	XBRL Taxonomy Extension Schema Document
101.CAL*	XBRL Taxonomy Extension Calculation Linkbase Document
101.DEF*	XBRL Taxonomy Extension Definition Linkbase Document
101.LAB*	XBRL Taxonomy Extension Label Linkbase Document
101.PRE*	XBRL Taxonomy Extension Presentation Linkbase Document
	tes management contract or compensatory plan. dential treatment has been granted with respect to certain portions of this document.

Description

<u>Loan and Security Agreement dated as of July 9, 2014 between the Company and Silicon Valley Bank (filed as Exhibit 10.34 to the Company and Silicon Valley </u>

Exhibit

10.26

Portions of this exhibit (indicated by asterisks) have been omitted pursuant to a request for confidential treatment. The omitted portions of this exhibit have been filed with the Securities and Exchange Commission.

Filed herewith.

(c) Financial Statement Schedules. See Item 15(a)(2) above.

ITEM 16. FORM 10-K SUMMARY

Not applicable.

Signatures

Pursuant to the requirements of Section 13 and 15(d) of the Securities Exchange Act of 1934, as amended, the registrant has duly caused this annual report on Form 10-K to be signed on its behalf by the undersigned, thereunto duly authorized, in the City of Waltham, Commonwealth of Massachusetts, on March 15, 2018.

HISTOGENICS CORPORATION

By:	/s/ Adam Gridley
	Adam Gridley,
	Dragidant and Chief Evegutive Officer

Pursuant to the requirements of the Securities Act of 1934, this annual report on Form 10-K has been signed below by the following persons on behalf of the registrant and in the capacities and on the dates indicated.

Signature	Title	Date
/s/ Adam Gridley Adam Gridley	Chief Executive Officer, President and Director (Principal Executive Officer)	March 15, 2018
/s/ Jonathan Lieber Jonathan Lieber	Chief Financial Officer (Principal Financial and Accounting Officer)	March 15, 2018
/s/ Garheng Kong, M.D., Ph.D.	Chairman of the Board of Directors	March 15, 2018
Garheng Kong, M.D., Ph.D. /s/ Joshua Baltzell	Director	March 15, 2018
Joshua Baltzell		
/s/ David Gill	Director	March 15, 2018
David Gill /s/ John H. Johnson	Director	March 15, 2018
John H. Johnson	_ Director	Midicii 13, 2016
/s/ Michael Lewis Michael Lewis	_ Director	March 15, 2018
/s/ Kevin Rakin Kevin Rakin	Director	March 15, 2018
10	4	

Histogenics Corporation

Index to the Consolidated Financial Statements

	Page
Report of Independent Registered Public Accounting Firm	106
Consolidated Balance Sheets as of December 31, 2017 and 2016	107
Consolidated Statements of Operations for the Years Ended December 31, 2017 and 2016	108
Consolidated Statements of Convertible Preferred Stock and Stockholders' Equity (Deficit) for the Years Ended December 31, 2017 and 2016	109
Consolidated Statements of Cash Flows for the Years Ended December 31, 2017 and 2016	110
Notes to Consolidated Financial Statements	111
105	

Report of Independent Registered Public Accounting Firm

Board of Directors and Shareholders Histogenics Corporation

Opinion on the financial statements

We have audited the accompanying consolidated balance sheets of Histogenics Corporation (a Delaware corporation) and subsidiaries (the "Company") as of December 31, 2017 and 2016, the related consolidated statements of operations, convertible preferred stock and stockholders' equity (deficit), and cash flows for each of the two years in the period ended December 31, 2017, and the related notes (collectively referred to as the "financial statements"). In our opinion, the financial statements present fairly, in all material respects, the financial position of the Company as of December 31, 2017 and 2016, and the results of its operations and its cash flows for each of the two years in the period ended December 31, 2017, in conformity with accounting principles generally accepted in the United States of America.

Going concern

The accompanying financial statements have been prepared assuming that the Company will continue as a going concern. As discussed in Note 1 to the consolidated financial statements, the Company has incurred net losses from inception, including a net loss of \$26.4 million during the year ended December 31, 2017, and as of that date, its total liabilities exceeded its total assets by \$11.3 million. These conditions, along with other matters as set forth in Note 1, raise substantial doubt about the Company's ability to continue as a going concern. Management's plans in regard to these matters are also described in Note 1. The financial statements do not include any adjustments that might result from the outcome of this uncertainty.

Basis for opinion

These financial statements are the responsibility of the Company's management. Our responsibility is to express an opinion on the Company's financial statements based on our audits. We are a public accounting firm registered with the Public Company Accounting Oversight Board (United States) ("PCAOB") and are required to be independent with respect to the Company in accordance with the U.S. federal securities laws and the applicable rules and regulations of the Securities and Exchange Commission and the PCAOB.

We conducted our audits in accordance with the standards of the PCAOB. Those standards require that we plan and perform the audit to obtain reasonable assurance about whether the financial statements are free of material misstatement, whether due to error or fraud. The Company is not required to have, nor were we engaged to perform, an audit of its internal control over financial reporting. As part of our audits we are required to obtain an understanding of internal control over financial reporting but not for the purpose of expressing an opinion on the effectiveness of the Company's internal control over financial reporting. Accordingly, we express no such opinion.

Our audits included performing procedures to assess the risks of material misstatement of the financial statements, whether due to error or fraud, and performing procedures that respond to those risks. Such procedures included examining, on a test basis, evidence supporting the amounts and disclosures in the financial statements. Our audits also included evaluating the accounting principles used and significant estimates made by management, as well as evaluating the overall presentation of the financial statements. We believe that our audits provide a reasonable basis for our opinion.

/s/ GRANT THORNTON LLP

We have served as the Company's auditor since 2012.

Hartford, Connecticut March 15, 2018

Histogenics Corporation

Consolidated Balance Sheets (In thousands, except share and per share data)

	December 31,		
	 2017		2016
ASSETS			
Current assets:			
Cash and cash equivalents	\$ 7,081	\$	31,908
Marketable securities	900		-
Prepaid expenses and other current assets	 194		173
Total current assets	8,175		32,081
Property and equipment, net	2,723		3,860
Restricted cash	137		137
Total assets	\$ 11,035	\$	36,078
LIABILITIES AND STOCKHOLDERS' EQUITY (DEFICIT)	 		
Current liabilities:			
Accounts payable	\$ 776	\$	1,588
Accounts payable due to Intrexon Corporation	-		360
Accrued expenses	2,705		2,097
Current portion of deferred rent	35		136
Current portion of deferred lease incentive	111		407
Current portion of equipment loan	178		583
Total current liabilities	3,805		5,171
Accrued expenses due to Intrexon Corporation	3,040		3,040
Deferred rent, long-term	280		315
Deferred lease incentive, long-term	499		610
Equipment loan, long-term	-		178
Warrant liability	14,679		13,197
Total liabilities	22,303		22,511
Commitments and contingencies (Note 7)	 		
Convertible preferred stock and stockholders' equity (deficit):			
Convertible preferred stock, \$0.01 par value; 30,000 shares			
authorized, 4,605.6533 and 13,416.4734 shares issued and outstanding			
at December 31, 2017 and 2016, respectively	-		-
Common stock, \$0.01 par value; 100,000,000 shares authorized,			
24,571,029 and 20,647,612 shares issued and outstanding at			
December 31, 2017 and 2016, respectively	159		159
Additional paid-in capital	196,760		195,181
Accumulated deficit	(208,187)		(181,773
Accumulated other comprehensive income	 -		
Total stockholders' equity (deficit)	 (11,268)		13,567
Total liabilities and stockholders' equity (deficit)	\$ 11,035	\$	36,078

The accompanying notes are an integral part of these consolidated financial statements.

Consolidated Statements of Operations (In thousands, except share and per share data)

	Year Ended December 31,				
		2017		2016	
Revenue	\$	-	\$	-	
Operating expenses:					
Research and development		15,566		21,577	
General and administrative		9,384		8,530	
Impairment of intangible asset		<u>-</u>		200	
Total operating expenses		24,950		30,307	
Loss from operations		(24,950)		(30,307)	
Other income (expense):					
Interest Income (expense), net		134		(60)	
Other expense, net		(116)		(248)	
Warrant expense		-		(3,100)	
Change in fair value of warrant liability		(1,482)		17,507	
Total other income (expense), net		(1,464)		14,099	
Net loss	\$	(26,414)	\$	(16,208)	
Loss attributable to common stockholders—basic	\$	(22,499)	\$	(13,863)	
Loss attributable to common stockholders—diluted	\$	(22,499)	\$	(31,370)	
Loss per common share—basic	\$	(0.99)	\$	(0.97)	
Loss per common share—diluted	\$	(0.99)	\$	(2.18)	
Weighted-average shares used to compute loss per common share—basic		22,669,819		14,256,954	
Weighted-average shares used to compute loss per common share—diluted		22,669,819		14,389,192	

The accompanying notes are an integral part of these consolidated financial statements.

Consolidated Statements of Convertible Preferred Stock and Stockholders' Equity (Deficit) (In thousands, except share and per share data)

	Serie Conve Preferre \$0.01 Pa	rtible d Stock	Restricted Common Stock Stock \$0.01 Par \$0.01 Par Value Value		Additional Paid-In	Accumulated	Total Stockholders		
	Shares	Amount	Shares	Amount	Shares	Amount	Capital	Deficit	Equity (Deficit)
Balance at December 31, 2015		\$ -	13,268,280	\$ 132	5,190	\$ -	\$ 193,631	\$ (165,565)	\$ 28,198
Stock-based compensation expense	-	-	-	-	-	-	1,548	-	1,548
Exercise of common stock options	-	-	3,685	1	-	-	2	-	3
Vesting of restricted stock	-	-	3,301	-	(3,301)	-	-	-	-
Issuance of common stock related to private placement	-	-	2,596,059	26	-	-	_	-	26
Issuance of Series A convertible preferred stock	24,159	_	-	-	-	-	-	-	-
Conversion of Series A convertible preferred stock	(10,743)	_	4,774,398	_	_	_	_	_	_
Net loss	-	-	-	-	-	-	-	(16,208)	(16,208)
Balance at December 31, 2016	13,416		20,645,723	159	1,889		195,181	(181,773)	13,567
Stock-based compensation expense							1,573		1,573
Exercise of common stock options	-	-	7,497	-	-	-	6	-	6
Vesting of restricted stock	-	-	1,889	-	(1,889)	-	-	-	-
Conversion of Series A convertible preferred stock	(8,811)	-	3,915,920	-	-	-	-	-	-
Net loss	-		_	-				(26,414)	(26,414)
Balance at December 31, 2017	4,605	\$ -	24,571,029	\$ 159		\$ -	\$ 196,760	\$ (208,187)	\$ (11,268)

The accompanying notes are an integral part of these consolidated financial statements.

Consolidated Statements of Cash Flows (In thousands, except share and per share data)

		Year Ended December 31,		
		2017		2016
CASH FLOWS FROM OPERATING ACTIVITIES:				
Net loss	\$	(26,414)	\$	(16,208)
Adjustments to reconcile net loss to net cash used in operating activities:				
Depreciation		1,534		1,673
Amortization of discount of investments		54		-
Deferred rent and lease incentive		(543)		(533)
Impairment of intangible asset		-		200
Stock-based compensation		1,573		1,548
Change in fair value of warrant		1,482		(17,507)
Warrant expense in connection with private placement		-		3,100
Changes in operating assets and liabilities:				
Prepaid expenses and other current assets		(21)		148
Accrued expenses due to Intrexon Corporation		-		1,494
Accounts payable		(849)		(435)
Accounts payable due to Intrexon Corporation		(360)		131
Accrued expenses		524		653
Net cash used in operating activities		(23,020)		(25,736)
CASH FLOWS FROM INVESTING ACTIVITIES:				
Purchases of property and equipment		(276)		(320)
Proceeds from maturities of marketable securities		7,050		-
Purchases of marketable securities		(8,004)		-
Net cash used in investing activities		(1,230)		(320)
CASH FLOWS FROM FINANCING ACTIVITIES:				
Proceeds from issuance of common stock, preferred stock, and				
warrants in connection with private placement, net of issuance costs		-		27,630
Repayments on equipment term loan		(583)		(583)
Proceeds from exercise of stock options		6		2
Net cash provided by financing activities		(577)		27,049
Net increase (decrease) in cash and cash equivalents		(24,827)	-	993
Cash and cash equivalents—Beginning of period		31,908		30,915
Cash and cash equivalents—End of period	\$	7,081	\$	31,908
Supplemental Disclosure of Non-Cash Items:			<u> </u>	<u> </u>
Fair market value of private placement warrants at issuance	\$	_	\$	30,704
Supplemental Disclosure of Cash Flow information:	*		- T	30,. 01
Cash paid for taxes	\$	197	\$	257
Cash paid for interest	\$	30	\$	66

The accompanying notes are an integral part of these consolidated financial statements.

Notes to Consolidated Financial Statements

1. NATURE OF BUSINESS

Organization

Histogenics Corporation (the "Company") was incorporated under the laws of the Commonwealth of Massachusetts on June 28, 2000 and has its principal operations in Waltham, Massachusetts. In 2006, the Company's board of directors approved a corporate reorganization pursuant to which the Company incorporated as a Delaware corporation. The Company is a leader in the development of restorative cell therapies ("RCTs"). RCTs refer to a new class of products the Company is developing that are designed to offer patients rapid-onset pain relief and restored function through the repair of damaged or worn tissue. NeoCart, the Company's lead investigational product, is an innovative cell therapy that utilizes various aspects of the Company's RCT technology platform to treat tissue injury in the field of orthopedics, specifically cartilage damage in the knee. NeoCart is designed to rebuild a patient's own knee cartilage to treat pain at the source, improve function and potentially prevent a patient's progression to osteoarthritis. NeoCart is one of the most rigorously studied restorative cell therapies for orthopedic use and is currently in a 249 patient, Phase 3 clinical trial in the United States (the "U.S.") under a special protocol assessment with the U.S. Food and Drug Administration (the "FDA"). Patient enrollment in this trial is complete with top-line, one-year superiority data expected in the third quarter of 2018, with a potential Biologics License Application ("BLA") submission expected in the third quarter of 2018, subject to successful Phase 3 clinical trial results

On May 13, 2011, the Company completed the acquisition of ProChon Biotech Ltd. ("ProChon"), a privately-held biotechnology company focused on modulating the fibroblast growth factor system for consideration of \$2.2 million to enable it to create more effective solutions for tissue regeneration. ProChon's products combine cell regeneration technologies with proprietary growth factors and biocompatible scaffolds to restore injured or chronically damaged tissues. The acquisition led to the initial recognition of goodwill, which was subsequently written off in 2011, and intangible assets including IPR&D and a licensing agreement which were fully impaired in 2016 as discussed in Note 2.

On September 29, 2016, the Company closed a private placement of common stock, preferred stock and warrants, contemplated by a securities purchase agreement dated September 15, 2016, with certain institutional and accredited investors. The net proceeds after deducting placement agent fees and other transaction-related expenses was \$27.6 million. See Note 8, Capital Stock, for further discussion of the private placement.

Since its inception, the Company has devoted substantially all of its efforts to product development, recruiting management and technical staff, raising capital, starting up production and building infrastructure and has not yet generated product revenues from its planned principal operations. Expenses have primarily been for research and development and related administrative costs.

The Company is subject to a number of risks. The developmental nature of its activities is such that significant inherent risks exist in the Company's operations. Principal among these risks are the successful development of therapeutics, successfully enrolling patients in its clinical trials in a timely manner, ability to obtain adequate financing, obtaining regulatory approval for any of its product candidates in any jurisdiction, obtaining adequate reimbursement rates for any of its approved product candidates, compliance with government regulations, protection of proprietary therapeutics, fluctuations in operating results, dependence on key personnel and collaborative partners, adoption of the Company's products by the physician community, rapid technological changes inherent in the markets targeted, the introduction of substitute products and competition from larger companies.

Liquidity

The consolidated financial statements have been prepared on a going-concern basis, which contemplates the realization of assets and the satisfaction of liabilities in the normal course of business. As shown in the accompanying consolidated financial statements, the Company has incurred losses and cash flow deficits from operations since inception, resulting in an accumulated deficit at December 31, 2017 of \$208.2 million. The

Company has financed operations to date primarily through public and private placements of equity securities, and borrowings under debt agreements. The Company anticipates that it will continue to incur net losses for the next several years. The Company believes that its existing cash, cash equivalents and marketable securities will only be sufficient to fund its projected cash needs into the fourth quarter of 2018. Accordingly, these factors, among others, raise substantial doubt about the Company's ability to continue as a going concern. The Company will require additional capital to commercialize NeoCart, if approved, and for the future development of its existing product candidates. To meet its capital needs, the Company intends to raise additional capital through debt or equity financing or other strategic transactions. However, any such financing may not be on favorable terms or available to the Company. The failure of the Company to obtain sufficient funds on commercially acceptable terms when needed will have a material adverse effect on the Company's business, results of operations and financial condition. The forecast of cash resources is forward-looking information that involves risks and uncertainties, and the actual amount of our expenses could vary materially and adversely as a result of a number of factors. The Company has based its estimates on assumptions that may prove to be wrong, and the Company's expenses could prove to be significantly higher than it currently anticipates.

2. SUMMARY OF SIGNIFICANT ACCOUNTING POLICIES

Basis of Accounting

The consolidated financial statements are prepared in conformity with accounting principles generally accepted in the United States of America ("U.S. GAAP"). The consolidated financial statements include the accounts of Histogenics Corporation and its wholly-owned subsidiaries, ProChon and Histogenics Securities Corporation. All significant intercompany accounts and transactions are eliminated in consolidation.

Reclassifications

The Company has reclassified certain prior period amounts to conform to the current period presentation. The amounts reclassified impact Accounts Payable and Accounts Payable due to Intrexon Corporation ("Intrexon") for the year ended December 31, 2016. These reclassifications have no effect on the previously reported net loss.

Use of Estimates

The preparation of the Company's consolidated financial statements requires it to make estimates and assumptions that impact the reported amounts of assets, liabilities, revenues and expenses and the disclosure of contingent assets and liabilities in the Company's consolidated financial statements and accompanying notes. The most significant estimates in the Company's consolidated financial statements relate to the valuation of equity awards, warrant liability, recoverability of deferred tax assets, estimated useful lives of fixed assets and intangible assets. The Company bases estimates and assumptions on historical experience when available and on various factors that it believes to be reasonable under the circumstances. The Company evaluates its estimates and assumptions on an ongoing basis. The Company's actual results may differ from these estimates under different assumptions or conditions.

Foreign Currency Translation

The Company's consolidated financial statements are prepared in U.S. dollars. The Company's foreign subsidiary uses the U.S. dollar as its functional and reporting currency, as management determined that the U.S. dollar is the primary currency of the economic environment in which the subsidiary operates. When transactions are required to be paid in the local currency of the foreign subsidiary, any resulting foreign currency transaction gain or loss is recorded as a component of "Other income (expense), net" in the consolidated statements of operations.

Segment and Geographic Information

Operating segments are defined as components of an enterprise about which separate discrete financial information is available for evaluation by the chief operating decision-maker ("CODM") or decision-making group in making decisions regarding resource allocation and assessing performance. The Company operates in two geographic regions: the United States (Massachusetts) and Israel (Tel Aviv) and views its operations as two operating segments: Histogenics Corporation (United States) and ProChon (Israel) as the CODM reviews separate discrete financial

information in making decisions regarding resource allocations and assessing performance. Operating segments that have similar economic characteristics can be aggregated. As the nature of the products, customers, and methods to distribute products are the same and the nature of the regulatory environment, the production processes and historical and estimated future margins are similar, the two operating segments have been aggregated into one reporting segment as they have similar economic characteristics.

Fair Value Measurements

The carrying amounts reported in the Company's consolidated financial statements for cash and cash equivalents, accounts payable, equipment loan, and accrued liabilities approximate their respective fair values because of the short-term nature of these accounts.

Fair value is defined as the price that would be received if selling an asset or paid to transfer a liability in the principal or most advantageous market for the asset or liability in an orderly transaction between market participants on the measurement date.

Fair value should be based on the assumptions that market participants would use when pricing an asset or liability and is based on a fair value hierarchy that prioritizes the information used to develop those assumptions. The fair value hierarchy gives the highest priority to quoted prices in active markets (observable inputs) and the lowest priority to the Company's assumptions (unobservable inputs). Fair value measurements should be disclosed separately by level within the fair value hierarchy. For assets and liabilities recorded at fair value, it is the Company's policy to maximize the use of observable inputs and minimize the use of unobservable inputs when developing fair value measurements, in accordance with established fair value hierarchy.

Fair value measurements for assets and liabilities where there exists limited or no observable market data are based primarily upon estimates, and often are calculated based on the economic and competitive environment, the characteristics of the asset or liability and other factors. Therefore, the results cannot be determined with precision and may not be realized in an actual sale or immediate settlement of the asset or liability. Additionally, there may be inherent weaknesses in any valuation technique, and changes in the underlying assumptions used, including discount rates and estimates of future cash flows, could significantly affect the results of current or future values.

Additionally, from time to time, the Company may be required to record at fair value other assets on a nonrecurring basis, such as assets held for sale and certain other assets. These nonrecurring fair value adjustments typically involve application of lower-of-cost-or-market accounting or write-downs of individual assets.

The fair value hierarchy gives the highest priority to unadjusted quoted prices in active markets for identical assets (Level 1), and the lowest priority to unobservable inputs (Level 3). The Company's financial assets are classified within the fair value hierarchy based on the lowest level of inputs that is significant to the fair value measurement. The three levels of the fair value hierarchy, and its applicability to the Company's financial assets, are described below.

- Level 1: Unadjusted quoted prices in active markets that are accessible at the measurement date of identical, unrestricted assets.
- Level 2: Quoted prices for similar assets, or inputs that are observable, either directly or indirectly, for substantially the full term through corroboration with observable market data. Level 2 includes investments valued at quoted prices adjusted for legal or contractual restrictions specific to the security.
- *Level 3*: Pricing inputs are unobservable for the assets, that is, inputs that reflect the reporting entity's own assumptions about the assumptions market participants would use in pricing the assets. Level 3 includes private investments that are supported by little or no market activity.

Level 3 valuations are for instruments that are not traded in active markets or are subject to transfer restrictions and may be adjusted to reflect illiquidity and/or non-transferability, with such adjustment generally based on available market evidence. In the absence of such evidence, management's best estimate is used.

An adjustment to the pricing method used within either Level 1 or Level 2 inputs could generate a fair value measurement that effectively falls in a lower level in the hierarchy. The Company had no assets or liabilities classified as Level 1 or Level 2 as of December 31, 2017 and 2016 other than the money market fund described in the "Cash and Cash Equivalents" section and the asset-backed securities in the "Marketable securities" section below. There were no material re-measurements of fair value with respect to financial assets and liabilities, during the periods presented, other than those assets and liabilities that are measured at fair value on a recurring basis. Other than the warrants issued in connection with the private placement transaction which closed on September 29, 2016, the Company had no assets or liabilities classified as Level 3 as of December 31, 2017 and 2016. Transfers are calculated on values as of the transfer date. There were no transfers between Levels 1, 2 and 3 during the twelve months ended December 31, 2017 and 2016.

The fair value of the warrants was determined using a Monte Carlo simulation model. This model incorporated several assumptions at each valuation date including: the price of the Company's common stock on the date of valuation, the historical volatility of the price of the Company's common stock, the remaining contractual term of the warrant and estimates of the probability of a fundamental transaction occurring. See Note 8, Capital Stock, for further discussion of the private placement.

Description	Total	Quoted prices in active markets (Level 1)	Significant other observable inputs (Level 2)	ur	significant nobservable inputs (Level 3)
Description	 Total		ousands)		(Level 3)
December 31, 2017		`	,		
Assets:					
Cash Equivalents					
Money market funds	\$ 5,547	\$ 5,547	\$ -	\$	-
Marketable securities:					
Asset-backed securities	900	-	900	\$	-
Liabilities:					
Warrant liability	14,679	-	-		14,679
December 31, 2016					
Assets:					
Money market funds	30,318	30,318	-		-
Liabilities:					
Warrant liability	13,197	-	-		13,197

The following table provides a reconciliation of all liabilities measured at fair value using Level 3 significant unobservable inputs:

		f December 1, 2017
	(in t	housands)
Beginning balance, January 1, 2017	\$	13,197
Change in fair value of warrant liability		1,482
Ending balance	\$	14,679

Cash and Cash Equivalents

Cash and cash equivalents include cash in readily available checking and savings accounts and money market funds. The Company considers all highly liquid investments with an original maturity of three months or less from the date of purchase to be cash equivalents.

Marketable Securities

The Company classifies marketable securities with a remaining maturity when purchased of greater than three months as available for sale. The Company considers all available for sale securities, including those with maturity dates beyond 12 months, as available to support current operational liquidity needs and therefore classifies all securities including those with maturity dates beyond 90 days at the date of purchase as current assets within the consolidated balance sheets. Available for sale securities are maintained by the Company's investment managers and may consist of commercial paper, high-grade corporate notes, U.S. Treasury securities, U.S. government agency securities, and certificates of deposit. Available for sale securities are carried at fair value with the unrealized gains and losses included in other comprehensive income (loss) as a component of stockholders' equity (deficit) until realized. Any premium or discount arising at purchase is amortized and/or accreted to interest income and/or expense over the life of the instrument. Realized gains and losses are determined using the specific identification method and are included in other income (expense).

If any adjustment to fair value reflects a decline in value of the investment, the Company considers all available evidence to evaluate the extent to which the decline is "other-than-temporary" and, if so, marks the investment to market through a charge to the Company's consolidated statement of operations and comprehensive loss.

The following table summarizes the available for sale securities held at December 31, 2017:

Description	Amort	tized Cost	Unrea Ga	alized ins	Unreali: Losse		Fair	r Value
				(in thous	sands)		· · · · · · · · · · · · · · · · · · ·	
Asset-backed securities	\$	900	\$	-	\$		\$	900
Total	\$	900	\$	-	\$	-	\$	900

The Company did not hold any available for sale securities prior to the first quarter of 2017. The amortized cost of available for sale securities is adjusted for amortization of premiums and accretion of discounts to maturity. At December 31, 2017, the balance in the Company's accumulated other comprehensive loss was composed solely of activity related to the Company's available for sale marketable securities. There were no sales of available for sale securities during the year ended December 31, 2017.

The aggregate fair value of available for sale securities held by the Company for less than twelve months as of December 31, 2017 was \$0.9 million. The Company determined that there was no material change in the credit risk of any of its investments. As a result, the Company determined it did not hold any investments with any other-than-temporary impairment as of December 31, 2017. The weighted average maturity of the Company's portfolio was less than one month at December 31, 2017.

Concentration of Credit Risk

Financial instruments, which potentially subject the Company to significant concentration of credit risk, consist primarily of cash and cash equivalents. The Company maintains deposits in federally insured financial institutions in excess of federally insured limits. The Company has not experienced any losses in such accounts and management believes that the Company is not exposed to significant credit risk due to the financial position of the depository institutions in which those deposits are held. The Company has no financial instruments with off-balance sheet risk of loss.

Property and Equipment

Property and equipment are recorded at historical cost. Costs for capital assets not yet placed into service are capitalized as construction in progress, and will be depreciated in accordance with the below guidelines once placed into service. Maintenance and repair costs are expensed as incurred. Costs which materially improve or extend the lives of existing assets are capitalized. The Company provides for depreciation and amortization using the straight-line method over the estimated useful lives of the assets, which are as follows:

Asset Category	Estimated Useful Lives
Office equipment	3 to 5 years
Laboratory equipment	3 to 5 years
Leasehold improvements	Shorter of the remaining lease term or useful life

Upon retirement or sale, the cost of assets disposed and the related accumulated depreciation are removed from the accounts and any resulting gain or loss is recorded in the consolidated statements of operations.

Impairment of Long-Lived Assets

Long-lived assets consist primarily of property and equipment and identifiable intangible assets. When impairment indicators exist, the Company's management evaluates long-lived assets for potential impairment. An impairment loss is recorded if and when events and circumstances indicate that assets might be impaired and the undiscounted cash flows estimated to be generated by those assets are less than the carrying amount of those assets. While the Company's current and historical operating losses and negative cash flows are indicators of impairment, management believes that future cash flows to be received support the carrying value of its long-lived assets.

Impairments, if any, are recognized in earnings. An impairment loss would be recognized in an amount equal to the excess of the carrying amount over the undiscounted expected future cash flows.

Intangible Asset

The Company's intangible asset consists of acquired in-process research and development ("IPR&D") obtained through the acquisition of ProChon. IPR&D represents the fair value assigned to research and development assets that have not been completed at the date of acquisition. The value assigned to acquired IPR&D is determined by estimating the costs to develop the acquired technology into commercially viable products, estimating the resulting revenue from the projects, and discounting the net cash flows to present value. The revenue and costs projections used to value acquired IPR&D were adjusted based on the probability of success of developing a new product. Additionally, the projections considered the relevant market sizes and growth factors, expected trends in technology and the nature and expected timing of new product introductions by the Company and its competitors. The rates utilized to discount the net cash flows to their present value were commensurate with the stage of development of the projects and uncertainties in the economic estimates used in the projections described above.

IPR&D is considered an indefinite-lived intangible asset and is assessed for impairment annually or more frequently if impairment indicators exist. When performing the impairment assessment, the Company first assesses qualitative factors to determine whether it is necessary to recalculate the fair value of its acquired IPR&D. If the Company believes, as a result of the qualitative assessment, that it is more likely than not that the fair value of acquired IPR&D is less than its carrying amount, it calculates the fair value using the same methodology as described above. If the carrying value of the Company's acquired IPR&D exceeds its fair value, then an impairment charge is taken and the intangible asset is written-down to its fair value. During the fourth quarter the Company deemed the value of the IPR&D to be zero for the year ended December 31, 2016 as it had no plans to advance the technology or use it in any future clinical development activities. The result was a write-off of \$0.2 million for the year ended December 31, 2016. The Company performed its annual impairment test of its IPR&D as of December 31, 2016 using an income approach, including a discount rate of 13%, applied to probability-adjusted after-tax cash flows. The Company believes that the assumptions are representative of those a market participant would use in estimating the fair value of the IPR&D.

Intangible asset, net of accumulated impairment charges, are summarized as follows:

	As of December 31, 2017				As	of Dec	ember 31, 20	016		
	Cost		nulated irment		Book alue	 Cost		umulated pairment		let Book Value
		(in tho	usands)				(in tl	housands)		
IPR&D	\$ 630	\$	(630)	\$		\$ 630	\$	(630)	\$	
	\$ 630	\$	(630)	\$	_	\$ 630	\$	(630)	\$	_

Restricted Cash

Restricted cash represents cash held in a depository account at a financial institution to collateralize a conditional stand-by letter of credit related to the Company's Lexington, Massachusetts facility lease agreement. Restricted cash is reported as non-current unless the restrictions are expected to be released in the next twelve months.

Deferred Rent

Deferred rent consists of the difference between cash payments and the recognition of rent expense on a straight-line basis for the facilities the Company occupies. The Company's leases for its Waltham, Massachusetts facility and its Lexington, Massachusetts facility provide for fixed increases in minimum annual rental payments. The total amount of rental payments due over each lease term is being charged to rent expense ratably over the life of each lease, respectively.

Financial Instruments Indexed to and Potentially Settled in the Company's Common Stock

The Company evaluates all financial instruments issued in connection with its equity offerings when determining the proper accounting treatment for such instruments in the Company's financial statements. The Company considers a number of generally accepted accounting principles under U.S. GAAP to determine such treatment and evaluates the features of the instrument to determine the appropriate accounting treatment. The Company utilizes the Probability Weighted Expected Return Method ("PWERM"), Option Pricing Model ("OM") or other appropriate methods to determine the fair value of its derivative financial instruments, such as the warrant liability. For financial instruments indexed to and potentially settled in the Company's common stock that are determined to be classified as liabilities on the consolidated balance sheet, changes in fair value are recorded as a gain or loss in the Company's consolidated statement of operations with the corresponding amount recorded as an adjustment to the liability on its consolidated balance sheet.

Revenue Recognition

In May 2014, the Financial Accounting Standards Board (the "FASB") issued a new standard related to revenue recognition, Accounting Standard Update ("ASU") No. 2014-09, Revenue from Contracts with Customers. This new accounting standard will replace most current U.S. GAAP guidance on this topic and eliminate most industry-specific guidance. It provides a unified model to determine when and how revenue is recognized. The core principle is that an entity should recognize revenue to depict the transfer of promised goods or services to customers in an amount that reflects the consideration for which the entity expects to be entitled in exchange for those goods or services. Entities may adopt the new standard either retrospectively to all periods presented in the financial statements (the full retrospective method) or as a cumulative-effect adjustment as of the date of adoption (modified retrospective method) in the year of adoption without applying to comparative years' financial statements. Further, in August 2015, the FASB issued ASU No. 2015-14, Revenue from Contracts with Customers: Deferral of the Effective Date, to defer the effective adoption date by one year to December 15, 2017 for annual reporting periods beginning after that date and permitted early adoption of the standard, but not before fiscal years beginning after the original effective date of December 15, 2016. The Company elected to early adopt the guidance in 2017 using the modified retrospective method.

Revenue is recognized when, or as, performance obligations are satisfied, which occurs when control of the promised products or services is transferred to customers. Revenue is measured as the amount of consideration the Company expects to receive in exchange for transferring products or services to a customer ("transaction price"). To the extent that the transaction price includes variable consideration, the Company estimates the amount of variable consideration that should be included in the transaction price utilizing the most likely amount method. Variable consideration is included in the transaction price if, in the Company's judgment, it is probable that a significant future reversal of cumulative revenue under the contract will not occur. Estimates of variable consideration and determination of whether to include estimated amounts in the transaction price are based largely on an assessment of the Company's anticipated performance and all information (historical, current and forecasted) that is reasonably available.

If the contract contains a single performance obligation, the entire transaction price is allocated to the single performance obligation. Contracts that contain multiple performance obligations require an allocation of the transaction price to each performance obligation based on a relative standalone selling price basis unless the transaction price is variable and meets the criteria to be allocated entirely to a performance obligation or to a distinct service that forms part of a single performance obligation. The Company's revenues are generated primarily through collaborative research, development and commercialization agreements. The terms of these agreements may contain multiple promises which may include: (i) licenses to the Company's technology; (ii) services related to the transfer and update of know-how; and (iii) manufacturing supply services. Payments to the Company under these arrangements typically include one or more of the following: non-refundable upfront license fees; milestone payments; royalties on future product sale; and fees for manufacturing supply services. None of the Company's contracts as of December 31, 2017 contained a significant financing component.

The Company assesses the promises to determine if they are distinct performance obligations. Once the performance obligations are determined, the transaction price is allocated based on a relative standalone selling price basis. Milestone payments and royalties are typically considered variable consideration at the outset of the contract and are recognized in the transaction price either upon occurrence or when the constraint of a probable reversal is no longer applicable.

Collaboration Revenue

While no revenue has been recognized as of December 31, 2017, the Company expects to generate its revenue through collaboration and license agreements with strategic partners for the development and commercialization of product candidates. The collaboration and license agreements are within the scope of Accounting Standards Codification (ASC 606) Revenue from Contracts with Customers.

In determining the appropriate amount of revenue to be recognized as it fulfills its obligations under the agreements, the Company performs the following steps: (i) identification of the promised goods or services in the contract; (ii) determination of whether the promised goods or services are performance obligations including whether they are distinct in the context of the contract; (iii) measurement of the transaction price, including the constraint on variable consideration; (iv) allocation of the transaction price to the performance obligations; and (v) recognition of revenue when (or as) the Company satisfies each performance obligation. As part of the accounting for the arrangement, the Company must develop assumptions that require judgment to determine the standalone selling price for each performance obligation identified in the contract. The Company uses key assumptions to determine the standalone selling price, which may include market conditions, reimbursement rates for personnel costs, development timelines and probabilities of regulatory success.

Licenses of intellectual property: If the license to the Company's intellectual property is determined to be distinct from the other performance obligations identified in the arrangement, the Company recognizes revenues from non-refundable, up-front fees allocated to the license when the license is transferred to the customer and the customer is able to use and benefit from the license. For licenses that are bundled with other promises, the Company utilizes judgment to assess the nature of the combined performance obligation to determine whether the combined performance obligation is satisfied over time or at a point in time and, if over time, the appropriate method of measuring progress for purposes of recognizing revenue from non-refundable, up-front fees. The Company evaluates the measure of progress each reporting period and, if necessary, adjusts the measure of performance and related revenue recognition.

Manufacturing Supply Services: If the promise to supply products for clinical and/or commercial development are determined to be distinct from the other performance obligations identified in the arrangement, the Company recognizes revenues from the fees allocated to the supply when or as the supply is transferred to the customer, generally upon delivery to the customer. If the promise to supply products for clinical and/or commercial development are not determined to be distinct from the other performance obligations identified in the arrangement, the Company utilizes judgement to assess the nature of the combined performance obligation to determine whether the combined performance obligation is satisfied over time or at a point in time and, if over time, the appropriate method of measuring progress for purposes of recognizing revenue, including amounts from non-refundable, up-front fees. The Company evaluates the measure of progress each reporting period and, if necessary, adjusts the measure of performance and related revenue recognition.

Milestone Payments: At the inception of each arrangement that includes developmental and regulatory milestone payments, the Company evaluates whether the achievement of each milestone specifically relates to the Company's efforts to satisfy a performance obligation or transfer a distinct good or service within a performance obligation. If the achievement of a milestone is considered a direct result of the Company's efforts to satisfy a performance obligation or transfer a distinct good or service and the receipt of the payment is based upon the achievement of the milestone, the associated milestone value is allocated to that distinct good or service and revenue is recognized in the period in which the milestone is achieved. If the milestone payment is not specifically related to the Company's effort to satisfy a performance obligation or transfer a distinct good or service, the Company evaluates the milestone to determine whether the milestone is considered probable of being reached and estimates the amount to be included in the transaction price using either the most likely amount or the expected value method. If it is probable that a significant revenue reversal would not occur, the associated milestone value is included in the transaction price to be allocated. At the end of each subsequent reporting period, the Company re-evaluates the probability of achievement of such development milestones and any related constraint, and if necessary, adjusts its estimate of the overall allocation. Any such adjustments are recorded on a cumulative catch-up basis, which would affect license, collaboration and other revenues and earnings in the period of adjustment.

Royalties: For arrangements that include sales-based or usage-based royalties, including milestone payments based on the level of sales, and the license is deemed to be the predominant item to which the royalties relate, the Company will recognize revenue at the later of: (i) when the related sales occur; or (ii) when the performance obligation to which some or all of the royalty has been allocated has been satisfied (or partially satisfied).

License and Collaboration Arrangements

MEDINET Co.

In December 2017 the Company entered into the License and Commercialization Agreement (the "License Agreement") with MEDINET Co. ("MEDINET") to grant MEDINET a license under certain patents, patent applications, know-how, and technology to develop and commercialize certain therapeutic products to replace or repair damaged, worn, or defective cartilage.

In exchange for the license, MEDINET agreed to pay the Company an upfront cash payment of \$10.0 million which the Company had not received as of December 2017. As of December 31, 2017, the contract with MEDINET was wholly unperformed. MEDINET also agreed to pay the Company tiered royalties, at percentages ranging from the low single digits to low double digits, of net sales of MEDINET products governed by the License Agreement. The Company is eligible to receive up to \(\frac{\pmax}{330}\) million (\(\frac{\pmax}{2.9}\) million as of December 31, 2017) in development milestone payments, \(\frac{\pmax}{1.0}\) million and \(\frac{\pmax}{720}\) million (\(\frac{\pmax}{3.0}\) million as of December 31, 2017) for the achievement of certain commercial milestones related to the sales of MEDINET products governed by the License Agreement.

The Company assessed the promised goods and services to determine if they are distinct. Due to the unique nature of the clinical manufacturing services, there are no third-party vendors from which MEDINET can obtain such services from currently. The Company expects to be the only vendor capable of providing the commercial manufacturing services for a period of at least one to two years, which is approximately the estimated length of the end of the clinical trial period. After this point, if the Company were to transfer to a third-party its technology and know-how related to the commercial manufacturing services that a third-party vendor would be capable of providing

the commercial manufacturing services, and therefore MEDINET would be able to choose whether to utilize the Company for such services or another vendor. The Company determined that the option to obtain to commercial manufacturing services does not represent a material right, as the fees charged to MEDINET by the Company are expected to approximate the fair market value for manufacturing services. As noted, with the assistance of the Company that third-party vendors could have the capability to perform such services by this time, and the Company expects the contract value to approximate the market price. Due to MEDINET's limitations in obtaining the clinical manufacturing services from a third-party, as well as MEDINET's limited ability to obtain the benefits of the licensed intellectual property without the clinical manufacturing services, the licensed intellectual property and clinical manufacturing services are determined to be a combined performance obligation. Based on this assessment, the Company determined that the promised goods and services do not have standalone value and are highly interrelated. Accordingly, the promised goods and services represent one performance obligation.

Based on the assessment of the combined performance obligation, the Company determined that the predominant promise in the arrangement is the transfer of the license and associated knowhow expected to be occur over the length of the clinical trial. The Company determined that MEDINET will be simultaneously receiving and consuming the benefits of the Company's performance of the clinical trial. Therefore, the revenue associated with the combined performance obligation will be recognized over time.

In determining the correct measure of progress to use when recognizing revenue over time, the Company assessed whether an input or output based measure of progress would be appropriate. The Company determined that an output based measure of progress would be appropriate to use when recognizing revenue associated with the combined performance obligation. The Company will recognize revenue based on the clinical manufacturing services completed to date. At the outset of the clinical trials to be conducted by MEDINET, the Company will have quantifiable estimates of total clinical candidates, and therefore, of total estimated performance. The Company will recognize revenue based on performance completed to date, as evidenced by the estimated number of clinical trial enrollees. The Company expects to provide the clinical manufacturing services to MEDINET over an estimated period of two years. Therefore, the estimated two-year clinical manufacturing period is the appropriate timing of revenue recognition for the combined performance obligation. Revenue will be recognized using the output method, as the clinical manufacturing services are delivered, over the estimated two-year year proportional performance service period. Upon the conclusion of the clinical manufacturing period, the Company expects other third-party vendors to have the capabilities to provide similar services. At this point, the license would effectively become a distinct performance obligation, with no remaining undelivered obligations. Therefore, the Company determined that the up-front payment associated with the licensed intellectual property should be fully recognized by the conclusion of the clinical manufacturing service period, the Company will have no remaining performance obligations, and MEDINET will be able to obtain commercial manufacturing services from other vendors.

At contract inception, the Company determined that the \$10.0 million non-refundable upfront amount constituted the entirety of the consideration to be included in the transaction price as the development, regulatory, and commercial milestones represent variable consideration and were fully constrained. As part of its evaluation of the constraint, the Company considered numerous factors, including that receipt of the milestones is outside the control of the Company and contingent upon success in future clinical trials and the licensees' efforts. Any consideration related to sales-based milestones (including royalties) will be recognized when the related sales occur. The Company will re-evaluate the transaction price in each reporting period and as uncertain events are resolved or other changes in circumstances occur. The Company also determined that consideration associated with the clinical trials, which are payable by MEDINET on per-patient basis represent variable consideration, will be included in the transaction price upon occurrence, or once the associated clinical manufacturing service(s) for the patient are concluded.

The upfront transaction price of \$10.0 million will be recognized over a period of approximately two-years, commencing at the start of the clinical trial which, in management's judgement represents the Company's best estimate of the period of performance for satisfying the performance obligation of supply of clinical trial materials and transfer of license to MEDINET. Management will reevaluate that estimate at each reporting period. Revenue is being recognized using the output method, as the clinical manufacturing services are delivered, over the estimated two year proportional performance clinical manufacturing period.

Transaction Price Allocated to Future Performance Obligations

Remaining performance obligations represents the transaction price of contracts for which work has not been performed (or has been partially performed) and excludes unexercised contract options. As of December 31, 2017, the aggregate amount of the transaction price allocated to remaining performance obligations was \$10.0 million. The contract with MEDINET is wholly unperformed, and the Company recognized no revenue associated with the agreement during the years ended December 31, 2017 and 2016, respectively. The Company expects to recognize revenue on approximately 25% and 100% of the remaining performance obligations over the next 12 months and 13 to 21 months, respectively.

Research and Development Costs

Research and development costs are charged to expense as incurred. These costs include, but are not limited to: license fees related to the acquisition of inlicensed products; employee-related expenses, including salaries, benefits and travel; expenses incurred under agreements with contract research organizations and investigative sites that conduct clinical trials and preclinical studies; the cost of acquiring, developing and manufacturing clinical trial materials; facilities, depreciation and other expenses, which include direct and allocated expenses for rent and maintenance of facilities; insurance and other supplies; and costs associated with preclinical activities and regulatory operations.

Costs for certain development activities, such as clinical trials, are recognized based on an evaluation of the progress to completion of specific tasks using data such as patient enrollment, clinical site activations, or information provided to the Company by its vendors with respect to their actual costs incurred. Payments for these activities are based on the terms of the individual arrangements, which may differ from the pattern of costs incurred, and are reflected in the consolidated financial statements as prepaid or accrued research and development expense.

Collaboration Arrangements

Costs reimbursed to a collaborator for work that it performs are recorded as research and development expenses. These reimbursements can include payments for work performed, or a milestone for which a payment is due, the reimbursements or development milestone achievement are recorded as research and development expense.

In September 2014, the Company entered into a collaboration agreement with Intrexon Corporation ("Intrexon") for the development and commercialization of allogeneic cell therapeutics for the treatment or repair of damaged articular hyaline cartilage in humans, utilizing Intrexon's proprietary technology (the "Collaboration Agreement"). Under the terms of the Collaboration Agreement, the Company is responsible for the costs of development and commercialization, with some exceptions. Refer to Note 14, *Related Parties* for further details on all terms, conditions and exceptions of this collaboration.

License Agreements

Costs associated with licenses of technology are expensed as incurred and are included in research and development expenses.

Patent Costs

Costs related to filing and pursuing patent applications are recorded as general and administrative expense as incurred since the recoverability of such expenditures is uncertain.

Stock-Based Compensation

The Company accounts for grants of stock options and restricted stock based on their grant date fair value and recognizes compensation expense over their vesting period. The Company estimates the fair value of stock options as of the date of grant using the Black-Scholes option pricing model and restricted stock based on the fair value of the underlying common stock as determined by management or the value of the services provided, whichever is more readily determinable.

Stock-based compensation expense represents the cost of the grant date fair value of employee stock option grants recognized over the requisite service period of the awards (usually the vesting period) on a straight-line basis, net of estimated forfeitures. The expense is adjusted for actual forfeitures at year end. Stock-based compensation expense recognized in the consolidated financial statements is based on awards that are ultimately expected to vest.

For stock option grants with performance-based milestones, the expense is recorded over the remaining service period after the point when the achievement of the milestone is probable or the performance condition has been achieved. For stock option grants with both performance-based milestones and market conditions, expense is recorded over the derived service period after the point when the achievement of the performance-based milestone is probable or the performance condition has been achieved. The Company did not issue performance-based awards in 2016 or 2017.

The Company accounts for stock options and restricted stock awards to non-employees using the fair value approach. Stock options and restricted stock awards to non-employees are subject to periodic revaluation over their vesting terms.

Income Taxes

The Company accounts for income taxes under the liability method, which requires the recognition of deferred tax assets and liabilities for the expected future tax consequences of events that have been included in the financial statements. Under this method, deferred tax assets and liabilities are determined on the basis of the differences between the financial statements and tax basis of assets and liabilities using enacted tax rates in effect for the year in which the differences are expected to reverse. The effect of a change in tax rates on deferred tax assets and liabilities is recognized in income in the period that includes the enactment date.

The Company recognizes net deferred tax assets to the extent that the Company believes these assets are more likely than not to be realized. In making such a determination, management considers all available positive and negative evidence, including future reversals of existing taxable temporary differences, projected future taxable income, tax-planning strategies, and results of recent operations. If management determines that the Company would be able to realize its deferred tax assets in the future, in excess of its net recorded amount, management would make an adjustment to the deferred tax asset valuation allowance, which would reduce the provision for income taxes.

The Company records uncertain tax positions on the basis of a two-step process whereby (1) management determines whether it is more likely than not that the tax positions will be sustained on the basis of the technical merits of the position and (2) for those tax positions that meet the more likely than not recognition threshold, management recognizes the largest amount of tax benefit that is more than 50 percent likely to be realized upon ultimate settlement with the related tax authority. The Company recognizes interest and penalties related to unrecognized tax benefits within income tax expense. Any accrued interest and penalties are included within the related tax liability.

Earnings (Loss) per Common Share

Earnings (loss) per common share is calculated using the two-class method, which is an earnings allocation formula that determines earnings (loss) per share for the holders of the Company's common shares and participating securities. All series of preferred stock contain participation rights in any dividend paid by the Company and are deemed to be participating securities. Earnings available to common stockholders and participating convertible redeemable preferred shares are allocated to each share on an as-converted basis as if all of the earnings for the period had been distributed. The participating securities include a contractual obligation to share in losses of the Company and are included in the calculation of net loss per share in the periods that have a net loss.

Diluted earnings per share is computed using the more dilutive of (a) the two-class method, or (b) the if-converted method. The Company allocates earnings first to preferred stockholders based on dividend rights and then to common and preferred stockholders based on ownership interests. The weighted-average number of common shares included in the computation of diluted earnings (loss) gives effect to all potentially dilutive common equivalent shares, including outstanding stock options, warrants, convertible redeemable preferred stock and the potential issuance of stock upon the conversion of the Company's convertible notes. Common stock equivalent shares are excluded from the computation of diluted earnings (loss) per share if their effect is antidilutive.

Warrant Accounting

As noted in Note 9, the Company classifies warrants to purchase shares of its common stock as a liability on its consolidated balance sheet if the warrant is a free-standing financial instrument that may require the Company to transfer consideration upon exercise. Each warrant of this type is initially recorded at fair value on date of grant using the Monte Carlo simulation model and net of issuance costs, and is subsequently re-measured to fair value at each subsequent balance sheet date. Changes in fair value of the warrants are recognized as a component of other income (expense), net in the consolidated statement of operations. The Company will continue to adjust the liability for changes in fair value until the earlier of the exercise or expiration of the warrants.

Recent Accounting Pronouncements

In July 2017, the FASB issued ASU No. 2017-11, Earnings Per Share (Topic 260): Distinguishing Liabilities from Equity (Topic 480); Derivatives and Hedging (Topic 815): (PART I) Accounting for certain financial instruments with down round features. This update addresses the complexity of accounting for certain financial instruments with down round features. The guidance is effective for fiscal years, and interim periods within those fiscal years, beginning after December 15, 2018. The Company has concluded that this guidance has no impact on the presentation of its results of operations, financial position and disclosures.

In March 2016, the FASB issued ASU No. 2016-09, Compensation-Stock Compensation (Topic 718): Improvements to Employee Shared-Based Payment Accounting. This standard provides guidance on accounting for employee share-based payments. This guidance addresses several aspects of the accounting for share-based payment award transactions, including: (a) income tax consequences; (b) classification of awards as either equity or liabilities; and (c) classification on the statement of cash flows. This standard will be effective for fiscal years beginning after December 15, 2016, including interim periods within those fiscal years. The Company has concluded that this guidance has no material impact on the presentation of its results of operations, financial position and disclosures.

In August 2014, the FASB issued ASU No. 2014-15, Presentation of Financial Statements—Going Concern (Subtopic 2015-40): Disclosure of Uncertainties about an Entity's Ability to Continue as a Going Concern. This guidance addresses management's responsibility in evaluating whether there is substantial doubt about a company's ability to continue as a going concern and to provide related footnote disclosures. The guidance is effective for fiscal years ending after December 15, 2016 and for interim periods within those fiscal years. The Company adopted this guidance in the fourth quarter of 2016 and made the relevant disclosures in the consolidated financial statements and related footnotes.

In May 2014, the FASB issued ASU No. 2014-09, Revenue from Contracts with Customers (Topic 606), which requires an entity to recognize the amount of revenue to which it expects to be entitled for the transfer of promised goods or services to customers. In the fourth quarter of 2017, the Company early adopted ASC 606 and this standard applies to all contracts with customers, except for contracts that are within the scope of other standards, such as leases, insurance, collaboration arrangements and financial instruments. The Company had only one revenue arrangement as of the adoption date. Topic 606 requires an entity to recognize the amount of revenue to which it expects to be entitled for the transfer of promised goods or services to customers. Topic 606 provides a five-step model for determining revenue recognition for arrangements that are within the scope of the standard: (i) identify the contract(s) with a customer; (ii) identify the performance obligations in the contract; (iii) determine the transaction price; (iv) allocate the transaction price to the performance obligations in the contract; and (v) recognize revenue when (or as) the entity satisfies a performance obligation. The Company only applies the five-step model to contracts when it is probable that the entity will collect the consideration it is entitled to in exchange for the goods or services it transfers to the customer. At contract inception, once the contract is determined to be within the scope of Topic 606, the Company assesses the goods or services promised within each contract and determines those that are performance obligations, and assesses whether each promised good or service is distinct. The Company then recognizes as revenue the amount of the transaction price that is allocated to the respective performance obligation when (or as) the performance obligation is satisfied. For a complete discussion of accounting for revenues, see Note 2, Revenue Recognition.

In May 2017, the FASB issued ASU No. 2017-09, Compensation-Stock Compensation (Topic 718): Scope of Modification Accounting. This standard provides guidance on changes to the terms or conditions of a share-based payment award that requires an entity to apply modification accounting. The guidance is effective for annual periods beginning after December 15, 2017, and for interim periods and annual periods thereafter. The Company is currently evaluating the impact that the adoption of this guidance will have on the Company's consolidated financial statements and related disclosures.

In November 2016, the FASB issued guidance that requires restricted cash and restricted cash equivalents be included with cash and cash equivalents when reconciling the total beginning and ending amounts for the periods shown on the statement of cash flows. The new standard is effective for the Company on January 1, 2018 using a retrospective transition method to each period presented. Early adoption is permitted. We are currently evaluating the timing of our adoption and the expected impact that this standard could have on our consolidated financial statements and related disclosures.

In February 2016, the FASB, issued ASU No. 2016-02, Leases (Topic 842). The ASU requires companies to recognize on the balance sheet the assets and liabilities for the rights and obligations created by leased assets. ASU 2016-02 will be effective for the Company in the first quarter of 2019, with early adoption permitted. The Company is currently evaluating the impact that the adoption of ASU 2016-02 will have on the Company's consolidated financial statements or related disclosures.

3. LOSS PER COMMON SHARE

Basic and diluted loss per common share are calculated as follows:

	For the Year Ended				
		2017		2016	
	(In thousands, except share and per share data)				
Numerator:					
Net loss	\$	(26,414)	\$	(16,208)	
Net Loss attributable to Series A Preferred Stock (a)		(3,915)		(2,345)	
Numerator for basic EPS - Earnings (loss) attributable to common stockholders	\$	(22,499)	\$	(13,863)	
Effect of dilutive securities:					
Deduct change in fair value of warrant liability	\$	_	\$	(17,507)	
Numerator for diluted EPS - Earnings (loss) attributable to common stockholders after					
assumed conversions	\$	(22,499)	\$	(31,370)	
Denominator:					
Weighted-average number of common shares used in earnings (loss) per share - basic		22,669,819		14,256,954	
Effect of dilutive securities:					
Nonparticipating warrants		-		132,238	
Denominator for diluted EPS - adjusted	_				
weighted average shares		22,669,819		14,389,192	
Earnings (loss) per share - basic	\$	(0.99)	\$	(0.97)	
Earnings (loss) per share - diluted	\$	(0.99)	\$	(2.18)	

(a) The Series A Preferred Stock participates in income and losses

The following potentially dilutive securities have been excluded from the computation of diluted weighted-average shares outstanding, as they would be anti-dilutive (in common stock equivalent shares):

	As of Decem	ber 31,
	2017	2016
Unvested restricted stock and options to purchase		
common stock	2,158,348	1,578,905
Series A preferred stock unconverted	2,046,957	5,962,817
Warrants exercisable into common stock	13,633,070	166,403

. PREPAID EXPENSES AND OTHER CURRENT ASSETS

Prepaid expenses and other current assets consisted of the following:

	As of December 31,					
		2017		2016		
		(in thousands)				
Deposits	\$	10	\$	10		
Insurance		72		95		
Other current assets		112		68		
Prepaid expenses and other current assets	\$	194	\$	173		

5. PROPERTY AND EQUIPMENT

Property and equipment consisted of the following:

	1	December 31, 2017	Dec	ember 31, 2016	
		(in thousands)			
Office equipment	\$	279	\$	266	
Laboratory equipment		4,565		4,443	
Leasehold improvements		7,712		7,683	
Construction in progress		990		759	
Software		96		96	
Total property and equipment		13,642		13,247	
Less: accumulated depreciation		(10,919)		(9,387)	
Property and equipment, net	\$	2,723	\$	3,860	

Depreciation expense related to property and equipment amounted to \$1.5 million and \$1.7 million for the years ended December 31, 2017 and 2016, respectively.

6. ACCRUED EXPENSES

Accrued expenses consisted of the following:

	 As of December 31,			
	 2017		2016	
	(in thousands)			
Accrued compensation	\$ 1,671	\$	1,402	
Accrued clinical expenses	199		187	
Accrued other	835		508	
Total accrued expenses	\$ 2,705	\$	2,097	

7. COMMITMENTS AND CONTINGENCIES

Operating Leases

The Company leases its office and research facilities in Waltham and Lexington, Massachusetts under non-cancellable operating leases. The Lexington, Massachusetts facility lease expires in June 2023. The lease provided for one extension term of five years. The Waltham, Massachusetts facility lease was extended in April 2017 with an effective date of January 2018. Under the terms of the extension, the lease will expire in December 2024 with one additional extension term of five years. Terms of the agreements generally provide for an initial rent-free period and future rent escalation, and provide that in addition to minimum lease rental payments, the Company is responsible for a pro-rata share of common area operating expenses. The Company's wholly-owned subsidiary, ProChon, leased a facility in Woburn, Massachusetts which expired in 2016 and was not renewed.

Aggregate minimum annual lease commitments of the Company under its non-cancellable operating leases as of December 31, 2017, are as follows:

For the Year Ended December 31,		
	(in th	ousands)
2018	\$	1,798
2019		1,845
2020		1,892
2021		1,941
2022		1,991
Thereafter		3,188
Total minimum lease payments	\$	12,655

Rent expense under operating lease agreements amounted to \$1.0 million and \$1.0 million for the years ended December 31, 2017 and 2016, respectively.

As an inducement to enter into the Waltham facility lease extension, the lessor agreed to provide the Company with a construction allowance of up to \$0.9 million towards the total cost of tenant improvements. As an inducement to enter into its Lexington facility lease, the lessor agreed to provide the Company with a construction allowance of up to \$1.0 million towards the total cost of tenant improvements. The Company has recorded these costs in the consolidated balance sheet as leasehold improvements, with the corresponding liability as deferred lease incentive. These liabilities are amortized on a straight-line basis over the term of the lease as a reduction of rent expense.

License Agreements

From time to time, the Company enters into various licensing agreements whereby the Company may use certain technologies in conjunction with its product research and development.

Licensing agreements and the Company's commitments under the agreements are as follows:

Hydrogel License

In May 2005, the Company entered into an exclusive license agreement with Angiotech Pharmaceuticals (US), Inc. for the use of certain patents, patent applications, and knowledge related to the manufacture and use of a hydrogel material in conjunction with NeoCart and certain other products ("Hydrogel License Agreement"). As of December 31, 2017, the Company has paid an aggregate \$3.2 million in commercialization milestones under the terms of the Hydrogel License Agreement, which has been expensed to research and development.

Under the terms of the Hydrogel License Agreement, the Company's future commitments include:

- A one-time \$3.0 million payment upon approval of an eligible product by the FDA; and
- Single digit royalties on the net sales of NeoCart and certain other future products.

Tissue Regeneration License

In April 2001, the Company entered into an exclusive license agreement with The Board of Trustees of the Leland Stanford Junior University ("Stanford University") for the use of certain technology to develop, manufacture and sell licensed products in the field of growth and regeneration of cartilage ("Tissue Regeneration License Agreement"). The term of the Tissue Regeneration License Agreement extends to the expiration date of Stanford University's last to expire domestic or foreign patents. As of December 31, 2017, the Company has paid an aggregate \$0.8 million in patent reimbursement costs, royalty fees, and commercialization milestone payments under the terms of the Tissue Regeneration License Agreement, which have been recorded to research and development expense.

Under the terms of the Tissue Regeneration License Agreement, the Company's future commitments include:

- A one-time \$0.3 million payment upon approval of an eligible product by the FDA;
- An annual minimum non-refundable royalty fee of \$10 thousand for the life of the license that may be used to offset up to 50% of each
 earned royalty described below; and
- Low single digit royalties on net sales.

Honeycomb License

In March 2013, the Company entered into a license agreement with Koken Co., Ltd. ("Koken") and paid a fee for a non-exclusive, non-transferable and non-sublicensable right to use its know-how related to the process for manufacturing atelocollagen honeycomb sponge materials, which is used in scaffolds (the "Honeycomb License Agreement"). Under the terms of the Honeycomb License Agreement, future commitments will be based on the amount of materials supplied to the Company and may vary from period over the term of the agreement.

Tissue Processor Sub-License

In December 2005, the Company entered into an exclusive agreement to sub-license certain technology from Purpose, Co. ("Purpose"), which is owned by a stockholder of the Company ("Sub-License Agreement"). Purpose entered into the original license agreement ("Original Agreement") with Brigham and Women's Hospital, Inc. ("Brigham and Women's") in August 2001. The Original Agreement shall remain in effect for the licensed patents owned by Brigham and Women's unless extended or terminated as provided for in the agreement. The technology is to be used to develop, manufacture, use and sell licensed products that cultivate cell or tissue development. The Sub-License Agreement extends to the expiration date of the last to expire domestic or foreign patents covered by the agreement. As of December 31, 2017, the Company has paid an aggregate \$1.0 million in royalty and sub-license payments under the terms of the Sub-License Agreement.

The Sub-License Agreement was amended and restated in June 2012. Under the amended and restated agreement, the Company made Purpose the sole supplier of equipment the Company uses in its manufacturing processes, and granted Purpose distribution rights of the Company's products for certain territories. In exchange, Purpose allowed for the use of its technology (owned or licensed) and manufactured and serviced exogenous tissue processors used by the Company. Under the terms of the agreement, as amended, Purpose granted the Company: (a) exclusive rights to all of Purpose's technology (owned or licensed) related to the exogenous tissue processors, (b) continued supply of exogenous tissue processors during the Company's clinical trials, and (c) rights to manufacture the exogenous tissue processors at any location the Company chooses. In exchange for such consideration, the Company granted Purpose an exclusive license in Japan for the use of all of the Company's technology and made a payment of \$0.3 million to reimburse Purpose for development costs on a next generation tissue processor.

In May 2016, the Original Agreement was amended whereby the Company acquired the development and commercialization rights to NeoCart for the Japanese market from Purpose. Under the terms of the amended agreement, the Company assumes sole responsibility for and rights to the development and commercialization of NeoCart in Japan. In exchange for the transfer of development and commercialization rights, the Company will pay a success-based milestone to Purpose upon conditional approval of NeoCart in Japan, as well as commercial milestones and a low single digit royalty on Japanese sales of NeoCart, upon full approval, if any, in Japan

In addition to the above, the Company's future commitments under the terms of the Original Agreement and Sub-License Agreement include:

- A minimum non-refundable annual royalty fee of \$20 thousand, for the life of the license;
- An additional, non-refundable annual royalty fee of \$30 thousand from 2016 through 2019;
- \$10.2 million in potential milestone payments; and
- Low single digit royalties on net sales of a licensed product.

The OCS Agreement

In connection with its research and development, the Company received grants from the Office of Chief Scientist of the Ministry of Industry and Trade in Israel ("OCS") in the aggregate of \$1.1 million for funding the fibroblast growth factor ("FGF") program. In consideration for this grant, the Company is committed to pay royalties at a rate of 3% to 5% of the sales of sponsored products developed using the grant money, up to the amount of the participation payments received. The Company committed to pay up to 100% of grants received plus interest according to the LIBOR interest rate if the sponsored product is produced in Israel. If the manufacturing of the sponsored product takes place outside of Israel, the royalties can increase up to, but no more than, 300% of grants received plus interest based on the LIBOR interest rate, depending on the percentage of the manufacturing of sponsored product that takes place outside of Israel.

Engineering Agreement

The Company entered into an agreement with a development corporation to purchase a multi-unit bioreactor system. Pursuant to the agreement, as of December 31, 2017, the Company made total payments in an aggregate amount of \$0.6 million of which \$0.2 million was made in 2016 after acceptance of the final product. There are no additional payments due under this agreement.

Collagen Supply Agreement

In September 2015, the Company entered into an agreement with Collagen Solutions (UK) Limited (the "Supplier") to purchase soluble collagen that meets specifications provided by the Company. The initial term of the agreement is three years and will automatically renew from year to year thereafter unless otherwise terminated with at least 180 days' notice by either party. In February 2017, the Company entered into an amendment with the Supplier. Pursuant to the amendment, the Company agreed to pay the Supplier approximately \$0.1 million in exchange for eliminating the minimum annual order of material and/or services and any other amounts due Supplier. The payment of \$0.1 million will be made over the 18 months following the date of the amendment. As of December 31, 2017, the Company has paid \$30 thousand under the terms of the amendment. The remaining amount of \$70 thousand is expected to be paid over the next 6 months.

8. CAPITAL STOCK

In September 2016, the Company closed the private placement contemplated by the securities purchase agreement (the "Purchase Agreement"), dated September 15, 2016, between the Company and certain institutional and accredited investors in which the Company received gross proceeds of \$30.0 million (the "Private Placement"). The net proceeds after deducting placement agent fees and other transaction-related expenses was \$27.6 million. At the closing, the Company issued 2,596,059 shares of the Company's common stock at a per share price of \$2.25 and 24,158.8693 shares of the Company's newly-created Series A Convertible Preferred Stock ("Series A Preferred Stock"), which are convertible into approximately 10,737,275 shares of common stock. As of December 31, 2017, there were 4,605.6533 shares of Series A Preferred Stock outstanding, which remain convertible into 2,046,957 shares of the Company's common stock. As part of the Private Placement, the investors received warrants to purchase up to 13,333,334 shares of the Company's common stock at an exercise price of \$2.25 per share. The placement agent for the Private Placement, H.C. Wainwright & Co. LLC ("HCW"), and certain of its affiliates were also granted warrants to purchase 133,333 shares of the Company's common stock at an exercise price of \$2.25 per share in exchange for the services provided by HCW. The placement agent warrants were considered a financing cost of the Company and included in warrant expense within the consolidated statements of operations.

The warrants include a cashless-exercise feature that may be exercised solely in the event there is no effective registration statement, or no current prospectus available for, the resale of the shares of common stock underlying the warrants as of the six-month anniversary of the closing of the Private Placement. Upon a fundamental transaction, the holders of the warrant may require the Company to purchase any unexercised warrants in an amount equal to the Black-Scholes value of the option. A fundamental transaction is defined as a merger, sale of assets, sale of the Company, recapitalization of stock and a sale of stock whereby any owner after the transaction would own greater than 50% of the outstanding common stock in the Company. The warrants became exercisable following approval of the Private Placement by our stockholders in the fourth quarter of 2016 and expire five years after the date of such stockholder approval. The Company determined the warrants are classified as a liability on the

consolidated balance sheet because they contain a provision whereby in a fundamental transaction (as described above), the holder can elect to receive either the amount they are entitled to on an as-if-exercised basis or an amount based on the Black-Scholes value of the warrants at the time of the fundamental transaction. At the issuance date, the warrants were recorded at the fair value of \$30.7 million and approximately \$0.4 million excess of the fair value of the liability recorded for these warrants over the proceeds received was recorded as a charge to earnings in the third quarter of 2016 and is included in warrant expense within the consolidated statement of operations. In connection with the Private Placement, the Company incurred \$3.1 million in warrant expense within the consolidated statements of operations.

Concurrent with the closing of the Private Placement, the Company's Certificate of Incorporation was amended by the filing of a Certificate of Designation to create the Series A Preferred Stock. The Series A Preferred Stock has a par value of \$0.01 and each share is convertible into 444.44 shares of common stock, at a conversion price of \$2.25 per share, at the option of the holder. The Series A Preferred Stock has no voting rights and is only entitled to dividends as declared on an as-converted basis. The Series A Preferred Stock contains no liquidation preferences or redemption rights and shares in distributions of the Company on an as-converted basis with the common stock.

As part of the Private Placement, affiliates of certain members of the Company's Board of Directors purchased an aggregate of 283,046 shares of common stock, an aggregate of 2,563.1439 shares of Series A Preferred Stock and received warrants to purchase up to 1,422,221 shares of common stock at an exercise price of \$2.25 per share in the Private Placement. These amounts are included in the amounts noted above.

Common Stock-100,000,000 shares authorized

The holders of shares of common stock are entitled to one vote per share. The holders of shares of common stock are not entitled to receive dividends, unless declared by the Company's board of directors out of legally available funds, if ever.

Reserved for future issuance

The Company has reserved for future issuance the following number of shares of common stock:

	As of Dece	ember 31,
	2017	2016
Vesting of restricted stock	-	1,889
Options to purchase common stock	2,158,348	1,577,016
Common stock warrants	13,633,070	13,633,070
Total	15,791,418	15,211,975

Preferred Stock-30,000 shares authorized

Series A Convertible Preferred Stock

On September 29, 2016, the Company issued 24,158.8693 shares of newly-created Series A Convertible Preferred Stock, which were convertible into approximately 10,737,275 shares of common stock at an initial conversion price of \$2.25. The Series A Preferred Stock has a par value of \$0.01 and each share is convertible into 444.44 shares of common stock at the option of the holder. The holders of Series A Preferred Stock have no voting rights, share in both income and losses and are only entitled to dividends as declared on an as-converted basis. The Series A Preferred Stock contains no liquidation preferences or redemption rights and shares in the distribution of the Company on an as-converted basis with the common stock. The Series A Preferred Stock shall not be converted if, after giving effect to the conversion, the holder and its affiliated persons would own beneficially more than 4.99% of our common stock (subject to adjustment up to 9.99% solely at the holder's discretion upon 61 days' prior notice to us or, solely as to a holder, if such limitation is waived by such holder upon execution of the private placement agreement).

9. WARRANTS

Investor Warrants

In September 2016, in connection with the Private Placement, the Company issued common stock warrants to the investors to purchase up to 13,333,334 shares of our common stock at an exercise price of \$2.25 per share. The

warrants include a cashless-exercise feature that may be exercised solely in the event there is no effective registration statement registering, or no current prospectus available for, the resale of the shares of common stock underlying the warrants as of the six-month anniversary of the closing of the Private Placement. The warrants became exercisable following approval of the Private Placement by our stockholders in the fourth quarter of 2016 and expire five years after the date of such stockholder approval. The warrants were valued at \$2.28 per share using a Monte Carlo simulation and are marked-to-market on a quarterly basis with the change in value recorded as warrant expense or income on the consolidated statements of operations.

Placement Agent Warrants

In September 2016, in connection with the Private Placement, the Company issued HCW and certain of its affiliates warrants for the purchase of 133,333 shares of common stock at an exercise price of \$2.25 per share. The HCW warrants became exercisable following approval of the Private Placement by our stockholders in the fourth quarter of 2016 and expire five years after the date of such stockholder approval. The warrants were valued at \$2.28 per share using a Monte Carlo simulation and are marked-to-market on a quarterly basis with the change in value recorded as warrant expense or income on the consolidated statements of operations.

Affiliates of an Advisor Warrant

On July 20, 2012, the Company issued a warrant to purchase its common stock to affiliates of an advisor. The warrant provides the holders with the right to purchase an aggregate of 161,977 shares of the Company's common stock at a per share exercise price of \$0.01. The warrants are exercisable, in whole or in part, immediately upon issuance and may be exercised on a cashless basis. The warrants expire on the tenth anniversary of issuance. The fair value of the warrants as of July 20, 2012 was estimated using the OM with the following inputs: (a) risk-free interest rate of 0.22%; (b) implied volatility of the Company's common stock of 99%; and (c) the expected term to a liquidity event of 1.7 years. On December 3, 2014, the Company completed its IPO and warrants for 5,839 shares of common stock were surrendered and common stock was issued by the Company to Purpose, Co. for the warrant shares surrendered. As of December 31, 2017 and 2016, warrants to purchase an aggregate of 156,138 shares of the Company's common stock at an exercise price of \$0.01 are outstanding.

Equipment Line of Credit Warrant

In July 2014, the Company granted Silicon Valley Bank a warrant to purchase 6,566 shares of common stock at a per share exercise price of \$7.99 as discussed in Note 10. The warrant is exercisable, in whole or in part, immediately and may be exercised on a cashless basis and expires on the tenth anniversary of issuance. The fair value of the warrant as of July 9, 2014 was estimated at \$51 thousand with the following inputs: (a) risk-free interest rate of 2.58%; (b) implied volatility of the Company's common stock of 87%; (c) the expected term of 10 years. The fair value of the warrant was recorded as a debt issuance cost with a corresponding credit to additional paid-in capital.

Consulting Agreement Warrant

In March 2015, in connection with a consulting agreement entered into for an interim chief financial officer, the Company issued a common stock warrant as compensation to the consulting firm. The warrant provides the holder with the right to purchase an aggregate of 7,398 shares of the Company's common stock at a per share exercise price of \$9.75, the closing price of the Company's common stock on the date of issuance. The warrant vested and became exercisable in monthly installments over 24 months beginning September 30, 2015 and expires on the tenth anniversary of issuance. The warrant is equity classified and accounted for using the fair value approach. The fair value of the warrant is estimated using the Black-Scholes option pricing model and is subject to remeasurement at each reporting period until the measurement date is reached. On December 21, 2016, the Company terminated the consulting agreement resulting in the forfeiture of 50% (3,699) of the shares eligible for exercise under the warrant. The remaining 3,699 shares were vested and exercisable on December 31, 2017 and December 31, 2016.

10. EQUIPMENT LOAN PAYABLE

As of December 31, 2017 and 2016, the Company had the following outstanding borrowing obligations:

		December 31, 2017				mber 31, 2016
		(in thou	sands)			
Silicon Valley Bank Equipment Loan Payable	\$	178	\$	761		
Less: current portion		(178)		(583)		
Long-term debt, net	\$	-	\$	178		

In July 2014, the Company entered into a loan and security agreement with Silicon Valley Bank, which provided for a line of credit to finance certain equipment purchases up to an aggregate of \$1.8 million through March 31, 2015. The line has been fully drawn and is payable in 36 monthly installments of principal and interest, with an annual interest rate of 2.75% plus the greater of 3.25% or the prime rate in effect at the time of each draw, as published in the Wall Street Journal. The outstanding balance on the line of credit is secured by a first priority lien over all equipment purchased using the line of credit.

In accordance with the terms of the equipment line of credit, the Company issued a warrant to Silicon Valley Bank in July 2014 to purchase 6,566 shares of our common stock at an exercise price per share of \$7.99.

The equipment line of credit includes customary operating but non-financial covenants, including limitations on the Company's ability to incur additional indebtedness, issue dividends, sell assets, engage in any business other than its current business, merge or consolidate with other entities, create liens on our assets, make investments, repurchase stock in certain instances, enter into transactions with affiliates, make payments on subordinated indebtedness and transfer or encumber any collateral securing the debt.

As of December 31, 2017 and 2016, \$0.2 and \$0.8 million respectively, of borrowings were outstanding under the line of credit and the Company was in compliance with all required covenants.

11. STOCK-BASED COMPENSATION

Restricted Stock Awards and Stock Options

The Company adopted the 2012 Equity Incentive Plan, as amended ("2012 Plan") in July 2012 pursuant to which 609,389 shares of common stock were authorized for issuance to employees, officers, directors, consultants and advisors of the Company as of December 31, 2014. Upon the closing of the IPO on December 3, 2014, no further grants will be made under the 2012 Plan as the 2013 Equity Incentive Plan ("2013 Plan") replaced the 2012 Plan on this date. The 2012 Plan provided for the grant of incentive stock options, non-statutory stock options, rights to purchase restricted stock, stock appreciation rights, phantom stock awards and stock units. In connection with the issuance of restricted common stock, the Company maintains a repurchase right and shares of restricted common stock are released from such repurchase right over a period of time of continued service by the recipient. Recipients of incentive stock options shall be eligible to purchase shares of the Company's common stock at an exercise price equal to no less than the estimated fair value of such stock on the date of grant. Stock options generally vest 25% on the first anniversary of the original vesting date, with the balance vesting monthly over the remaining three years, unless they contain specific performance and/or market-based vesting provisions. The maximum term of stock options granted under the 2012 Plan is ten years.

In determining the exercise prices for options granted, the board of directors considered the fair value of the common stock as of the measurement date. The fair value of the common stock was determined by the board of directors based on a variety of different factors, including valuations prepared by third party valuation specialists, Company's financial position, the status of development efforts within the Company, the composition and ability of the current scientific and management teams, the current climate in the marketplace, the illiquid nature of the Company's common stock, arm's length sale of the Company's preferred stock, the effect of the rights and preferences of the preferred stockholders, and the prospects of a liquidity event, among others.

2013 Equity Incentive Plan

The Company's board of directors adopted the 2013 Plan in November 2013 which the stockholders approved in October 2014. The 2013 Plan provides for the grant of incentive stock options, non-statutory stock options, rights to purchase restricted stock, stock appreciation rights and stock units. In connection with the issuance of restricted common stock, the Company maintains a repurchase right and shares of restricted common stock are released from such repurchase right over a period of time of continued service by the recipient. Recipients of stock options shall be eligible to purchase shares of the Company's common stock at an exercise price equal to no less than the estimated fair value of such stock on the date of grant. Stock options generally vest 25% on the first anniversary of the original vesting date, with the balance vesting monthly over the remaining three years, unless they contain specific performance and/or market-based vesting provisions. The maximum term of stock options granted under the 2013 Plan is ten years. In June 2016, the Company's stockholders approved an amendment to the EIP to increase the number of shares of common stock available for issuance under the 2013 Plan by 300,000 shares and increase the number of shares of common stock automatically added to the 2013 Plan on January 1 of each year during the term of the 2013 Plan, starting with January 1, 2017 (the "EIP Amendment"). Following adoption of the EIP Amendment, the number of shares of common stock available for issuance under the 2013 Plan is subject to an automatic annual increase on the first day of the Company's calendar year beginning in 2017 equal to the lesser of (a) 4.0% of the total number of shares of common stock outstanding on December 31 of the prior year or, (b) the number determined by the Company's Board of Directors. Accordingly, the number of shares of common stock available for issuance under the EIP was increased by 982,841 shares effective January 1, 2017. To the extent any awards under the 2013 Plan, those

2013 Employee Stock Purchase Plan

The Company's board of directors adopted the 2013 Employee Stock Purchase Plan ("2013 ESPP") in November 2013 which the stockholders approved in October 2014. The 2013 ESPP became effective upon the closing of the IPO on December 3, 2014. The Company's 2013 ESPP qualifies under Section 423 of the Internal Revenue Code of 1986, as amended (the "Code"). Under the 2013 ESPP, 103,665 shares of the Company's common stock are authorized for issuance to eligible employees. The number of shares reserved for issuance under the 2013 ESPP is automatically increased on the first business day of each of the Company's fiscal years, commencing in 2015, by a number equal to the lowest of (a) 51,832 shares of common stock,(b) 1% of the shares of common stock outstanding on the last business day of the prior fiscal year; or (c) the number of shares determined by the Company's Board of Directors. Accordingly, the number of authorized shares of the Company's common stock authorized for issuance to eligible employees under the 2013 ESPP was increased by 51,832 shares effective January 1, 2017. The number of shares reserved under the 2013 ESPP will automatically be adjusted in the event of a stock split, stock dividend or a reverse stock split (including an adjustment to the per-purchase period share limit). The Company's 2013 ESPP permits each eligible employee to purchase common stock through payroll deductions. There was no activity under the Plan in 2017 and 2016.

Stock option activity under the 2012 and 2013 plans is summarized as follows:

	Number of Options	Weighted- Average Exercise Price	Weighted- Average Remaining Contractual Term (in years)	Aggregate Intrinsic Value thousands)
Outstanding at December 31, 2016	1,577,016	\$ 5.95	8.4	\$ 71
Granted	910,950	1.74		
Exercised	(7,497)	0.76		
Cancelled	(322,121)	4.52		
Outstanding at December 31, 2017	2,158,348	\$ 4.40	8.1	\$ 436
Vested and expected to vest at December 31, 2017	1,968,878	\$ 4.54	8.1	\$ 390
Exercisable at December 31, 2017	958,201	\$ 5.78	7.4	\$ 153

As of December 31, 2017 and 2016, the unrecognized compensation cost related to outstanding options was \$1.4 million and \$2.6 million, respectively, and is expected to be recognized as expense over approximately 1.70 years and 2.01 years, respectively. The intrinsic value of options exercised during the years ended December 31, 2017 and 2016 was \$8 thousand and \$10 thousand, respectively.

As of December 31, 2017, the weighted average grant date fair value of vested options was \$3.92 and the weighted average grant date fair value of options outstanding was \$2.72.

Additional information about the Company's stock option activity is as follows:

		Year Ended December 31,		
	2	2017		2016
Weighted-average grant date fair value per share of				
employee option grants within the year	\$	1.02	\$	1.26
Cash received upon exercise of options		6		3

Restricted stock awards under the 2012 and 2013 plans are summarized as follows:

	Number of Shares	Weighted A Grant Dat Value	e Fair
Unvested at December 31, 2016	1,889	\$	0.83
Vesting of restricted stock	(1,889)		
Unvested at December 31, 2017		\$	-

As of December 31, 2016, the unrecognized compensation cost related to restricted stock awards was \$1 thousand which was recognized as expense during the year ended December 31, 2017.

Stock-Based Compensation Expense

The Company granted stock options to employees for the years ended December 31, 2017 and 2016. The Company estimates the fair value of stock options as of the date of grant using the Black-Scholes option pricing model and restricted stock based on the fair value of the award. Stock options and restricted stock issued to non-board member, non-employees are accounted for using the fair value approach and are subject to periodic revaluation over their vesting terms.

For all periods from inception to date, stock-based compensation for all options granted and restricted stock awards are classified as research and development expense and general and administrative expense. Stock compensation expense amounted to approximately \$1.6 million and \$1.5 million for the years ended December 31, 2017 and 2016, respectively. Included in the table below is restricted stock-based compensation expense of \$1 thousand and \$2 thousand, respectively, recorded in general and administrative expense during the years ended December 31, 2017 and 2016.

Stock-based compensation is as follows:

	 Year Ended December 31,		
	2017		2016
	(in thousands)		
Research and development	\$ 411	\$	491
General and administrative	1,162		1,057
Total stock-based compensation expense	\$ 1,573	\$	1,548

The weighted-average assumptions used in the Black-Scholes option pricing model to determine the fair value of the employee stock option grants were as follows:

	Year Ended Dece	ember 31,
	2017	2016
Risk-free interest rate	2.03%	1.73%
Expected volatility	62.9%	72.5%
Expected term (in years)	6.08	6.08
Expected dividend yield	0.0%	0.0%

The weighted-average assumptions used in the Black-Scholes option pricing model to determine the fair value of the non-employee stock option grants were as follows:

	Year Ended Dece	ember 31,
	2017	2016
Risk-free interest rate	1.29%	1.57%
Expected volatility	62.3%	63.5%
Expected term (in years)	6.08	7.0
Expected dividend yield	0.0%	0.0%

Risk-free Interest Rate. The risk-free interest rate assumption is based on observed interest rates appropriate for the expected term of the stock option grants.

Expected Volatility. Due to the Company's limited operating history and lack of company-specific historical or implied volatility, the expected volatility assumption is based on historical volatilities of a peer group of similar companies whose share prices are publicly available. The peer group was developed based on companies in the biotechnology and medical device industries.

Expected Term. The expected term represents the period of time that options are expected to be outstanding. Because the Company does not have historical exercise behavior, through December 31, 2017 it determined the expected life assumption using the simplified method, which is an average of the contractual term of the option and its vesting period.

Expected Dividend Yield. The expected dividend yield assumption is based on the fact that the Company has never paid cash dividends and has no present intention to pay cash dividends.

12. INCOME TAXES

For the years ended December 31, 2017 and 2016, the Company did not record a current or deferred income tax expense or benefit due to current and historical losses incurred by the Company.

The components of loss before income taxes were as follows:

		As of December 31,			
	201	2017 20			
		(in thousands)			
U.S.	\$ (26,275) \$	(15,838)		
Foreign		(140)	(369)		
Total	\$ (2	26,415) \$	(16,207)		

A reconciliation of income tax expense (benefit) computed at the statutory federal income tax rate to income taxes as reflected in the financial statements is as follows:

	As of December 31,		
	2017	2016	
Federal income tax (benefit) at statutory rate	33.9%	34.0%	
(Increase) decrease income tax benefit resulting from:			
Permanent differences	(2.6)%	29.0%	
Net Operating Loss Limitation	0.0%	(111.1)%	
Federal Tax Rate change	(47.5)%	0.0%	
R&D Credit Limitation	0.0%	(1.5)%	
Change in valuation allowance	14.7%	48.7%	
Other	1.5%	0.9%	
Income tax expense (benefit)	0.0%	0.0%	

Deferred taxes are recognized for temporary differences between the basis of assets and liabilities for financial statement and income tax purposes. The significant components of the Company's deferred tax assets and liabilities are comprised of the following:

	As of December 31,			
	2017		2016	
	 (in thousands)			
Deferred tax assets:				
Net operating loss carryforwards	\$ 18,540	\$	16,146	
Depreciation and amortization	4,121		6,229	
Accrued expenses	2,304		2,082	
Capitalized start-up costs	7,942		10,037	
R&D credits	243		75	
Other	(12)		-	
Deferred tax assets before valuation allowance	33,138		34,569	
Valuation allowance	(33,138)		(34,569)	
Deferred tax liabilities				
IPR&D	-		-	
Change in accounting method	-		-	
	-			
Net deferred tax assets	\$ -	\$	-	

The Company has evaluated the positive and negative evidence bearing upon the realizability of its deferred tax assets. As of December 31, 2017 and 2016, based on the Company's history of operating losses, the Company has concluded that it is not more likely than not that the benefit of its deferred tax assets will be realized. Accordingly, the Company has provided a full valuation allowance for deferred tax assets as of December 31, 2017 and 2016. The valuation allowance decreased \$1.0 million during the year ended December 31, 2017, due primarily to net operating losses generated, net of the impact of a federal tax rate change of \$11.5 million. The valuation allowance decreased by \$15.7 million during the year ended December 31, 2016, due primarily to net operating losses generated and capitalized expenses. In addition, the reduction in net operating losses were related to Section 382 limits as a result in a change in ownership.

As of December 31, 2017 and 2016, the Company had U.S. federal NOL carryforwards of \$43.9 million and \$24.5 million respectively, which may be available to offset future income tax liabilities and expire at various dates through 2037. As of December 31, 2017 and 2016, the Company also had U.S. state NOL carryforwards of \$43.6 million and \$24.3 million respectively, which may be available to offset future income tax liabilities and expire at various dates through 2037. At December 31, 2017 and 2016, the Company also had \$26.3 and \$26.1 respectively, of foreign NOL carryforwards which may be available to offset future income tax liabilities, which carryforwards do not expire. Utilization of the NOL and research and development credit carryforwards may be subject to a substantial annual limitation due to ownership change limitations that have occurred or that could occur in the future, as required by Section 382 and Section 383 of the Code, as well as similar state and foreign provisions. These ownership changes may limit the amount of NOL and research and development credit carryforwards that can be utilized annually to offset future taxable income and tax, respectively. In general, an "ownership change" as defined by Section 382 of the Code results from a transaction or series of transactions over a three-year period resulting in an ownership change of more than 50 percentage points of the outstanding stock of a company by certain stockholders. The Company has completed a study to assess whether an ownership change has occurred or whether there have been multiple ownership changes since its formation. The results of this study indicated that the Company experienced ownership change, will expire unused. Accordingly, the Company has recorded NOL carryforwards net of these limitations, which are approximately \$52.9 million.

TAX REFORM

On December 22, 2017, the Tax Cuts and Jobs Act (the "TCJA") was signed into United States law. The TCJA includes a number of changes to existing tax law, including, among other things, a permanent reduction in the federal corporate income tax rate from 34% to 21%, effective as of January 1, 2018, as well as limitation of the deduction for net operating losses to 80% of annual taxable income and elimination of net operating loss carrybacks, in each case, for losses arising in taxable years beginning after December 31, 2017 (though any such net operating losses may be carried forward indefinitely). The tax rate change resulted in (i) a reduction in the gross amount of the Company's deferred tax assets recorded as of December 31, 2017, without an impact on the net amount of its deferred tax assets, which are recorded with a full valuation allowance, and (ii) no income tax expense or benefit being recognized as of the enactment date of the TCJA. The staff of the Securities and Exchange Commission issued Staff Accounting Bulletin No. 118 to address the application of U.S. GAAP in situations when a registrant does not have the necessary information available, prepared or analyzed (including computations) in reasonable detail to complete the accounting for certain income tax effects of the TCJA. In connection with the analysis of the impact of the TCJA, the Company remeasured its deferred tax assets and liabilities based on the rates at which they are expected to reverse in the future, which is generally 21% for federal tax purposes. The remeasurement of the Company's deferred tax assets and liabilities was offset by a change in the valuation allowance. Treasury is expected to issue guidance which clarifies provisions of TCJA. Additionally, state taxing agencies may issue guidance in application of the Act. The provisional amount of zero recorded as of December 31, 2017 may change as a result of additional guidance issued by one or more taxing authority.

The changes in the Company's unrecognized tax benefits are summarized as follows:

	As of December 31,			
		2017	2016	
	(in thousands)			
Unrecognized tax benefit, beginning of year	\$	562	\$	687
Increase (decrease) related to current year positions		(123)		(125)
Federal rate revision		(136)		-
Unrecognized tax benefit, end of year	\$	303	\$	562

As of December 31, 2017 and 2016, the total amount of unrecognized tax benefits was \$0.3 million and \$0.6 million, respectively which, if recognized, would favorably affect the effective income tax rate in future periods. Note that liabilities for unrecognized tax benefits have been recorded to the extent that they do not exceed the Company's available losses that are not limited as a result of ownership changes that have occurred under Section 382 of the Code. Reductions to unrecognized tax benefits for limitations on the utilization of net operating losses due to ownership changes occurring during the year has been reflected in the table as reductions based on tax positions related to the current year. The Company accrues interest and penalties related to unrecognized tax benefits as a component of its provision for income taxes. No accrued interest and penalties related to the Company's unrecognized tax benefits has been accrued as of December 31, 2017 and 2016. The Company believes that it is reasonably possible that none of its unrecognized tax benefits, may be recognized at the end of 2017. The Company or one of its subsidiaries files income tax returns in the United States and various states and Israel. The Company is subject to U.S. federal, state and local income tax examinations by tax authorities for years 2001 through present. Carryforward attributes that were generated in earlier periods remain subject to examination to the extent the year in which they were used or will be used remains open for examination. The tax years which remain subject to examination by tax authorities in Israel, as of December 31, 2017, include years 2013 through the present.

13. EMPLOYEE BENEFITS

The Company has a defined contribution 401(k) plan for employees who are at least 21 years of age. Employees are eligible to participate in the plan beginning on the first day of the calendar quarter following their date of hire. Under the terms of the plan, employees may make voluntary contributions as a percent of compensation. No matching contributions have been made by the Company since the adoption of the 401(k) plan.

14. RELATED PARTIES

Intrexon Corporation

In September 2014, the Company entered into an Exclusive Channel Collaboration agreement with Intrexon (the "Collaboration Agreement") to use Intrexon's proprietary technology for the development and commercialization of allogeneic cell therapeutics (the "Collaboration Products") to treat or repair damaged articular hyaline cartilage in humans. The term of the Collaboration Agreement commenced upon the effective date, September 30, 2014, and continues until either written notice of termination is given by the Company within ninety days, or if either party creates a material breach that cannot be remedied within sixty days.

Under the terms of the Collaboration Agreement, the Company is solely responsible for the costs to develop and commercialize any Collaboration Products with the following exceptions: (i) the establishment of certain manufacturing capabilities and facilities; (ii) the cost of basic research related to Intrexon's proprietary technology outside of costs related to the Collaboration Products; (iii) payments related to certain in-licensed third party IP; (iv) the costs of filing, prosecution and maintenance of Intrexon patents; and (v) any other costs mutually agreed upon as being the responsibility of Intrexon. As partial consideration, the Company will pay commercialization milestones totaling \$12 million, if and when achieved, and sales milestones totaling \$22.5 million, if and when achieved. The milestone payments are payable in cash or shares of the Company's common stock at the option of the Company. In the event the Company is sold prior to making any of these milestone payments and the Collaboration Agreement is transferred in the sale, the milestone payments would be payable in cash. The Company is also required to make low double digit royalty payments to Intrexon on any gross profit arising from the sale of Collaboration Products and to pay an intermediate double digit percentage of any sublicensing revenue it receives.

Under the terms of the Collaboration Agreement, the Company reimburses Intrexon for 50% of the product research and development costs with the remaining 50% due after acceptance by the FDA or equivalent regulatory authority of an Investigational New Drug Application or equivalent regulatory filing of a collaboration product or upon 90 day written notice of cancellation by the Company. Total incurred expenses were \$0 and \$3.0 million for the year ended December 31, 2017 and 2016, respectively. The total accrued expenses due Intrexon at December 31, 2017 and December 31, 2016 was \$3.0 million and \$3.0 million, respectively. Amounts are reflected as current liabilities in the consolidated balance sheet as of December 31, 2016. Amounts have been reclassified to long term liabilities in the consolidated balance sheet as of December 31, 2017, as a result of a change in circumstances, including the plans for products that we are developing as a part of the Exclusive Channel Collaboration with Intrexon. These expenses were included in research and development in the consolidated statement of operations.

Purpose, Co.

In June 2012, the Company entered into an agreement with Purpose, Co. to amend its previous agreements. In the previous agreements, Purpose, Co. granted the Company a perpetual license to its patents related to its exogenous tissue processor which is used in the development of the Company's products. In exchange, the Company granted Purpose, Co. a perpetual license to all of the Company's biotechnology and biomaterial for use in Japan. The agreement provides for Purpose, Co. to manufacture and sell machinery to the Company for cost until the Company's products become commercially viable. The Company has also agreed to pay royalties on any third-party revenue generated using Purpose, Co.'s licensed technology.

Under the June 2012 amendment, the Company received exclusive rights to all of Purpose, Co.'s technology related to the exogenous tissue processor, continued supply of exogenous tissue processors during the Company's clinical trials, and rights to manufacture the exogenous tissue processors at any location the Company chooses. In exchange for such consideration, the Company named Purpose, Co. the sole manufacturer of equipment and also clarified the geographic territories of the exclusive license that Purpose Co. was granted for use of the Company's technology. Also, the Company agreed to reimburse Purpose, Co. for \$0.3 million of development costs on a next generation tissue processer. Refer to the discussion under Note 7, *Tissue Processor Sub-License*.

In May 2016, the Company acquired the development and commercialization rights to NeoCart for the Japanese market from Purpose, Co. Under the terms of the amended agreement, the Company assumes sole responsibility for and rights to the development and commercialization of NeoCart in Japan. In exchange for the transfer of development and commercialization rights, the Company will pay a success-based milestone to Purpose upon conditional approval of NeoCart in Japan, as well as commercial milestones and a low single digit royalty on Japanese sales of NeoCart, upon full approval, if any, in Japan.

The amounts that have been paid to Purpose, Co. under this agreement were \$0.1 and \$0.1 million for the years ended December 31, 2017 and 2016, respectively.

Board of Director Affiliates

Affiliates of certain members of the Company's Board of Directors participated in the Private Placement as described in Note 8.

15. SUBSEQUENT EVENTS

On January 5, 2018, the Company received a \$10 million upfront payment from MEDINET pursuant to the License Agreement entered into with MEDINET that became effective December 21, 2017.

On January 25, 2018, the Company closed an underwritten registered direct offering of 2,691,494 shares of its common stock, which included 351,064 shares sold in connection with the exercise in full by the underwriter of its option to purchase additional shares. The total net proceeds of the offering were approximately \$5.9 million after deducting the underwriting discounts and commissions payable by the Company.

CONFIDENTIAL TREATMENT REQUESTED LICENSE AND COMMERCIALIZATION AGREEMENT

THIS LICENSE AND COMMERCIALIZATION AGREEMENT (this "Agreement") is effective as of 21st December, 2017 (the "Effective Date") by and between Histogenics Corporation., a corporation organized and existing under the laws of the State of Delaware, with offices at 830 Winter Street, 3rd Floor, Waltham, MA, 02451 ("Histogenics"), and MEDINET Co., Ltd., a corporation organized and existing under the laws of Japan, with offices at 2-3-12 Shinyokohama, Kohoku-ku, Yokohama-shi, Kanagawa-ken, Japan ("MEDINET") (each, a "Party" and together, the "Parties").

WHEREAS, Histogenics is a regenerative medicine company focused on developing and commercializing products in various human indications;

WHEREAS, MEDINET is a regenerative medicine company focused on developing and commercializing products in various human therapeutic areas;

WHEREAS, subject to the terms and conditions herein, Histogenics desires to grant to MEDINET a license under certain patents, patent applications, know-how, and technology to develop and commercialize certain therapeutic products to replace or repair damaged, worn, or defective cartilage, and MEDINET desires to obtain such license, on the terms and conditions set forth in this Agreement.

NOW, THEREFORE, in consideration of the mutual covenants contained in this Agreement, and other good and valuable consideration, the receipt and sufficiency of which are hereby acknowledged, the Parties agree as follows:

ARTICLE I. DEFINITIONS

As used in this Agreement, the following terms shall have the meanings set forth below:

Section 1.01 "Affiliate" shall mean with respect to either one of the Parties, any person, firm, trust, partnership, corporation or other entity or combination thereof which directly or indirectly: (a) controls said Party; (b) is controlled by said Party; or (c) is under common control with said Party; the terms "control" and "controlled" as used in this definition, meaning ownership of fifty percent (50%) or more, including ownership by one or more trusts with substantially the same beneficial interests, of the voting and equity rights of such person, firm, trust, partnership, corporation or other entity or combination thereof or the power to direct the management of such person, firm, trust, partnership, corporation or other entity or combination thereof.

Section 1.02 "**Applicable Law**" shall mean all laws, statutes, ordinances, rules, regulations, writs, judgments, decrees, injunctions (whether preliminary or final), orders and other pronouncements having the effect of law of any Governmental Authority that may be in effect from time to time. For clarity, Applicable Law includes GCP, GLP, and GMP.

GDSVF&H\

US-DOCS\97178923.5

1

CONFIDENTIAL TREATMENT REQUESTED

Section 1.03 "**Arising IP**" shall have the meaning set forth in Section 8.01(a).

Section 1.04 "BLA" shall mean a Biologics License Application filed with or submitted to the FDA pursuant to 21 C.F.R. Parts 600-680 (or the foreign equivalent filed with or submitted to the PMDA or other relevant Regulatory Authority pursuant to Applicable Laws).

Section 1.05 "Biopsy Kit" shall mean ****.

Section 1.06 "**Business Day**" shall mean any Monday, Tuesday, Wednesday, Thursday or Friday that is not a public holiday in the USA or Japan in which MEDINET is actively carrying out Development or Commercialization activities with respect to Product.

Section 1.07 "Calendar Quarter" shall mean a period of three (3) consecutive months corresponding to the calendar quarters commencing on the first day of January, April, July or October, except that the first Calendar Quarter of the Term shall commence on the Effective Date and end on the day immediately prior to the first to occur of January 1, April 1, July 1 or October 1 after the Effective Date and the last Calendar Quarter shall end on the last day of the Term.

Section 1.08 "Calendar Year" shall mean a period of twelve (12) consecutive months corresponding to the calendar year commencing on the first day of January, except that the first Calendar Year of the Term shall commence on the Effective Date and end on December 31 of the year in which the Effective Date occurs and the last Calendar Year of the Term shall commence on January 1 of the year in which the Term ends and end on the last day of the Term.

Section 1.09 "**Cellular and Tissue-based Product**" shall mean a product that falls within the definition of Article 2, Paragraph 9 of the Law on Securing Quality, Efficacy and Safety of Products Including Pharmaceuticals and Medical Devices of Japan (Act No. 145 of 1960, as amended).

Section 1.10 "Challenge" shall mean, with respect to any Patents, to contest the validity or enforceability of any such Patents, in whole or in part, in any court, arbitration proceeding or other tribunal, including without limitation the United States Patent and Trademark Office and the United States International Trade Commission. For the avoidance of doubt, the term "contest" includes (a) filing an action under 28 U.S.C. §§ 2201-2202 seeking a declaration of invalidity or unenforceability of any such Patents; (b) filing, or joining in, a petition under 35 U.S.C. § 311 to institute inter partes review of any such patents or any portion thereof; (c) any foreign equivalent of subsection (a) or (b) in the Territory; or (d) filing or commencing any opposition, nullity or similar proceedings challenging the validity of any such Patents in any country outside the United States; but excludes (v) filing a request under 35 U.S.C. § 302 for re-examination of any such Patents; (w) filing a request under 35 U.S.C. § 251 for a reissue of any such Patents; (x) filing, or joining in, a petition under 35 U.S.C. § 321 to institute post-grant review of any such Patents or any portion thereof; (y) provoking or becoming

GDSVF&H\

2

****Certain information has been omitted and filed separately with the Commission. Confidential treatment has been requested with respect to the omitted portions.

US-DOCS\97178923.5

CONFIDENTIAL TREATMENT REQUESTED

a party to an interference with an application for any of the Patents pursuant to 35 U.S.C. § 135; or (z) any foreign equivalents of subsection (v) through (y) applicable in the Territory outside the United States.

- Section 1.11 "Clinical Development" shall mean the conduct of Clinical Trials for a Product.
- Section 1.12 "Clinical Trial" shall mean any of a Phase 1 Clinical Trial, Phase 2 Clinical Trial, or Phase 3 Clinical Trial.
- Section 1.13 "Commercialize" shall mean any and all activities directed to the promotion, marketing, distribution or sale (and offer for sale) for a product. "Commercializing" and "Commercialization" shall have corresponding meanings.
- Section 1.14 "Commercially Reasonable Efforts" shall mean efforts and resources typically used by biotechnology companies similar in size and scope to perform the obligation at issue, which efforts shall not be less than those efforts made with respect to other products at a similar stage of development or in a similar stage of product life, with similar developmental risk profiles, of similar market and commercial potential, taking into account the competitiveness of the market place, the proprietary position of the products, the regulatory structure involved, the profitability of the applicable products.
- Section 1.15 "Confidential Information" shall mean all secret, confidential or proprietary information, Know-How or data, whether provided in written, oral, graphic, video, computer or other form, that (a) is provided by one Party (the "Disclosing Party") to the other Party (the "Receiving Party") that is marked or otherwise identified as confidential or that by its nature a reasonable person would understand to be confidential in connection with this Agreement, including all scientific, preclinical, clinical, regulatory, process, formulation, manufacturing, marketing, financial and commercial information or data. Notwithstanding the foregoing sentences, Confidential Information shall not include any information that:
- (a) was already known to the Receiving Party (other than under an obligation of confidentiality) at the time of disclosure by the Disclosing Party to the extent such Receiving Party has contemporaneous documentation or other competent evidence to that effect;
- (b) was generally available to the public or otherwise part of the public domain at the time of its disclosure to the Receiving Party;
- (c) became generally available to the public or otherwise part of the public domain after its disclosure, other than through any act or omission of a Party in breach of such Party's confidentiality obligations under this Agreement;
- (d) were subsequently lawfully disclosed to the Receiving Party by a Third Party who had no obligation to the Disclosing Party not to disclose such information to others; or
- (e) were independently discovered or developed by or on behalf of the Receiving Party without the use of, reliance on or reference to the Confidential Information belonging to

GDSVF&H\

US-DOCS\97178923.5

3

the other Party and the Receiving Party has contemporaneous documentation or other competent evidence to that effect.

Section 1.16 "Control" and its correlative terms, "Controlled" or "Controls", shall mean, with respect to any intellectual property right or information (including tangible embodiments thereof), that a Party owns or has a license or sublicense to such item or right, and has the ability to grant access, license or sublicense in or to such right without violating the terms of any agreement or other arrangement with any Third Party and without causing such Party to incur payment obligations to a Third Party by reason of the granting of a license thereunder (unless the other Party agrees to bear such payment obligations to the extent arising from the grant of a right or license thereunder to such other Party).

Section 1.17 ****.

Section 1.18 "**Develop**" shall mean the conduct of Development activities.

Section 1.19 "**Development**" shall mean all activities relating to obtaining Regulatory Approval of a Product, including without limitation Clinical Development.

Section 1.20 "**Directly Competing Product**" shall mean any Cellular and Tissue-based Product (other than a Product that is the subject of the licenses and sublicenses from Histogenics to MEDINET in this Agreement) for use in the Field. For clarity, ****, would not be considered to be Directly Competing Products under this Agreement.

Section 1.21 "FDA" shall mean the US Food and Drug Administration, and any successor or replacement agency.

Section 1.22 "Field" shall mean ****.

Section 1.23 "**First Commercial Sale**" shall mean, with respect to any Product, the first arm's length sale for monetary value by MEDINET, its Affiliate, or its Sublicensees to a Third Party for end use or consumption by the general public of such Product in the Territory; provided, however, that in no event shall any sale or distribution of a Product for use in a Clinical Trial or otherwise any sales prior to receipt of all Regulatory Approvals necessary to commence regular commercial sales be deemed a First Commercial Sale.

Section 1.24 "GCP" or "Good Clinical Practice" shall mean the then-current good clinical practice applicable to the Clinical Development of a Product under Applicable Law in an applicable country or territory.

GDSVF&H\

4

****Certain information has been omitted and filed separately with the Commission. Confidential treatment has been requested with respect to the omitted portions.

- Section 1.25 "GCTP" or "Good Gene, Cellular, and Tissue-based Products Manufacturing Practice" shall mean good gene, cellular, and tissue-based products manufacturing practice required under the GCTP Ordinance of Japan (Ordinance issued by the MHLW No. 93 of 2014) and the requirements thereof.
- Section 1.26 "GLP" or "Good Laboratory Practices" shall mean good laboratory practices required under the regulations set forth in 21 C.F.R. Part 58, as in effect during the Term, and the requirements thereunder imposed by the FDA, the PMDA and the equivalent thereof in any jurisdiction.
- Section 1.27 "GMP" or "Good Manufacturing Practices" shall mean the current good manufacturing practices required under the applicable regulations set forth in 21 C.F.R. Subchapter C (Drugs) and Subchapter H (Medical Devices), including without limitation Parts 210–211, 808, 812, and 820, and the requirements thereunder imposed by the FDA, the PMDA and the equivalent thereof in any jurisdiction, and the laws, regulations, guidelines, guidance, pharmaceutical industry standards and requirements in force from time to time that apply to the manufacture of each Product in any jurisdiction.
- Section 1.28 "Governmental Authority" shall mean (a) any court, tribunal, arbitrator, agency, department, administration, legislative body, commission, official or other instrumentality of any government of any country or jurisdiction, (b) a federal, state, province, county, city or other political subdivision thereof, or (c) any supranational body. For clarity, all Regulatory Authorities are considered Governmental Authorities.
- Section 1.29 "**IFRS**" shall mean the International Financial Reporting Standards, developed and maintained by the International Accounting Standards Board.
- Section 1.30 "**Indirect Taxes**" shall mean Value Added Taxes, sales taxes, consumption taxes and other similar taxes.
- Section 1.31 "**Initiation**" of a Clinical Trial shall mean use in the first human subject in the relevant Clinical Trial of a Product.
- Section 1.32 "**Know-How**" shall mean all technical, scientific and other know-how and information, trade secrets, knowledge, technology, methods, processes, practices, formulae, instructions, skills, techniques, procedures, ideas, concepts, designs, drawings, specifications, data, results and other material (together with all improvements to any of the foregoing), in each case that is secret and substantial.
- Section 1.33 "**Licensed Know-How**" shall mean all Know-How Controlled by Histogenics as of the Effective Date or that comes into Control of Histogenics during the Term that is necessary to make, have made, use, offer for sale, sell, import, export, and otherwise Develop and Commercialize any Product pursuant to the terms and conditions of this Agreement.

GDSVF&H\

5

****Certain information has been omitted and filed separately with the Commission. Confidential treatment has been requested with respect to the omitted portions.

Section 1.34	"Licensed Patents" shall mean all	Patents Controlled by Histog	genics as of the E	Effective Date or that
comes into Control of Histo	ogenics during the Term necessary t	o make, have made, use, off	fer for sale, sell,	import, export, and
otherwise Develop and Com	nmercialize any Product pursuant to t	the terms and conditions of tl	his Agreement.	Exhibit A sets forth
the Licensed Patents existing	g as of the Effective Date and shall be	e amended as necessary therea	after.	

- Section 1.35 "Licensed Technology" shall mean the Licensed Patents and Licensed Know-How.
- Section 1.36 "**Licensed Trademarks**" shall mean all Trademarks that are (a) Controlled by Histogenics as of the Effective Date or that comes into Control of Histogenics during the Term and (b) used by Histogenics in connection with Histogenics' Commercialization of Products in the Field and outside of the Territory.
- Section 1.37 "**Master Quality, Supply and Pharmacovigilance Agreement**" shall mean the agreement first described in Section 6.01.
- Section 1.38 "**MEDINET IP**" shall mean all Patents, Know-How, or other intellectual property rights based on this Agreement that are Controlled by MEDINET or its Affiliates (a) prior the Effective Date or (b) that comes in Control of MEDINET or its Affiliates after the Effective Date based on this Agreement that is neither (i) Licensed Technology, nor (ii) Arising IP.
 - Section 1.39 "MHLW" shall mean the Ministry of Health, Labor and Welfare of Japan.
- Section 1.40 "**NDA**" shall mean a New Drug Application filed with or submitted to the FDA pursuant to 21 C.F.R. Part 314 (or the foreign equivalent filed with or submitted to the PMDA or other relevant Regulatory Authority pursuant to Applicable Laws).
- Section 1.41 "**Net Sales**" shall mean **** by MEDINET or its Sublicensees to Third Parties, less the following deductions, accounted for in accordance with IFRS:
 - (a) ****;
 - (b) ****;
 - (c) ****

GDSVF&H\

6

****Certain information has been omitted and filed separately with the Commission. Confidential treatment has been requested with respect to the omitted portions.

- (d) ****;
- (e) ****; and
- (f) ****.

Net Sales shall not be imputed to ****. For the avoidance of doubt, in the case of any transfer of any Product between or among MEDINET and its Sublicensees for resale, Net Sales shall be determined based on the sale made by such Sublicensee to a Third Party. In the case of any sale for value, such as barter or counter-trade, of a Product, or part thereof, other than in an arm's length transaction exclusively for cash, Net Sales shall be deemed to be the Net Sales at which substantially similar quantities of such Product are sold for cash in an arm's length transaction in the Territory.

Section 1.42 "Patents" shall mean (a) all patents or patent applications, including any continuations, continuations-in-part (to the extent relating to existing patents or patent applications and not to any new subject matter), divisions, provisional, converted provisional, continued prosecution or substitute applications, (b) any patent issued with respect to any of the foregoing patent applications, including utility models, petty patents, innovation patents and design patents and certificates of invention, (c) any reissue, reexamination, renewal, restoration or extension (including any supplementary protection certificate and the like) of any of the foregoing patents or patent applications, (d) any confirmation patent or registration patent or patent of addition based on any such patent, (e) any similar rights, including so-called pipeline protection or any importation, revalidation, confirmation or introduction patent or registration patent or patent of additions to any of such foregoing patent applications and patents, and (f) all foreign counterparts of any of the foregoing, or as applicable portions thereof or individual claims therein.

Section 1.43 "PMDA" shall mean the Pharmaceuticals and Medical Devices Agency of Japan.

Section 1.44 "**Phase 1 Clinical Trial**" shall mean any clinical study conducted on human subjects with primary endpoints to establish that a pharmaceutical product is reasonably safe for continued testing and to support its continued testing in Phase 2 Clinical Trials. Phase 1 Clinical Trials shall include without limitation those trials designated as "Phase 1a Clinical Trials" or "Phase 1b Clinical Trials."

7

GDSVF&H\

- Section 1.45 **"Phase 2 Clinical Trial"** shall mean any clinical study that is not intended to be used as a pivotal study for purposes of seeking Regulatory Approval and that is conducted on human subjects who have the relevant disease or condition with primary endpoints to establish the efficacy of a Product for its intended use and to define warnings, precautions, and adverse reactions that may be associated with the pharmaceutical product in the dosage range to be prescribed.
- Section 1.46 **"Phase 3 Clinical Trial"** shall mean any clinical study intended or used as a pivotal study for purposes of seeking Regulatory Approval, which study is conducted on sufficient numbers of human patients to establish that a pharmaceutical product is safe and efficacious for its intended use, to define warnings, precautions, and adverse reactions that are associated with the pharmaceutical product in the dosage range to be prescribed, and at a standard suitable to obtain Regulatory Approval or label expansion of such pharmaceutical product.
 - Section 1.47 "**Product**" shall mean (a) **** and (b) ****.
- Section 1.48 "**Regulatory Approval**" shall mean any and all approvals (including applicable pricing and reimbursement approvals), licenses, registrations, permits or authorizations issued, granted and/or approved by any Regulatory Authority, necessary to commercially distribute, sell or market a product in a country or territory, including any: (a) any conditional or accelerated approval or adaptive licensing approval; (b) approval for a product (including any supplements and amendments thereto); (c) pre- and post-approval marketing approvals or authorizations (including any manufacturing approval or authorization related thereto); (d) labeling approval; and (e) technical, medical and scientific licenses.
- Section 1.49 "**Regulatory Authority**" shall mean any national, supranational, regional, state or local regulatory agency, administration, department, bureau, commission, council or other governmental entity involved in the granting or receipt of Regulatory Approvals. For clarity, all Regulatory Authorities are considered Governmental Authorities.
- Section 1.50 "**Regulatory Documentation**" shall mean all (a) applications, registrations, licenses, authorizations and Regulatory Approvals; (b) correspondence and/or reports submitted to or received from Regulatory Authorities (including minutes and official contact reports relating to any communications with any Regulatory Authority) and all supporting documents with respect thereto, including all adverse event files and complaint files; and (c) clinical, chemistry, manufacturing and controls and other data contained or relied upon in any of the foregoing.
- Section 1.51 "**Senior Officer**" shall mean the Chief Executive Officer of Histogenics and the Chief Executive Officer of MEDINET or the functional successor in their respective organizations, or their respective designees.

GDSVF&H\

8

****Certain information has been omitted and filed separately with the Commission. Confidential treatment has been requested with respect to the omitted portions.

- Section 1.52 "**Sublicensee**" shall mean a Third Party or Affiliate to whom MEDINET has granted a sublicense in accordance with the terms and conditions of this Agreement under the licenses or sublicenses granted by Histogenics to MEDINET in Section 2.01 herein.
 - Section 1.53 "**Territory**" shall mean Japan.
 - Section 1.54 "Third Party" shall mean any Person who is not a Party or an Affiliate of a Party.
- Section 1.55 "**Trademark**" shall mean any word, name, symbol, color, shape, designation or any combination thereof, including any trademark, service mark, trade name, brand name, sub-brand name, trade dress, product configuration, program name, delivery form name, certification mark, collective mark, logo, tagline, slogan, design or business symbol, that functions as an identifier of source or origin, whether or not registered and all statutory and common law rights therein and all registrations and applications therefor, together with all goodwill associated with, or symbolized by, any of the foregoing.
- Section 1.56 "**Transfer Price**" shall mean, with respect to a unit of a particular Product and Biopsy Kit, the per unit price (including ****) as set forth on Exhibit B hereto.
- Section 1.57 "US" and "USA" shall mean the United States of America, including all of its territories and possessions.
 - Section 1.58 "USD" shall mean United States Dollars.
- Section 1.59 "Value Added Tax" shall mean any value added, goods and services or similar tax chargeable on the supply or deemed supply of goods or services under applicable legislation; in each event, including any interest, penalties or other additions to tax thereon; but, in each event, excluding any US sales tax.
- Section 1.60 Interpretation. Unless the context of this Agreement otherwise requires: (a) words of one gender include the other gender; (b) words using the singular or plural number also include the plural or singular number, respectively; (c) the terms "hereof," "herein," "hereby," and other similar words refer to this entire Agreement; (d) the words "include", "includes", and "including" when used in this Agreement shall be deemed to be followed by the words "without limitation", unless otherwise specified; (e) the terms "Article" and "Section" refer to the specified Article and Section of this Agreement (unless clear from the context that it refers to an Article or Section of some other document); (f) "or" has the inclusive meaning represented by the phrase "and/or"; (g) the words "will" and "shall" shall have the same meaning; and (h) references to an Applicable Law include any amendment or modification to such Applicable Law and any rules or regulations issued thereunder, whether such amendment or modification is made, or issuance of such rules or regulations occurs, before or, only with respect to events or developments occurring or actions taken or conditions existing after the date of such

GDSVF&H\

9

****Certain information has been omitted and filed separately with the Commission. Confidential treatment has been requested with respect to the omitted portions.

amendment, modification or issuance, after the date of this Agreement, but only to the extent such amendment or modification, to the extent it occurs after the date hereof, does not have a retroactive effect. Whenever this Agreement refers to a number of days, unless otherwise specified, such number shall refer to calendar days.

ARTICLE II. LICENSE

Section 2.01 Licenses and Sublicenses Granted by Histogenics.

- License and Sublicenses. Subject to the terms of this Agreement, Histogenics hereby grants to MEDINET, and MEDINET hereby accepts, an exclusive (including with regard to Histogenics and its Affiliates, except with respect to the retained rights set forth in Section 2.01(d)), royalty-bearing, sublicensable (through multiple tiers, but only to the extent permitted pursuant to Section 2.01(b)) license (or sublicense, in the case of Patents Histogenics Controls as a licensee) under Histogenics' right, title and interest in, to and under (i) the Licensed Technology, and (ii) the Arising IP to conduct Clinical Development for, make, have made, use, offer for sale, sell, import, export, and otherwise Commercialize (collectively, "Exploit" or, as applicable, "Exploitation") the Products in the Field in the Territory. For the avoidance of doubt, MEDINET shall have the right to conduct or have conducted Clinical Development and make or have made Commercialization of the Product by Third Parties, including but not limited to contract research organizations ("CROs") and/or contract sales organizations ("CSOs"). Histogenics shall make available to MEDINET the documents set forth in Exhibit A within 30 days after the Effective Date and shall, as soon as reasonably practicable but in no event later than 45 days following a reasonable request from MEDINET, update such documents and provide new data, materials, information and documents relating to the Licensed Technology and the Arising IP (including, without limitation, nonclinical data, clinical data, communication with the Regulatory Authority, IND, NDA, safety).
- (b) <u>Sublicensing.</u> MEDINET shall have the right to grant sublicenses, through multiple tiers, under the licenses and sublicenses granted to MEDINET under Section 2.01(a), to its Affiliates without the prior consent of, but with written notice to, Histogenics. MEDINET shall have the right to grant sublicenses, through multiple tiers, under the licenses and sublicenses granted to MEDINET under Section 2.01(a), to Third Parties only with the prior written consent of Histogenics, which consent shall not be unreasonably withheld. For clarity, reasonable bases for Histogenics to withhold consent for such a sublicense may include but not be limited to (i) not wanting a sublicense to be granted to one of Histogenics' competitors, or (ii) reasonable questions about a potential Sublicensee's ethics, reputation or track record of compliance with Applicable Laws. MEDINET shall ensure that all Sublicensees comply with all terms and conditions of this Agreement. MEDINET shall remain liable for any action or failure to act by any Sublicensee that would constitute a breach of this Agreement if such action or failure were committed by MEDINET.

GDSVF&H\

US-DOCS\97178923.5

10

- (c) <u>No Implied Rights or License</u>. Except as otherwise expressly provided herein, (i) Histogenics grants no other right or license to MEDINET, including any rights or licenses under the Licensed Technology, Arising IP, or any other Patents, Know-How, or intellectual property rights Controlled by Histogenics and (ii) MEDINET grants no other right or license to Histogenics, including any rights or licenses under the MEDINET IP.
- (d) <u>Rights Retained by Histogenics</u>. Notwithstanding the foregoing, Histogenics retains the right under (a) the Licensed Technology and (b) Histogenics' rights in the Arising IP to (i) research, Develop, use, sell, offer for sale, have sold, distribute, import, export, and otherwise Commercialize Products outside the Field and in the Territory and/or outside the Territory, (ii) to conduct Clinical Development of the Products within the Territory for the sole purpose of supporting Regulatory Approvals of the Products outside the Field and in the Territory and/or outside the Territory and (iii) to conduct any other activities expressly assigned to Histogenics under this Agreement and the Master Quality, Supply and Pharmacovigilance Agreement.
- Section 2.02 **Trademark License.** Histogenics hereby grants to MEDINET an exclusive, royalty-free, license for MEDINET to use the Licensed Trademarks in connection with MEDINET's Commercialization of Products in the Field and the Territory during the Term. Such license shall only be sub-licensable to Third Parties with the prior written consent of Histogenics.
- Section 2.03 **Non-Compete.** During the Term, MEDINET shall not (and shall ensure that its Affiliates and Sublicensees shall not) Commercialize any Directly Competing Product. For the avoidance of doubt, CROs and CSOs and other subcontractors engaged pursuant to Section 2.01 shall not be subject to this non-compete provision.

ARTICLE III. GOVERNANCE

Section 3.01 **Establishment of JOC**. Within sixty (60) days of the Effective Date, the Parties shall establish a Joint Operating Committee (the "**Joint Operating Committee**" or "**JOC**") consisting of four members, with two representatives to be designated by each Party. The initial members of the JOC will be nominated by the Parties promptly following the Effective Date. Such representatives shall be individuals suitable in seniority and scientific experience and having delegated authority to make decisions of the JOC with respect to matters within the scope of the JOC's responsibilities. The JOC shall operate in accordance with the provisions of this Article III, and shall have no authority to alter, amend or waive the terms and conditions of this Agreement, including any payment conditions or terms, periods for performance, or obligations of the Parties. A Party may change one or more of its representatives serving on the JOC at any time upon written notice to the other Party. At its meetings, the JOC shall discuss the matters described below.

Section 3.02 **Responsibilities of JOC.** The JOC shall perform the following functions:

GDSVF&H\

11

****Certain information has been omitted and filed separately with the Commission. Confidential treatment has been requested with respect to the omitted portions.

- (a) consult regarding a mutually agreed-upon clinical development plan outlining the Clinical Development activities to be conducted by MEDINET for the Products in the Territory (the "Clinical Development Plan") within ninety (90) days after the Effective Date
- (b) consult regarding a mutually agreed-upon commercialization plan outlining the Commercialization activities to be conducted by MEDINET for the Products in the Territory (the "Commercialization Plan") by at least one Calendar Quarter prior to the anticipated First Commercial Sale of a Product in any country within the Territory;
- (c) consult regarding the activities to be conducted by MEDINET pursuant to the Clinical Development Plan and Commercialization Plan;
- (d) review and update the Clinical Development Plan and Commercialization Plan as the JOC agrees to do so from time to time, but in any event at least once per year; and
- (e) share information regarding research and development of Product, including, without limitation, new technology, additional indications of Product and new product.
- Section 3.03 **Clinical Development Plan**. The Clinical Development Plan shall specify, among other things, the specific Clinical Trials to be performed by or on behalf of MEDINET in connection with the activities conducted under the Clinical Development Plan.
- Section 3.04 **Commercialization Plan**. The Commercialization Plan shall specify details typical of other commercialization plans in the pharmaceutical/biotechnology industry, including without limitation ****.
- Section 3.05 **Co-Chairs**. Each Party shall designate one of its representatives on the JOC to co-chair the meetings for the JOC (each, a "Co-Chair"). The Co-Chairs shall coordinate and prepare the agenda for, and ensure the orderly conduct of, the meetings of the JOC. The Co-Chairs shall solicit agenda items from the JOC members and provide an agenda, along with appropriate information for such agenda, reasonably in advance of any meeting. Such agenda shall include all items requested by either Co-Chair for inclusion therein. In the event the Co-Chairs or another JOC member from either Party is unable to attend or participate in a meeting of the JOC, the Party whose Co-Chair or member is unable to attend may designate a substitute co-chair or other representative for the meeting upon written notice to the other Party. In addition to the Co-Chairs, MEDINET may designate one or more persons who will act as a member of the office of the JOC. The members of the office may work within MEDINET's business premises and support Co-Chairs of the JOC.
- Section 3.06 **Meetings**. The JOC shall meet at least quarterly each year of the Term. JOC meetings may be conducted by telephone, videoconference or in person; provided, that in each year of the Term, the JOC shall meet in person at least once. Each Party shall be responsible for the cost of such Party's own personnel and for its own expenses in attending such

GDSVF&H\

12

****Certain information has been omitted and filed separately with the Commission. Confidential treatment has been requested with respect to the omitted portions.

meetings and carrying out the other activities contemplated under this Article III. As appropriate, the JOC may invite a reasonable number of non-voting employees, consultants and scientific advisors to attend its meetings as non-voting observers; provided that such invitees are bound by confidentiality obligations at least as stringent as the provisions set forth herein. Each Party may also call for special meetings of the JOC to discuss particular matters requested by such Party. The Co-Chairs shall provide the members of the JOC with no less than ten (10) Business Days' notice of each regularly scheduled meeting and, to the extent reasonably practicable under the circumstances, no less than five (5) Business Days' notice of any special meetings called by either Party.

Section 3.07 **Minutes**. Minutes will be kept in English of all JOC meetings by one of the Co-Chairs of the JOC (or his or her designees) on a rotating basis and sent to all members of the JOC by e-mail for review and approval within thirty (30) days after each such meeting. The JOC shall formally accept the minutes of the previous meeting at or before the next meeting of the JOC. Minutes will be deemed approved unless any member of the JOC objects to the accuracy of such minutes by providing written notice to the other members of the JOC prior to the next meeting of the JOC. Minutes shall list action items and shall designate any issues that need to be resolved by the JOC or applicable resolution process. In the event of any objection to the minutes that is not resolved by mutual agreement of the Parties, such minutes will be amended to reflect such unresolved dispute.

Section 3.08 **Decision Making within JOC**. Decisions of the JOC shall be made by unanimous vote, with each Party's representatives collectively having one (1) vote. In order to make any decision, the JOC must have present (in person or via telephone or videoconference) and voting at least one (1) representative of each Party.

Section 3.09 **Referral to Senior Officers.** If the JOC cannot resolve a matter within its jurisdiction within thirty (30) days, after it begins discussing any such delegated matter (a "**Committee Deadlock**"), then the JOC shall escalate such Committee Deadlock to the Senior Officers for resolution. If following consideration by the Senior Officers there is still no consensus, then within thirty (30) days (or such longer period as the Senior Officers may agree upon), ****. Notwithstanding the foregoing, in no event shall ****.

Section 3.10 **Limitation of Powers**. The JOC will have only the powers as are specifically delegated to it under this Agreement. The JOC is not a substitute for the rights of the

GDSVF&H\

13

****Certain information has been omitted and filed separately with the Commission. Confidential treatment has been requested with respect to the omitted populous

Parties under this Agreement and is intended to coordinate and facilitate the activities of the Parties during the Term. The JOC will have no power to amend this Agreement.

ARTICLE IV. DEVELOPMENT, COMMERCIALIZATION & DILIGENCE

Section 4.01 **Development and Commercialization**. Without limiting and subject to Histogenics' obligations under this Agreement, MEDINET shall be solely responsible for the Clinical Development (in accordance with the Clinical Development Plan) and Commercialization (including without limitation booking sales of Product and pricing and reimbursement activities) of the Products in the Field and in the Territory at is sole cost and expense. During the Term, MEDINET, through the JOC, shall provide a reasonably detailed summary report of the activities it has conducted under the Clinical Development Plan to Histogenics every six (6) months setting out progress made by MEDINET regarding the Clinical Development and/or Commercialization (as applicable) of the Products and MEDINET's future plans and objectives relating thereto. MEDINET shall have the right to contract with Third Parties, including but not limited to contract CROs and/or CSOs, or designate a clinical trial administrator to conduct the Clinical Development (including, without limitation, clinical trials) and Commercialization (including, without limitation, promotion). Where MEDINET contracts with a CRO, CSO or other Third Party, or designates a clinical trial administrator to conduct the Clinical Development or Commercialization, MEDINET shall notify Histogenics of such fact.

Section 4.02 ****. At all times, all sales of Product by MEDINET must be ****. ****. If, at any time, Histogenics believes that MEDINET may be selling Product in a manner involving product bundling, multi-product tenders, or other circumstances in which ****, Histogenics may bring this concern to MEDINET's attention and the Parties will discuss the issue in good faith. If, following such discussions, Histogenics still has concerns, Histogenics may commence arbitration provisions under Section 12.03 of this Agreement, focused on the narrow question of whether or not ****. In the event that through such arbitration it is reasonably determined that MEDINET's ****, Histogenics may terminate this Agreement pursuant to Section 9.04. For the avoidance of doubt, where the Product is on the National Health Insurance Drug Price List, the ****.

Section 4.03 **Regulatory Affairs**.

(a) <u>Generally.</u> Except for and subject to responsibilities of Histogenics described in 4.03(b) below, MEDINET shall own, and be responsible for preparing, seeking, submitting and maintaining, all regulatory filings and Regulatory Approvals for Products in the Field and in the

GDSVF&H\

14

****Certain information has been omitted and filed separately with the Commission. Confidential treatment has been requested with respect to the omitted portions.

Territory, including preparing all reports necessary as part of a regulatory filing or Regulatory Approval or application therefore. Except to the extent prohibited by Applicable Law, all Regulatory Documentation (including all Regulatory Approvals) relating to the Products in the Field and in the Territory shall be owned by and shall be the sole property and held in the name of MEDINET, its Affiliates, or Sublicensees. MEDINET shall have the sole right to conduct and control all interactions and communications with any Governmental Authority relating to any Product, or the Exploitation thereof, in the Field and in the Territory, at MEDINET's sole cost and expense except for the activities listed in the Section 4.03(b) which should be undertaken by Histogenics at its sole cost and expense. Except as expressly set forth in this Section 4.03, no rights to any regulatory filings, Regulatory Approvals, or Regulatory Documentation Controlled by Histogenics both (i) outside of the Field and in the Territory and (ii) outside of the Territory in any field of use with respect to Products are granted by Histogenics to MEDINET.

(b) Responsibility of Histogenics,

- (i) Upon MEDINET's reasonable request and as reasonably detailed and agreed upon in the Parties' agreed Clinical Development Plan to be developed by the JOC, and at Histogenics' sole cost and expense, Histogenics shall provide MEDINET with reasonable assistance in connection with the preparation and review for filing of Regulatory Documentation for the Product in the Field and in the Territory. In addition, Histogenics shall provide MEDINET, at MEDINET's cost and expense, with additional reasonable assistance beyond that agreed by the JOC as set forth in the Clinical Development Plan. It is anticipated that the Clinical Development Plan shall detail an agreed level of support Histogenics shall provide in connection with:
 - (1) ****;
 - (2) ****; and
 - (3) ****.
- (ii) Histogenics shall use Commercially Reasonable Efforts to prepare the data and information as described in item (3) above by the following deadline:
 - (1) if the data and information requested by MEDINET or PMDA are (i) necessary or appropriate for the filing of a notification of clinical trial plan for Product in the Territory, (ii) necessary or appropriate for the BLA for Product in the Territory, or (iii) necessary with respect to inquiries, questions or requests from the PMDA or other relevant Regulatory Authority in the Territory, as soon as practicable but in any case within three (3) months following a written request from MEDINET or PMDA for such data and information.
- (c) <u>PMDA</u> Issues. Both Parties confirm that there are pending inquiries, questions and requests **** and such pending inquiries, questions, requests and issues are set forth in Exhibit E. Each Party shall use Commercially Reasonable Efforts to respond to, and address such inquiries, questions, and requests within the time period set forth in Exhibit E.
- (d) <u>Right of Reference</u>. Histogenics hereby grants to MEDINET a right of reference, under and to the Regulatory Documentation that Histogenics Controls, as and to the extent necessary for MEDINET to Exploit the Products in the Field in the Territory, and shall provide

GDSVF&H\

copies of such documents to MEDINET as soon as practicable upon MEDINET's request but in no event later than 30 days after such request. <u>Exhibit</u> A lists documents MEDINET requests Histogenics provide within 30 days after the Effective Date. MEDINET hereby grants to Histogenics a right of reference, under and to the Regulatory Documentation that MEDINET or its Affiliates Control, as and to the extent necessary for Histogenics to research and/or Exploit the Products in (i) all fields of use except the Field in the Territory and (ii) in all fields of use outside of the Territory. Each Party shall promptly upon request of the other Party file with the applicable Regulatory Authorities such letter of access or cross reference as may be necessary to accomplish the intent of this Section 4.03.

(e) Regulatory Audits/Inspections. If any Governmental Authority conducts, or gives notice to either Party of its intent to conduct, an inspection or audit at any investigational site or such Party's office or facility or to take any other regulatory action, or otherwise makes an inquiry, in each case with respect to or involving or that would otherwise reasonably be expected to affect the Products in the Territory, such Party (the "Notifying Party") shall, unless prohibited from doing so by Applicable Law, notify the other Party within three (3) Business Days after the Notifying Party first learns of the applicable Governmental Authority's inspection or audit. Where reasonably practicable, the Notifying Party shall consult with the other Party in advance and permit the other Party to comment on any proposed plan of action for responding to or complying with any associated demand or request of such Governmental Authority. Wherever possible, and to the extent permitted under Applicable Law, the Notifying Party shall provide the other Party with the opportunity (i) **** and (ii) to review in advance and comment on any communications or submissions proposed to be made by the Notifying Party to any Governmental Authority in relation to any such inquiry, inspection or audit.

Section 4.04 **Diligence Obligations**. MEDINET shall use Commercially Reasonable Efforts to Develop and Commercialize Product in the Territory; provided, however, that in the case where ****. Histogenics shall use Commercially Reasonable Efforts to itself, or with or through a Third Party, complete the ongoing Clinical Trial in the USA, file a BLA (or NDA or equivalent) for Product in the USA and obtain approval for a BLA (or NDA or equivalent) for Product from the Regulatory Authority in the USA.

Section 4.05 **Reports of Clinical Development Activities**. MEDINET shall report on the Clinical Development activities of the Product undertaken by it in accordance with the Clinical Development Plan at each meeting of the JOC or at such other intervals as may be set forth in the Clinical Development Plan. The Development reports shall include a reasonably detailed summary of all results, data and material inventions, if any, obtained from such Clinical Development activities. In addition, MEDINET shall, at its own expense, make appropriate scientific and regulatory personnel available to Histogenics, either by telephone or in person as the Parties may mutually agree, as reasonably required to keep Histogenics informed of Clinical Development activities conducted by MEDINET.

Section 4.06 **Adverse Event Reporting and Product Recall**. Each Party agrees to provide the other Party with the necessary safety information required by Regulatory Authorities

GDSVF&H\

16

****Certain information has been omitted and filed separately with the Commission. Confidential treatment has been requested with respect to the omitted portions.

to comply with Applicable Laws. Histogenics will hold the safety database for the Products and MEDINET will provide safety information as required by Applicable Laws, in a timely manner. Additional details regarding product recall and the Parties' respective pharmacovigilance activities and responsibilities will be set forth in the Parties' Master Quality, Supply and Pharmacovigilance Agreement.

Section 4.07 **Compliance with Laws**. MEDINET shall implement appropriate processes and controls with respect to technology and work flow methodologies in connection with its activities under or in connection with its Clinical Development activities so as to protect the security and privacy of personally identifiable information in accordance with Applicable Law.

(a) <u>Foreign Corrupt Practices Act Compliance.</u>

- (i) <u>Compliance with FCPA</u>. The US government imposes and enforces prohibitions on the payment or transfer of anything of value to foreign government officials, political parties, political party officials (or relatives or associates of such officials), whether directly or indirectly, to obtain or retain business. This US law is referred to as the Foreign Corrupt Practices Act ("FCPA"), and it can have application to conduct of a US corporation's foreign subsidiaries, employees, agents and distributors. A summary of the law and related information can be found at http://www.justice.gov/criminal/fraud/fcpa. By signing this Agreement, each Party warrants that:
- (ii) It is familiar with the provisions and restrictions contained in the FCPA as well as each other's FCPA policy.
- (iii) It shall comply with the FCPA and the equivalent other countries' anti-bribery laws as if such laws are applicable to each Party in Exploiting the Products in accordance with the terms of this Agreement.

GDSVF&H\

17

****Certain information has been omitted and filed separately with the Commission. Confidential treatment has been requested with respect to the omitted portions.

(iv) demand, seek or accept, directly or indirectl as an illegal or corrupt practice.	It shall not, in the course of its duties under the Agreement, offer, promise, give, y, any gift or payment, consideration or benefit in kind that would or could be construed
(v) foreign official.	It is not a foreign official (as the term is defined in the FCPA) or affiliated with any
(vi) directly or indirectly solicit, ask for, or atte request or extortionate demand.	It shall immediately notify the other Party of any attempt by a foreign official to mpt to extort anything of value from such Party, and shall refuse any such solicitation,
4.07 and any other Applicable Laws or as complying with this Section 4.07 and any	<u>Compliance Certificate</u> . From time to time upon request from the other Party, each pliance certificate stating that (x) it fully understands its obligations under this Section may come into existence from time to time after the Effective Date; (y) it has been other Applicable Laws or as may come into existence from time to time after the emply with this Section 4.07 and any other Applicable Laws and regulations mentioned time to time after the Effective Date.
(viii) any action or omit to take any action that	<u>No Action</u> . In no event shall either Party be obligated under the Agreement to take such Party believes, in good faith, would cause it to be in violation of any Applicable pribary laws referenced in this Section 4.07

Laws, including without limitation the anti-bribery laws referenced in this Section 4.07.

<u>Due Diligence</u>. Each Party shall have the right to visit the offices of the other Party from time to time during the term of the Agreement on an "as needed" basis and conduct due diligence in relation to such other Party's business related to performance of its obligations under this Section 4.07 and may do so in the way it deems necessary, appropriate or desirable so as to ensure that such other Party complies with this Section 4.07 and any other Applicable Laws and regulations in its business operations. Each Party shall make every effort to cooperate fully with the other Party in any such due diligence.

Audit. In the event that a Party has reason to believe that a breach of any obligation under this Section 4.07 by the other Party has occurred or may occur, such Party shall have the right to conduct an audit, at such Party's cost, of the other Party and review relevant books and records of the other Party, to satisfy itself that no breach has occurred. Unless otherwise required under Applicable Laws or by order of a Governmental Authority, the auditing Party shall keep confidential all audited matters and the results of the audit in accordance with Article VII; provided, however, the auditing Party reserves the right to disclose to the applicable Governmental Authority, including without limitation, the U.S. or foreign government, its agencies and/or any other government or non-government party, as applicable, information relating to a possible violation by the audited Party of any Applicable Law, including a violation of the FCPA or any other applicable anti-bribery law.

GDSVF&H\

18

****Certain information has been omitted and filed separately with the Commission. Confidential treatment has been requested with respect to the omitted PORTIONS.

LIS-DOCS\97178923 5

(xi) <u>Material Breach</u>. Each Party acknowledges that any violation of this Section 4.07 by such Party or any of its Affiliates, sublicensees or subcontractors shall be deemed a material breach of this Agreement by such Party and shall give rise to the right for the other Party to terminate this Agreement.

ARTICLE V. CONSIDERATION

Section 5.01 **Upfront Fee.** MEDINET will pay Histogenics a non-refundable, upfront fee in the amount of ten million (10,000,000) USD within ten (10) Business Days of the Effective Date of this Agreement.

Section 5.02 **Royalties**. During the Term, in consideration in part for the licenses and sublicenses granted hereunder, for the assistance of Histogenics in continued Development of the Product, and in partial consideration for the Supply of clinical and commercial quantities of the Product contemplated hereunder, MEDINET shall pay to Histogenics a running royalty, ****, on the Net Sales of Products sold by MEDINET, its Affiliates, or any of its Sublicensees in the Territory as follows:

- (a) For that portion of Net Sales of Product in the Territory up to and including **** in a given Calendar Year, **** of such Net Sales; and
- (b) For that portion of Net Sales of Product in the Territory greater than **** in a given Calendar Year, **** of such Net Sales.

Section 5.03 **Royalty Payment Frequency, Reporting and Retrospective Adjustment**. MEDINET shall, on and from the date of First Commercial Sale, deliver to Histogenics, within **** after the end of each Calendar Quarter a report setting forth for such Calendar Quarter the following information for Products: (a) Net Sales of Product on a Product-by-Product basis, (b) the royalties due to Histogenics on account of sales of Products, (c) the exchange rates used in calculating any of the foregoing, and (d) any deductions provided for under this Agreement. If no royalties were payable for any Calendar Quarter, MEDINET's report shall so state. MEDINET shall pay such royalty payments within simultaneously with the delivery of each such report.

Section 5.04 **Development Milestone Payments**. MEDINET shall pay to Histogenics the following clinical milestone funding payments upon the first achievement of the following development milestone events by MEDINET, its Affiliates, or its Sublicensees:

Milestone Event	Milestone Payment
Filing of a BLA (or NDA or equivalent) for Product in the USA	***

GDSVF&H\

19

****Certain information has been omitted and filed separately with the Commission. Confidential treatment has been requested with respect to the omitted portions.

Filing of a BLA (or NDA or equivalent) for Product in the Territory	****
Receipt of Regulatory Approval for Product in the Territory	****
Filing in the Territory for Regulatory Approval (or a label expansion) to use Product to repair or replace cartilage in a second type of joint within the human body (beyond that first joint for which initial Regulatory Approval was earlier obtained), and for which MEDINET has agreed to Develop	***
First Commercial Sale of Product in the Territory for use to repair or replace cartilage in a second type of joint within the human body (beyond that first joint for which initial Regulatory Approval was earlier obtained)	

MEDINET shall notify Histogenics in writing promptly, but in any event within five (5) Business Days following the occurrence of each of the above-referenced development milestone events and shall pay Histogenics the applicable milestone payment within ten (10) days after achievement of the applicable milestone. For clarity, each of the above-referenced development milestone payments shall be paid only once with respect to the first Product to achieve such clinical milestone event.

Section 5.05 **Sales Milestone Payments**. MEDINET shall pay to Histogenics the following sales milestone payments upon the achievement of the following sales milestone events:

Sales Milestone Event	Sales Milestone Payment ****
Net Sales of Products in the Territory by MEDINET, its Affiliate and its Sublicensees totaling **** in any Calendar Year	***
Net Sales of Products in the Territory by MEDINET, its Affiliate and its Sublicensees totaling **** in any Calendar Year	***
Net Sales of Products in the Territory by MEDINET, its Affiliate and its Sublicensees totaling **** in any Calendar Year	****

GDSVF&H\

20

****Certain information has been omitted and filed separately with the Commission. Confidential treatment has been requested with respect to the omitted portions.

Net Sales of Products in the Territory by MEDINET, its Affiliate and its Sublicensees totaling **** in any Calendar Year	****
Net Sales of Products in the Territory by MEDINET, its Affiliate and its Sublicensees totaling **** in any Calendar Year	****

MEDINET shall notify Histogenics in writing promptly, but in any event within **** following the occurrence of each of the above-referenced sales milestone events and shall pay the applicable milestone payment within **** after achievement of the applicable milestone. For clarity, each of the above-referenced sales milestone payments shall be paid only once, and are additive in that multiple sales milestone payments shall be paid if multiple sales milestones are achieved in the same Calendar Year.

Section 5.06 **Payment Currency**. ****, payments by MEDINET under this Agreement shall be paid to Histogenics in USD. ****.

Section 5.07 **Payment Method**. All payments due to a Party hereunder shall be made via wire transfer of immediately available USD funds to an account designated in writing by that Party to the other Party.

Section 5.08 **Records Retention; Audit; Consolidation Reporting.**

- (a) <u>Record Retention</u>. MEDINET shall maintain complete and accurate books, records and accounts for the calculation of milestone and royalty payments due hereunder, in sufficient detail to confirm whether any milestone payments are payable and the accuracy of any royalty payments required under this Agreement, which books, records and accounts shall be retained by MEDINET for **** after the end of the period to which such books, records and accounts pertain, or longer as is required by Applicable Law.
- (b) Audit. Histogenics shall have the right to engage an independent certified public accounting firm of internationally recognized standing reasonably acceptable to MEDINET have access during normal business hours, upon no less than thirty (30) days prior written notice, to such of the records of MEDINET and its Affiliates. Such audits may not be conducted more than once in any six (6) month period or be repeated for any period unless a subsequent verification uncovers a material error that is reasonable for Histogenics to assume existed in previously audited records. The independent certified public accounting firm shall review all books and records necessary to confirm MEDINET, its Affiliates' and any Sublicensee's compliance with its obligations under this Agreement. Any and all records of MEDINET and its Affiliates examined by such independent certified public accounting firm shall be deemed MEDINET's Confidential Information, which may not be disclosed by said independent certified public accounting firm to any Third Party or (except for the information expressly sought to be confirmed by Histogenics as set forth in this Section 5.08(b)) to Histogenics. For any audit initiated by Histogenics, Histogenics shall bear all costs of such audit, unless the audit reveals an

GDSVF&H\

21

****Certain information has been omitted and filed separately with the Commission. Confidential treatment has been requested with respect to the omitted portions.

underpayment of more than five (5%), in which case MEDINET shall bear the cost of the audit. The result of the audit shall, in the absence of manifest error, be final and binding on the Parties.

- (c) <u>Payment of Additional Amounts</u>. If, based on the results of any audit conducted under Section 5.08(b), additional payments are owed to Histogenics under this Agreement, then MEDINET shall make such additional payments as soon as practicable, but in any event within ****, after the accounting firm's written report is delivered to the Parties, with interest calculated thereon in accordance with Section 5.08(b). If the report is contested by either, the Parties shall follow the dispute resolution procedures described in Section 12.03. The responsible Party shall pay any amount ultimately found due as soon as practicable, but in any event within ****, after resolution of the dispute.
- Section 5.09 **Interest on Late Payments**. Any failure by MEDINET to make a payment of any undisputed amount when due shall obligate MEDINET to pay interest to the other Party on the amount unpaid **** (or, if lower, the maximum rate permitted by Applicable Law) calculated on a daily basis and payable for the period from the date payment is due until the date payment is actually made, without prejudice to recipient's right to receive payment on the due date.

Section 5.10 Taxes.

(a)The royalties, milestones and other amounts payable by MEDINET to Histogenics pursuant to this Agreement ("Payments") shall not be reduced on account of taxes unless required by Applicable Laws. MEDINET shall deduct or withhold from the Payments any taxes that it is required by Applicable Laws to deduct or withhold. Notwithstanding the foregoing, if Histogenics is entitled (whether under any applicable tax treaty or otherwise under Applicable Laws) to a reduction in the rate of, or the elimination of, withholding tax, it may deliver to MEDINET or the appropriate Governmental Authority (with the assistance of MEDINET to the extent that this is reasonably required and is expressly requested in writing) the prescribed forms necessary to reduce the applicable rate of withholding or to relieve MEDINET of its obligation to withhold tax, and MEDINET shall apply the reduced rate of withholding, or dispense with withholding, as the case may be, provided that MEDINET has received evidence, in a form reasonably satisfactory to MEDINET, of Histogenics' delivery of all applicable forms (and, if necessary, its receipt of appropriate governmental authorization) at least five (5) Business Days prior to the time that the Payments are due; provided, however, that if Histogenics determines that it needs additional time to obtain such forms or authorization, Histogenics may elect, by written notice to MEDINET, to delay the payment date for any applicable Payment in order to obtain such forms or governmental authorization. Any such delay in accordance with such notice shall not be considered a breach of this Agreement by MEDINET. If, in accordance with the foregoing, MEDINET withholds any tax, it shall make timely payment to the proper tax authority of the withheld tax, in accordance with Applicable Laws, and send to Histogenics proof of such payment as soon as reasonably practicable following that payment. MEDINET agrees to take reasonable and lawful efforts to minimize such taxes to Histogenics. MEDINET shall cooperate with Histogenics as reasonably requested in any claim for refund or application to any tax authority. If MEDINET intends to withhold tax from any Payment, MEDINET shall inform Histogenics reasonably in advance of making such Payment to permit Histogenics an opportunity

GDSVF&H\

22

****Certain information has been omitted and filed separately with the Commission. Confidential treatment has been requested with respect to the omitted portions.

to provide any forms or information or obtain any tax authority approval as may be available to reduce or eliminate such withholding.

Tax Gross-up. Notwithstanding anything to the contrary herein, if (i) MEDINET redomiciles or assigns its rights or obligations under this Agreement outside of Japan, (ii) as a result of such redomiciliation or assignment, MEDINET (or its assignee) is required by Applicable Law to withhold taxes, or such redomiciliation or assignment results in the imposition of Indirect Taxes that were not otherwise applicable, from or in respect of any amount payable under this Agreement, and (iii) such withholding taxes or Indirect Taxes exceed the amount of withholding taxes or Indirect Taxes that would have been applicable but for such redomiciliation or assignment, then any such amount payable to Histogenics pursuant to this Agreement shall be increased to take into account such withholding taxes or Indirect Taxes as may be necessary so that, after making all required withholdings (including withholdings on the additional amounts payable) and/or paying such Indirect Taxes, as the case may be, Histogenics receives an amount equal to the sum it would have received had no such increased withholding been made and no such Indirect Taxes had been imposed. The obligation to pay additional amounts pursuant to the preceding sentence shall not apply, however, to the extent such increased withholding tax or Indirect Taxes would not have been imposed but for the assignment by Histogenics of its rights or obligations under this Agreement or the redomiciliation of Histogenics outside of the United States, to the extent such assignment or redomiciliation occurs after the redomiciliation or assignment by MEDINET described in the first sentence of this Section 5.10(b). To the extent Histogenics receives additional amounts and its Affiliates, taken as a whole, actually realize an overall reduction in cash taxes otherwise due (determined on a with and without basis and taking into account only the taxes required to be withheld under Applicable Law from any Payments made to Histogenics' Affiliates) as a result of a foreign tax credit or a tax refund attributable to withholding taxes in respect of which Histogenics received additional amounts pursuant to this Section 5.10(b) (such reduction, a "Tax Benefit"), Histogenics shall ****. The foregoing sentence shall not be construed to require Histogenics to make available its tax returns to MEDINET. Furthermore, Histogenics and its Affiliates agree not to take any action ****. Solely for purposes of this Section 5.10(b), a Party's "domicile" shall include its jurisdiction of incorporation or tax residence and a "redomiciliation" shall include a reincorporation or other action resulting in a change in tax residence of the applicable Party or its assignee.

GDSVF&H\

23

****Certain information has been omitted and filed separately with the Commission. Confidential treatment has been requested with respect to the omitted portions.

- (c) Notwithstanding anything to the contrary contained in this Section 5.10 or elsewhere in this Agreement, the following shall apply with respect to Indirect Taxes. All Payments are exclusive of Indirect Taxes. If any Indirect Taxes are chargeable in respect of any Payments, MEDINET shall pay such Indirect Taxes at the applicable rate in respect of any such Payments following the receipt, where applicable, of an Indirect Taxes invoice issued by Histogenics in respect of those Payments, such Indirect Taxes to be payable on the due date of the payment of the Payments to which such Indirect Taxes relate or at the time such Indirect Taxes are required to be collected by Histogenics, in the case of payment of Indirect Taxes to Histogenics. The Parties shall issue invoices for all goods and services supplied under this Agreement consistent with Indirect Tax requirements, and to the extent any invoice is not initially issued in an appropriate form, MEDINET shall promptly inform Histogenics and shall cooperate with Histogenics to provide such information or assistance as may be necessary to enable the issuance of such invoice consistent with Indirect Tax requirements.
- (d) The Parties shall bear their own taxes (including but not limited to custom tax) based on their own income and any other applicable taxes (including but not limited to customs duties) in jurisdictions in which each Party operates that arise in connection with the performance of obligations under this Agreement by the Parties and for which each Party has a responsibility to pay and file tax returns or otherwise report to governmental authorities.

SUPPLY

.

Section 6.01 **Exclusive Supply Arrangement.** MEDINET shall, in accordance with and subject to the terms of a Master Quality, Supply and Pharmacovigilance Agreement (the "**Master Quality, Supply and Pharmacovigilance Agreement**") purchase its requirements of Product and Biopsy Kits during the Term from Histogenics, and Histogenics shall supply such Product and Biopsy Kits in accordance with terms thereof and in accordance with Applicable Laws.

(a) Clinical Supply Agreement. As soon as practicable after the Effective Date, the Parties shall negotiate in good faith the terms and conditions of the Clinical Supply Agreement. Such agreement shall apply to MEDINET's purchases of clinical supply requirements in respect of the Product. The price of Product for use in Clinical Development to be supplied to MEDINET under the Clinical Supply Agreement shall be the Transfer Price stipulated in Exhibit B. For the avoidance of doubt, the price at which Histogenics supplies Biopsy Kits to MEDINET shall be included in the Transfer Price. Histogenics shall manufacture in the USA such Products for use in Clinical Development in Japan and shall supply Products which have the same level of quality and stability as clinical trial products used for clinical trials in the USA to medical institutions designated by MEDINET. The Parties' Clinical Supply Agreement shall address the handling of pharmacovigilance responsibilities related to Product used in clinical trials.

GDSVF&H\

(b) <u>Master Quality, Supply and Pharmacovigilance Agreement</u>. As soon as practicable after the Effective Date of this Agreement, the Parties shall negotiate in good faith the terms and conditions of the Master Quality, Supply and Pharmacovigilance Agreement consistent with the high level terms set forth therefore on Exhibit C hereto. Such agreement shall apply to MEDINET's purchases of commercial supply requirements once Regulatory Approval for the sale of Product has been obtained in one or more countries within the Territory. ****. The price for Product to be supplied to MEDINET under the Master Quality, Supply and Pharmacovigilance Agreement shall be the Transfer Price stipulated in Exhibit B. For the avoidance of doubt, the price at which Histogenics supplies Biopsy Kits to MEDINET shall be included in the price for the Product.

Section 6.02 **Preparation of Manufacturing Product.** Following the Effective Date, the Parties shall establish a joint manufacturing committee ("JMC") to facilitate their discussion of manufacturing-related issues. Such JMC will report to the JOC and any disputes between the Parties at the JMC shall be referred to the JOC for resolution. Histogenics shall (i) determine the manufacturing site of the Product and Biopsy Kit **** in respect of which a license has been obtained for the manufacturing of Cellular and Tissue-based Product **** prior to the filing of a BLA (or NDA or the equivalent thereof) for the Product and Biopsy Kit in the Territory; (ii) complete preparation of the commercial production system in respect of the Product and Biopsy Kit in accordance with the GCTP Ordinance of Japan (Ordinance issued by the MHLW No. 93 of 2014), the GMP Ordinance of Japan (Ordinance issued by the MHLW No. 179 of 2008), the QMS Ordinance of Japan (Ordinance issued by the MHLW No. 169 of 2008), the Applicable Law and the description of the BLA in Japan within **** after the filing of a BLA (or NDA or the equivalent thereof) for the Product and Biopsy Kit in the Territory; and (iii) comply with all audits and inspections by PMDA with respect to GCTP, GMP and QMS prior to approval. Histogenics shall start to supply the commercial Product to MEDINET as soon as MEDINET obtains the BLA for Product in Japan and continue to supply the commercial Products during the Term in accordance with the GCTP Ordinance of Japan, the GMP Ordinance of Japan, the QMS Ordinance of Japan, the Applicable Law and the description of the BLA in Japan. Histogenics shall change its manufacturing process only in accordance with the GCTP Ordinance of Japan, the GMP Ordinance of Japan, the QMS Ordinance of Japan and/or the Applicable Law and if Histogenics intends to change manufacturing process, Histogenics shall notify MEDINET necessary period for MEDINET to obtain the approval for a partial change of BLA in Japan in advance of such change.

Section 6.03 **Contract Manufacturing Organization.** Histogenics may contract with "contract manufacturing organizations" ("**CMOs**") which may be a Third Party for the manufacturing of the Product and Biopsy Kit under the Clinical Supply Agreement and the Master Quality, Supply and Pharmacovigilance Agreement; provided that if Histogenics wishes to contract out the clinical or commercial manufacturing of the Products and Biopsy Kit to a Third Party, ****. Histogenics shall notify MEDINET of the fact that Histogenics may wish to contract out manufacturing well in advance in order to enable MEDINET to secure a reasonable period for technology transfer to manufacture the Products and Biopsy Kit at MEDINET's manufacturing site and fully cooperate with MEDINET and comply with all audits and inspections by PMDA with respect to GCTP, GMP and OMS.

GDSVF&H\

Section 6.04 **Quality Audit.** MEDINET shall have the right, at its sole cost and expense, to conduct a reasonable quality audit of Histogenics' manufacturing sites for the Product. Histogenics shall cooperate with good faith with MEDINET in arranging for such quality audit to be conducted by MEDINET at such manufacturing sites, and relevant contractors. Where Histogenics contracts with Third Party CMOs to manufacture the Products under the Master Quality, Supply and Pharmacovigilance Agreement, MEDINET may be required to agree to certain terms and conditions required by such CMOs in order to conduct such quality audit. If, in connection with such quality audit by MEDINET, MEDINET reasonably requests a corrective and preventative action plan ("**CAPA**") to be implemented to address bona fide issues arising out of such quality audit, the Parties shall negotiate in good faith and implement such CAPA to MEDINET's reasonable satisfaction prior to the supply of Products to MEDINET under such Clinical Supply Agreement, as applicable.

ARTICLE VII. CONFIDENTIALITY

Section 7.01 **Protection of Confidential Information**. The Receiving Party shall not, and shall cause its Affiliates and its and their officers, directors, employees and agents not to, disclose or disseminate Confidential Information of the Disclosing Party to any Third Party unless expressly permitted hereunder, and shall not use such Confidential Information for any purpose other than in performing the Receiving Party's obligations or exercising the Receiving Party's rights hereunder. In addition, the Receiving Party shall take, and shall cause its Affiliates to take, reasonable steps to protect the Confidential Information of the Disclosing Party from unauthorized use or disclosure, which steps shall be no less than those the Receiving Party takes to protect its own confidential and/or proprietary material of a similar nature. The foregoing obligations shall apply equally to all copies, extracts and summaries of the Disclosing Party's Confidential Information.

Section 7.02 **Certain Permitted Disclosures**.

Disclosure Required by Law. Notwithstanding the foregoing, each of Histogenics and MEDINET may disclose Confidential Information of the other Party to a Third Party to the extent such disclosure is reasonably necessary to exercise the rights granted to or retained by it under this Agreement, including in preparing, filing, maintaining or prosecuting Patents in accordance with Article VIII, complying with Applicable Law, or submitting information to Governmental Authorities in connection with seeking Regulatory Approval of the Product or as required by Applicable Law or Governmental Authorities; provided, however, that if a Party is required by Applicable Law or Governmental Authorities to make any such disclosure of the Disclosing Party's Confidential Information, to the extent it may legally do so it shall: (i) give reasonable advance notice to the Disclosing Party of such disclosure to permit the Disclosing Party to use its reasonable efforts to secure confidential treatment of such Confidential Information prior to disclosure to the extent such treatment is applicable (whether through protective orders or otherwise), (ii) cooperates with the Disclosing Party in the exercise of its right to protect the confidentiality of the Confidential Information and (iii) discloses only that

GDSVF&H\

26

****Certain information has been omitted and filed separately with the Commission. Confidential treatment has been requested with respect to the omitted portions.

Confidential Information that is required to be disclosed. Each Party shall be responsible for any breach of its confidentiality obligations by its respective Affiliates and their employees and agents.
(b) <u>Disclosure to Certain Third Parties</u> . The Receiving Party may disclose such of the Disclosing Party's Confidential Information to its Affiliates, employees, directors, consultants and permitted sublicensees who have a need to know such Confidential Information and to existing or potential sublicensees, collaboration partners (including without limitation the CRO or CSO with whom MEDINET contracts for the Clinical Development and/or Commercialization), in each case who are bound by obligations of confidentiality and non-use substantially at least as stringent as those by which the Receiving Party is bound hereunder prior to such disclosure.
Section 7.03 <u>Return of Confidential Information</u> . Upon termination of this Agreement, the Receiving Party shall promptly return all of the Disclosing Party's Confidential Information, including all information relating to the Products, unless, and solely for so long as, the Receiving Party has continuing rights to use the foregoing pursuant to Article IX, received hereunder and copies thereof in any medium, except that the Receiving Party may retain one copy for its legal files.
Coation 704 Handbaried Healthan Deuts because as one of healthan deuts of any manthanied are an

Section 7.04 <u>Unauthorized Use</u>. If either Party becomes aware or has knowledge of any unauthorized use or disclosure of the Disclosing Party's Confidential Information, it shall promptly notify the Disclosing Party of such unauthorized use or disclosure.

Section 7.05 <u>Public Disclosure</u>. Except as otherwise expressly permitted hereunder, neither Party shall mention or otherwise use the name, logo or Trademark of the other Party or any of its Affiliates or any of its or their sublicensees or any abbreviation or adaptation thereof in any advertising, marketing, promotional or sales literature or other form of publicity or in any document employed to obtain funds or financing without the prior written approval of the Party whose name is to be used save as follows:

- (a) MEDINET, its Affiliates and Sublicensees may state that they are licensed under the Licensed Patents and Licensed Know-How, and Histogenics and its Affiliates may state that they have licensed the Licensed Patents and Licensed Know-How to MEDINET, its Affiliates and Sublicensees. For this purpose, each Party may use the name and logo of the other Party, and may make a high level non-confidential statement about the existence, scope and key terms of this contractual relationship that is consistent with and limited to the information that is included within the press releases set out in Exhibit D or any other communication content that the Parties agree in writing is acceptable for general public use. Each Party may also make such disclosures related to this Agreement as may be necessary for it to comply with Applicable Law, and MEDINET acknowledges and agrees that as a publicly-traded company Histogenics must and shall be permitted to make appropriate disclosures related to this Agreement and its terms in order to comply with applicable securities laws and regulations.
- (b) The Parties have agreed upon the content of a press release which shall be issued substantially in the form(s) attached hereto as Exhibit D, the release of which the Parties shall

GDSVF&H\

27

****CERTAIN INFORMATION HAS BEEN OMITTED AND FILED SEPARATELY WITH THE COMMISSION. CONFIDENTIAL TREATMENT HAS BEEN REQUESTED WITH RESPECT TO THE OMITTED POPULATION.

coordinate in order to accomplish such release promptly upon execution of this Agreement. Neither Party shall issue any other public announcement or press release (subject to Section 7.05(a)) or other public disclosure regarding this Agreement or its subject matter without the other Party's prior written consent, such consent not to be unreasonably withheld, conditioned or delayed.

ARTICLE VIII. INTELLECTUAL PROPERTY

Section 8.01 **Ownership of Inventions**.

(a)	Inventions in the Territory.	All inventions, of	discoveries, d	or improvements co	onceived or reduced to
practice by or on behal	f of a Party (whether solely or join	itly by or on behal	lf of the other	Party) pursuant to a	any activities conducted
in accordance with this	Agreement (including all activitie	es conducted unde	er the Clinica	l Development Plan) and that are related to
the Product or the Lic	censed Technology in the Territor	ry (the " Arising]	Inventions")	, and all Patents ("	Arising Patents") and
Know-How ("Arising	Know-How ") therein shall be owr	ned solely by Hist	ogenics (toge	ther, the "Arising I	P"). MEDINET hereby
assigns to Histogenics	all of its right, title, and interest in	, to, and under, al	l Arising Inv	entions and Arising	IP and shall execute all
documents and do all a	easonable things to bring effect to	the foregoing as	signment. M	IEDINET shall ensu	re that all of its and its
Affiliates' employees,	personnel, independent contracto	rs, agents, and ot	ther represen	tatives performing	activities in connection
with this Agreement h	ave signed invention assignment	agreements that e	effectuate the	assignment in the	immediately preceding
sentence (and shall re-	quire its Sublicensees to do the s	same). Upon the	reasonable r	equest and at the e	xpense of Histogenics,
MEDINET shall assist	Histogenics in securing Patents or	other intellectual	property prot	ection for the Arisin	g Inventions.

(b)	<u>Disclosure of Arising Inventions.</u>	Each Party agrees to	promptly disclose to the	e other Party all Arising
Inventions in writing	within thirty (30) days of discovery or de	evelopment of each s	such Arising Inventions	or Arising Invention (as
applicable), and each	n Party shall make available to the oth	ner Party all Arising	g Know-How thereto in	n connection with such
notification and from	n time to time as the other Party may re	easonably request.	MEDINET shall have t	he right to request that
Histogenics file a pat	ent application for an Arising Invention	in the Territory, and	Histogenics shall consid	ler such request in good
faith.				

GDSVF&H\

28

*****Certain information has been omitted and filed separately with the Commission. Confidential treatment has been requested with respect to the omitted portions.

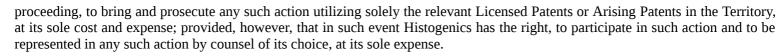
Section 8.02 **Maintenance and Prosecution of Patents**.

- Preparation, Filing, Prosecution and Maintenance of Licensed Patents and Arising Patents. Histogenics (a) shall have the right, subject only to subparts (a) and (b) below, to prepare, file, prosecute and maintain the Licensed Patents and Arising Patents, and control any related interference, re-issuance, re-examination and opposition proceedings, at its sole discretion and expense and using counsel of its choice; provided, MEDINET shall have the opportunity to review and comment on all filing, prosecution matters, and maintenance matters related to the Licensed Patents and Arising Patents in the Territory reasonably in advance of any relevant deadlines in connection therewith, and Histogenics shall consider such comments in good faith. Notwithstanding the foregoing, in the event that Histogenics decides (a) not to continue the prosecution or maintenance of a patent or patent application within the Licensed Patents or Arising Patents in the Territory or (b) not to file a new patent application that would be deemed within the Arising Patents in the Territory and that is requested by MEDINET to be filed pursuant to Section 8.01(b) herein, Histogenics shall provide MEDINET with notice of such decision at least thirty (30) days prior to any pending lapse, abandonment, or publication or other event which would prejudice the ability to secure or maintain the relevant Licensed Patent or Arising Patent in the Territory. In such case, MEDINET shall, upon written notice to Histogenics, have the right, but not the obligation, to assume control and management of the preparation, filing, prosecution, and maintenance of such Licensed Patent or Arising Patent, at its sole cost and expense and using counsel of its choice; provided, Histogenics shall have the opportunity to review and comment on all filing, prosecution matters, and maintenance matters related to such Licensed Patent or Arising Patent in the Territory to the extent such Licensed Patents or Arising Patent claims or covers subject matter relevant to Products outside of the Field reasonably in advance of any relevant deadlines in connection therewith, and MEDINET shall consider such comments in good faith. Upon MEDINET's exercise of such right, Histogenics shall provide to MEDINET all reasonable information and documents to allow MEDINET to assume control and management of such prosecution activities and shall provide reasonable assistance to MEDINET, at MEDINET's sole cost and expense, in connection with such transfer of such prosecution activities to MEDINET.
- Section 8.03 **Enforcement Against Third Party Infringers**. In the event that either Party learns of or suspects any Third Party infringement of any Licensed Patent or Arising Patent, such Party shall promptly inform the other Party and shall provide the other Party with reasonable evidence of such Third Party infringement of which it is aware or suspects has occurred.
- (a) Histogenics shall have the first right, but not the obligation, to initiate and litigate at its sole cost and expense any infringement action against such Third Party believed to be infringing the applicable Licensed Patents or Arising Patents, using counsel of its choice. If Histogenics (a) fails to institute and prosecute an action or proceeding to abate such infringement in the Territory within a period of ninety (90) days after receiving written notice from MEDINET or otherwise obtaining knowledge of such infringement or suspected infringement in the Territory, or (b) otherwise waives its rights under this Section 8.03(a), then MEDINET shall have the right, but not the obligation, after discussion with Histogenics and taking into consideration in good faith Histogenics' reasons for not initiating and prosecuting an action or

GDSVF&H\

29

****Certain information has been omitted and filed separately with the Commission. Confidential treatment has been requested with respect to the omitted populous



- (b) Each Party shall reasonably assist the Party pursuing such enforcement action as set forth in this Section 8.03 and cooperate in any such litigation at the request and expense of the other Party, including by providing access to relevant documents (including laboratory notebooks) and other evidence and making its employees available at reasonable business hours; provided that the enforcing Party shall reimburse the assisting Party for its reasonable and verifiable out-of-pocket costs and expenses incurred in connection therewith.
- (c) Any damages awarded to the enforcing Party after deduction of reimbursement of the enforcing Party's legal costs incurred in connection with pursuing such action to enforce the Licensed Patents or Arising Patents in accordance with this Section 8.03 shall be allocated to the enforcing Party.
- (d) In addition to the foregoing, in the event that either Party learns of or suspects any Third Party infringement of any Licensed Patent or Arising Patent, which may be materially adverse to either Party's business, plans or activities, including without limitation, Clinical Development, Commercialization or Exploitation of the Products in the Territory, such Party shall promptly inform the other Party and both Parties shall discuss in good faith how to cope with such Third Party infringement and shall use its respective best efforts to take actions against such Third Party infringement, including, without limitation, by requesting licensor(s) of the Licensed Patent to take actions against such Third Party.

Section 8.04 **Defense of Claims Brought by Third Parties.** If a Third Party initiates a proceeding, including an action before an administrative body, claiming that any Patent owned by or licensed to such Third Party is infringed by the Exploitation of the Products under this Agreement, or that the Licensed Patents or Arising Patents are invalid or unenforceable (a "**Third Party Infringement Claim**"), the Party who is the subject of the Third Party Infringement Claim ("**Affected Party**") shall promptly notify the other Party thereof. Such other Party shall reasonably assist the Affected Party pursuing such defending against such Third Party Infringement Claim as set forth in this Section 8.04 and cooperate in any such litigation at the request and expense of the Affected Party, including by providing access to relevant documents (including laboratory notebooks) and other evidence and making its employees available at reasonable business hours; provided that the Affected Party shall reimburse the assisting Party for its reasonable and verifiable out-of-pocket costs and expenses incurred in connection therewith.

MEDINET Trademarks for Product **in the Territory**. The Parties agree that, MEDINET shall be entitled to register certain Trademarks that are designated for the Product for the Commercialization in the Territory (the "**MEDINET Trademarks**") as the owner of such MEDINET Trademarks in the Territory. Histogenics agrees that it will not, during the Term, attack MEDINET's title or rights in and to the designated MEDINET Trademarks in the

GDSVF&H

30

****Certain information has been omitted and filed separately with the Commission. Confidential treatment has been requested with respect to the omitted portions.

Territory or the validity of such Trademarks. The nature and quality of the Product, and all advertising and promotional uses of the MEDINET Trademarks or the Licensed Trademarks by MEDINET in the Territory shall conform to Applicable Laws, including the requirements regarding proper use of the Trademarks.

ARTICLE IX. TERM AND TERMINATION

Section 9.01 **Term.** The term of this Agreement shall commence on the Effective Date and continue until the later of (a) ten (10) years after the First Commercial Sale of Product in the Territory or (b) expiration of the last-to-expire Licensed Patent or Arising Patent covering Product in the Territory.

Section 9.02 **Extension at MEDINET's option.** MEDINET shall have the right to extend the Term by five (5) years at its sole discretion by giving a written notice to Histogenics before the termination of this Agreement pursuant to Section 9.01 above.

Section 9.03 **Termination at Will by MEDINET**. MEDINET shall have the right to terminate this Agreement for any reason or no reason in its entirety at any time on one hundred twenty (120) days' prior written notice to Histogenics.

Section 9.04 **Material Breach**. In the event of a material breach of this Agreement by a Party, the non-breaching Party shall have the right to terminate this Agreement in its entirety in each case by written notice to the breaching Party specifying the nature of such breach in reasonable detail. Such termination shall become effective ninety (90) days from receipt of such notice by the breaching Party, except that such period shall be sixty (60) days in the event the basis of the alleged material breach is a failure to make payment(s) under this Agreement, unless the breaching Party has cured such breach within such ninety (90) or sixty (60) day period (as applicable), provided the breaching Party takes reasonable efforts to cure such breach as soon as practicable.

Section 9.05 **Insolvency**.

- (a) Either Party may terminate this Agreement in its entirety effective immediately upon written notice to the other Party if, at any time such other Party (i) files in any court or agency pursuant to any statute or regulation of any state or country a petition in bankruptcy or insolvency or for reorganization (save for solvent reorganization or solvent reconstruction) or for an arrangement or for the appointment of a receiver or trustee of the Party or of substantially all of its assets, (ii) proposes a written agreement of composition or extension of substantially all of its debts, (iii) is served with an involuntary petition against it, filed in any insolvency proceeding, and such petition is not be dismissed within sixty (60) days after the filing thereof, (iv) proposes to be a party to any dissolution or liquidation, (v) admits in writing its inability generally to meet its obligations as they fall due in the general course, or (vi) makes an assignment of substantially all of its assets for the benefit of creditors.
- (b) All rights and licenses granted under or pursuant to any section of this Agreement are for purposes of Section 365(n) of Title 11, United States Code or any analogous provisions in

GDSVF&H\

31

****Certain information has been omitted and filed separately with the Commission. Confidential treatment has been requested with respect to the omitted portions.

any other country or jurisdiction (the "Bankruptcy Code") licenses of rights to "intellectual property" as defined in Section 101(56) of the Bankruptcy Code (and any equivalent provisions under the bankruptcy or insolvency laws of any other relevant jurisdiction). The Parties shall retain and may fully exercise all of their respective rights and elections under the Bankruptcy Code. The non-bankrupt Party shall further be entitled to a complete duplicate of, or complete access to, any such intellectual property and all embodiments of such intellectual property, which, if not already in its possession, shall be promptly delivered to the non-bankrupt Party (i) upon the commencement of a bankruptcy proceeding upon the non-bankrupt Party's written request therefor, unless the Party subject to such proceeding elects to continue to perform all of its obligations under this Agreement or (ii) if not delivered under clause (i) above, following the rejection of this Agreement by or on behalf of the Party subject to such proceeding upon written request therefor by the non- bankrupt Party.

Section 9.06 **Patent Challenge**. Prior to its expiration, Histogenics may terminate this Agreement in its entirety by written notice to MEDINET if (a) MEDINET, its Affiliate(s) or Sublicensee(s) Challenges the validity, scope or enforceability of or otherwise opposes any Patent included in the Licensed Patents or Arising Patents and (b) MEDINET does not cause such measures to cease within thirty (30) days after having received written notice thereof from Histogenics, requesting such measures to cease and stating Histogenics' intention to terminate this Agreement if such measures are not ceased within the prescribed time.

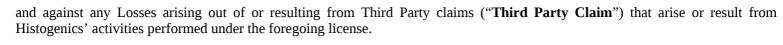
Section 9.07 **Effect of Termination of this Agreement.**

- (a) <u>MEDINET Triggered Termination</u>. In the event (i) Histogenics terminates this Agreement pursuant to Section 9.04 for MEDINET's material breach; (ii) Histogenics terminates this Agreement pursuant to Section 9.06 for patent challenge by MEDINET; (iii) Histogenics terminates this Agreement pursuant to Section 9.05 for MEDINET's insolvency; or (iv) MEDINET terminates this Agreement pursuant to Section 9.03 without cause, the following shall apply:
- (i) All licenses and sublicenses and rights to the Licensed Technology and Arising IP granted by to MEDINET hereunder shall terminate as of the effective date of such termination, except to the extent to perform any responsibilities in connection with any then ongoing Clinical Trial or other activity being conducted by or on behalf of MEDINET that cannot be terminated as of such date under Applicable Laws, including GCP, it being agreed that all such activities and responsibilities shall be discontinued and ceased (unless otherwise agreed or required under Applicable Laws) by transitioning such activities and responsibilities to Histogenics as promptly as possible, subject to Applicable Laws, including GCP.
- (ii) MEDINET hereby grants to Histogenics a non-exclusive, worldwide, royalty free license, with the right to grant sublicenses under the MEDINET IP and the MEDINET Trademarks to research, Develop, make, have made, use, have used, sell, have sole, import, have imported, export, have exported, or otherwise Commercialize the Product; <u>provided</u> that Histogenics shall indemnify, defend and hold harmless MEDINET, its Affiliates and each of its and their respective employees, officers, directors, agents and Sublicensees from

GDSVF&H\

32

****Certain information has been omitted and filed separately with the Commission. Confidential treatment has been requested with respect to the omitted portions.



- (iii) MEDINET shall, where permitted under Applicable Laws, as promptly as reasonably practical transfer to Histogenics all Regulatory Documentation and Regulatory Approvals with respect to the Products (but not with respect to any other products), and shall take such other actions and execute such other instruments, assignments, and documents as may be necessary to effect the transfer of rights hereunder to Histogenics.
- (b) <u>Histogenics Triggered Termination</u>. In the event (i) MEDINET terminates this Agreement pursuant to Section 9.04 for Histogenics' material breach or (ii) MEDINET terminates this Agreement pursuant to Section 9.05 for Histogenics' insolvency, the licenses and sublicenses granted to MEDINET pursuant to Section 2.01(a) shall terminate immediately, except that MEDINET shall have the right to, for up to sixty (60) days after the effective date of termination, sell any then-existing inventory of Product in its possession. All other inventory of Products that MEDINET fails to sell after the 60-day period shall be destroyed or returned to MEDINET, at MEDINET's sole cost and expense, in accordance with Applicable Laws.
- Section 9.08 **Accrued Rights**. Termination, relinquishment, or expiration of the Agreement for any reason shall be without prejudice to any rights that shall have accrued to the benefit of either Party prior to such termination, relinquishment, or expiration, including without limitation damages arising from any breach hereunder. Such termination, relinquishment, or expiration shall not relieve either Party from obligations that are expressly indicated to survive termination or expiration of the Agreement.
- Section 9.09 **Survival**. The provisions of Articles I, VII, IX, XI and XII, as well as Sect. 8.01 hereof shall survive the expiration or termination of this Agreement for any reason.
- Section 9.10 **Termination Not Sole Remedy**. Termination is not the sole remedy under this Agreement and, whether or not termination is effected, all other remedies at equity or law shall remain available to the Parties except as agreed to otherwise herein; provided that in assessing the remedies available to Histogenics, the rights transferred to Histogenics following a termination of this Agreement shall be taken into account.

GDSVF&H\

33

****Certain information has been omitted and filed separately with the Commission. Confidential treatment has been requested with respect to the omitted portions

ARTICLE X. REPRESENTATIONS AND WARRANTIES

Section 10.01 **Mutual Representations and Warranties and Covenants**. Each of Histogenics and MEDINET represents and warrants to the other Party, as of the Effective Date, and covenants, that:

- (a) such Party is an entity duly organized, validly existing and in good standing under the laws of the state or country (as applicable) of its organization, is qualified to do business and is in good standing as a foreign entity in each jurisdiction in which the conduct of its business or the ownership of its properties requires such qualification and failure to have such would prevent it from performing its obligations under this Agreement, and has full power and authority to enter into this Agreement and to carry out the provisions hereof;
- (b) such Party is duly authorized, by all requisite action, to execute and deliver this Agreement and the execution, delivery and performance of this Agreement by such Party does not require any shareholder action or approval, and the Person executing this Agreement on behalf of such Party is duly authorized to do so by all requisite action;
- (c) no consent, approval, order or authorization of, or registration, qualification, designation, declaration or filing with, any Governmental Authority is required on the part of such Party in connection with the valid execution, delivery and performance of this Agreement;
- (d) such Party has not employed (and, to the best of its knowledge, has not used a contractor or consultant that has employed) and in the future shall not employ (or, to the best of its knowledge, use any contractor or consultant that employs, provided that, such Party may reasonably rely on a representation made by such contractor or consultant) any Person debarred pursuant to Section 306 of the United States Federal Food, Drug, and Cosmetic Act (or subject to a similar sanction of a foreign Governmental Authority), or any Person that is the subject of an FDA debarment investigation or proceeding (or similar proceeding of a foreign Governmental Authority), in the conduct of its activities under this Agreement and such Party agrees to inform the other Party in writing promptly if it or any such Person who is performing services hereunder is debarred or is the subject of a conviction described in Section 306 or if any action, suit, claim, investigation or legal or administrative proceeding is pending or, to the best of its or its Affiliates' knowledge, is threatened, relating to the debarment or conviction of it or any such Person performing services hereunder;
- (e) this Agreement is a legal and valid obligation binding upon such Party and enforceable in accordance with its terms except as enforceability may be limited by (i) bankruptcy, insolvency, reorganization, moratorium or similar laws affecting the enforcement of creditors' rights; and (ii) equitable principles of general applicability;
- (f) the execution, delivery and performance by it of this Agreement and its compliance with the terms and provisions of this Agreement does not and shall not conflict with

GDSVF&H\

34

****Certain information has been omitted and filed separately with the Commission. Confidential treatment has been requested with respect to the omitted portions.

or result in a breach of any of the terms or provisions of (i) any other contractual or other obligations of such Party, (ii) the provisions of its operating documents or bylaws, or (iii) any order, writ, injunction or decree of any Governmental Authority entered against it or by which it or any of its property is bound.

Section 10.02 **Histogenics' Additional Representations and Warranties and Covenants**. Histogenics represents and warrants to MEDINET as of the Effective Date:

- (a) it has full right and authority to grant the licenses and sublicenses and other rights granted under this Agreement and no rights or licenses are required from Histogenics or, to its knowledge, any other Person, for MEDINET to Exploit Products as contemplated under this Agreement other than those granted under Article II.
- (b) to Company's knowledge, Company and its Affiliates, and its subcontractors, and their respective consultants and agents, have conducted all research and Development of the Product prior to the Effective Date in compliance with Applicable Laws;
- (c) there are no Third Party Patents that, to Company's knowledge and belief, would be infringed by Exploiting the Product, and no claim or litigation has been brought or asserted (and Company has no knowledge of any claim, whether or not brought or asserted, or of any facts or circumstances that exist that would reasonably be expected to give rise to any such claim or litigation) by any Person alleging that (a) the Licensed Patents existing as of the Effective Date are invalid or unenforceable or (b) the conception, Development, reduction to practice, disclosing, copying, making, assigning or licensing of the Licensed Patents or the Licensed Know- How existing as of the Effective Date or the Exploitation of the Products as contemplated herein, violates, infringes, constitutes misappropriation of or otherwise conflicts or interferes with or would violate, infringe or otherwise conflict or interfere with, any intellectual property or proprietary right of any Person; and
- (d) to the knowledge of Company, no Person is infringing or threatening to infringe or misappropriating or threatening to misappropriate the Licensed Patents existing as of the Effective Date.

ARTICLE XI. INDEMNIFICATION

Section 11.01 **Histogenics**. Histogenics shall defend, indemnify and hold MEDINET, its Affiliates, Sublicensees and their respective directors, officers, employees and agents, at Histogenics' cost and expense, harmless from and against any and all losses, costs, damages, fees or expenses (including reasonable attorney's fees and expenses) ("**Losses**") incurred in connection with any Third Party Claim arising out of any: (i) any willful misconduct or negligence by Histogenics or any of its Affiliates, (ii) any breach by Histogenics of any of its representations, warranties, covenants, obligations or agreements hereunder, or (iii) any Exploitation of the Products outside the Territory or outside the Field within the Territory by or on behalf of Histogenics; except to the extent such Losses are attributable to 11.02(i)-(iii).

GDSVF&H\

35

****Certain information has been omitted and filed separately with the Commission. Confidential treatment has been requested with respect to the omitted portions.

Section 11.02 **MEDINET**. MEDINET shall defend, indemnify and hold Histogenics, its Affiliates and their respective directors, officers, employees and agents, at MEDINET's cost and expense, harmless from and against any and all Losses incurred in connection with any Third Party Claim arising out of any: (i) any willful misconduct or negligence by MEDINET or any of its Affiliates, (ii) any breach by MEDINET of any of its representations, warranties, covenants, obligations or agreements hereunder, or (iii) any Exploitation of the Products in the Field and in the Territory by or on behalf of MEDINET; except to the extent such Losses are attributable to 11.01(i)-(iii).

Section 11.03 **Notice of Claim.** All indemnification claims in respect of any person seeking indemnification under Section 11.01 or Section 11.02 (collectively, the "**Indemnitees**" and each an "**Indemnitee**") shall be made by the corresponding Party (the "**Indemnified Party**"). The Indemnified Party shall give the indemnifying Party (the "**Indemnifying Party**") prompt written notice (an "**Indemnification Claim Notice**") of any Losses or the discovery of any fact upon which such Indemnifying Party intends to base a request for indemnification under Section 11.01 or Section 11.02 but in no event shall the Indemnifying Party be liable for any Losses that result from any delay by the Indemnified Party in providing such notice that materially prejudices the defense of such Third Party Claim. Each Indemnification Claim Notice must contain a description of the claim and the nature and amount of such Losses (to the extent that the nature and amount of such Losses are known at such time). Together with the Indemnification Claim Notice, the Indemnified Party shall furnish promptly to the Indemnifying Party copies of all notices and documents (including court papers) received by any Indemnitee in connection with the Third Party Claim. The Indemnified Party shall not be obligated to indemnify the Indemnified Party to the extent any admission or statement made by the Indemnified Party materially prejudices the defense of such Third Party Claim.

Section 11.04 **Indemnification Procedure**. Except with respect to any Third Party Claim that is a Third Party Infringement Claim, the process for the defense of which shall be governed by Section 8.04, the obligations of an Indemnifying Party under this Section 11.04 shall be governed by and contingent upon the following:

(a) at its option, the Indemnifying Party may assume control of the defense of any Third Party Claim (which, for the avoidance of doubt, shall include the conduct of all dealings with such Third Party) by giving written notice to the Indemnified Party within thirty (30) days after the Indemnifying Party's receipt of an Indemnification Claim Notice. The assumption of control of the defense of a Third Party Claim by the Indemnifying Party shall not be construed as an acknowledgement that the Indemnifying Party is liable to indemnify any Indemnitee in respect of the Third Party Claim, nor shall it constitute a waiver by the Indemnifying Party of any defenses it may assert against any Indemnified Party's claim for indemnification.

GDSVF&H\

36

****Certain information has been omitted and filed separately with the Commission. Confidential treatment has been requested with respect to the omitted portions.

(b)	upon the assumpt	ion of the control of the defense of a Third Party Claim by the Indemnifying Party:
<u>*</u>	nsibility for dealing wi	subject to the provisions of Section 11.04(c), it shall have the right to and shall assume the Third Party and the Third Party Claim, including the right to settle the claim on but at all times in accordance with the provisions of Section 11.04(c) and Section
`		if it chooses, the Indemnifying Party may appoint as counsel in the defense of the lected by the Indemnifying Party; and
connection with the ar Indemnifying Party is the Indemnified Party	ied Party for any legalalysis, defense, or sett not obligated to indem shall reimburse the Ind	except as expressly provided in Section 11.04, the Indemnifying Party shall not be all expenses subsequently incurred by such Indemnified Party or any Indemnitee in lement of the Third Party Claim. In the event that it is ultimately determined that the unify, defend or hold harmless an Indemnitee from and against the Third Party Claim, lemnifying Party for any and all costs and expenses (including lawyers' fees and costs unifying Party in its defense of the Third Party Claim with respect to such Indemnified

- (c) without limiting the remainder of this Section 11.04, any Indemnitee shall be entitled to participate in, but not control, the defense of a Third Party Claim and to retain counsel of its choice for such purpose; provided that such retention shall be at the Indemnitee's own cost and expense unless (i) the Indemnifying Party has failed to assume the defense and retain counsel in accordance with Section 11.04(a) (in which case the Indemnified Party shall control the defense), or (ii) the interests of the Indemnitee and the Indemnifying Party with respect to such Third Party Claim are sufficiently adverse to prohibit the representation by the same counsel of both Parties under any legal requirement, ethical rules or equitable principles.
- (d) with respect to any Losses relating solely to the payment of money to the Third Party to settle the Third Party Claim and that will not result in the Indemnified Party or the Indemnitee becoming subject to injunctive relief, and as to which the Indemnifying Party shall have acknowledged in writing the obligation to indemnify the Indemnitee under Section 11.04(c), the Indemnifying Party shall have authority to consent to the entry of any judgment, enter into any settlement or otherwise dispose of such Losses. With respect to all other Losses or where the Indemnified Party will be subject to injunctive relief, where the Indemnifying Party has assumed the defense of a Third Party Claim in accordance with Section 11.04(a) the Indemnifying Party must not consent to the entry of any judgment, enter into any settlement or otherwise dispose of such Losses, unless it obtains the prior written consent of the Indemnified Party (which consent shall not be unreasonably withheld, conditioned or delayed).

GDSVF&H\

37

****Certain information has been omitted and filed separately with the Commission. Confidential treatment has been requested with respect to the omitted portions

ity
the
not
im
ied
į

(f) if the Indemnifying Party chooses to control the defense of any Third Party Claim, the Indemnified Party shall, and shall cause each other Indemnitee to, reasonably cooperate in the defense thereof and shall furnish such records, information and testimony, provide such witnesses and attend such conferences, discovery proceedings, hearings, trials and appeals as may be reasonably requested in connection therewith. Such cooperation shall include access during normal business hours by the Indemnifying Party to, and reasonable retention by the Indemnified Party of, records and information that are reasonably relevant to such Third Party Claim, and making the Indemnified Party, the Indemnitees and its and their employees and agents available on a mutually convenient basis to provide additional information and explanation of any records or information, to the extent the Third Party Claim is subject to indemnification hereunder.

Section 11.05 **Expenses**.

Except as expressly provided above, ****, incurred by the Indemnified Party where it participates in the defense under Section 11.04 or cooperates pursuant to Section 11.04(f) shall be reimbursed on a quarterly basis by the Indemnifying Party, without prejudice to the Indemnifying Party's right to contest the Indemnified Party's right to indemnification and subject to refund in the event the Indemnifying Party is ultimately held not to be obligated to indemnify the Indemnified Party.

Section 11.06 **Insurance**.

- (a) MEDINET shall at all times comply, by obtaining a policy of insurance, with all statutory workers' compensation and employers' liability requirements covering any and all employees with respect to activities performed under this Agreement.
- (b) MEDINET shall obtain at the appropriate time product liability and other insurance coverage appropriate to the risk involved in marketing Products, including coverage for Clinical Trials, will name the Histogenics as additional insureds, and shall maintain such insurance coverage for the Term plus an additional six (6) years of tail coverage. Within ninety (90) days after the Effective Date and thereafter annually between January 1 and January 31 of each Calendar Year, MEDINET shall present evidence to Histogenics that the coverage is being maintained in accordance with the terms herein. In addition, MEDINET will provide

GDSVF&H\

38

****Certain information has been omitted and filed separately with the Commission. Confidential treatment has been requested with respect to the omitted portions.

Histogenics with at least thirty (30) days' prior written notice of any change in or cancellation of the insurance coverage.

Section 11.07 **Consequential Damages**. EXCEPT IN THE EVENT OF THE GROSS NEGLIGENCE, WILLFUL MISCONDUCT OR FRAUD OF A PARTY, IN NO EVENT SHALL EITHER PARTY OR THEIR AFFILIATES BE LIABLE FOR SPECIAL, INDIRECT, INCIDENTAL, PUNITIVE, TREBLE OR CONSEQUENTIAL DAMAGES OR INDIRECT LOST PROFITS, WHETHER BASED ON CONTRACT, TORT OR ANY OTHER LEGAL THEORY; PROVIDED, HOWEVER, THAT THIS LIMITATION SHALL NOT LIMIT (A) BREACHES OF CONFIDENTIALITY OBLIGATIONS UNDER Article VII OR (B) THE INDEMNIFICATION OBLIGATION OF SUCH PARTY IN RESPECT OF AMOUNTS ACTUALLY AWARDED AGAINST AN INDEMNIFIED PARTY AS A PART OF A THIRD PARTY CLAIM UNDER THE PROVISIONS OF THIS Article XI.

Section 11.08 Nothing in this Agreement shall limit a Party's liability for death or personal injury caused by its negligence or for fraud.

ARTICLE XII. MISCELLANEOUS

Section 12.01 **Assignment**. This Agreement may not be assigned or otherwise transferred by either Party without the prior written consent of the other Party; provided, however, that either Party may assign this Agreement, without the consent of the other Party (a) to any of its Affiliates, if the assigning Party guarantees the full performance of its Affiliates' obligations hereunder, or (b) to a successor in interest in connection with a sale of all or substantially all of a Party's assets to which this Agreement relates, whether by merger, consolidation, acquisition, stock sale, asset purchase, or otherwise. In all cases, the assigning Party shall provide the other Party with prompt written notice of any such assignment and the permitted assignee shall assume the obligations of the assigning Party hereunder in writing. No assignment of this Agreement shall act as a novation or release of either Party from responsibility for the performance of any accrued obligations hereunder.

Section 12.02 **Governing Law**. This Agreement and any dispute or claim arising out of or in connection with it (whether contractual or non-contractual in nature such as claims in tort, from breach of statute or regulation or otherwise) shall be governed by and construed in accordance with the laws of New York without reference to any conflicts of laws principles and any dispute with respect to infringement, validity, or enforceability of any Patent, which shall be governed by and construed and enforced in accordance with the laws of the jurisdiction in which such Patent is issued or published.

Section 12.03 **Dispute Resolution**. If any dispute or disagreement arises between the Parties regarding this Agreement, the Parties will follow the following procedures in an attempt to resolve the dispute or disagreement:

(a) The Party claiming that a dispute exists will give notice in writing ("**Notice of**

GDSVF&H\

39

****Certain information has been omitted and filed separately with the Commission. Confidential treatment has been requested with respect to the omitted portions.

Dispute ") to the other P	arty of the nature of the dispute.
(b)	Within **** of receipt of a Notice of Dispute, unless the Parties agree to extend this period, the Chief
Executive Officers of th	e Parties, or their designees (any such designee to be a senior member of the designating Chief Executive
Officer's management to	eam) will meet at a mutually agreed-upon time and location for the purpose of resolving such dispute

- (c) Except with respect to Section 12.03(e), if the dispute has not been resolved within a further period of ****, unless the Parties agree to extend this period, then the Parties agree that either Party may initiate binding arbitration to resolve the dispute.
- (d) Except where Section 12.03(e) applies, disputes will be finally resolved by binding arbitration in accordance with the Commercial Arbitration Rules of the American Arbitration Association ("AAA") in effect on the date of filing of the arbitration (the "Rules"), except as modified in this Section, and the arbitrator(s) will be engaged on terms consistent with those set forth in this Section.
 - (i) **Selection of Arbitrator(s).** If the amount in controversy, including claims and counterclaims, in terms of a monetary amount is less than **** and does not relate to an allegation of material breach or termination of this Agreement there will be one (1) neutral and impartial arbitrator, who the Parties will jointly select within **** of the respondent's receipt of a copy of the demand for arbitration ("**Demand Date**"). If the amount in controversy is **** or more, or if the dispute involves an allegation of material breach or termination of this Agreement, there will be three (3) neutral and impartial arbitrators, which will be appointed as follows: (i) Histogenics will appoint one (1) arbitrator within **** of the Demand Date, (ii) MEDINET will appoint one (1) arbitrator within **** of the Demand Date, and (3) the Party-appointed arbitrators will jointly select a third arbitrator, who will serve as chair of the arbitral tribunal, within thirty (30) days of the appointment of the second arbitrator. The AAA will appoint any arbitrator that is not timely appointed pursuant to this Section from the AAA's large, complex case panel, using the listing, ranking, and striking procedure in the Rules, with each Party having no more than **** peremptory strikes.
 - (ii) **Qualifications of Arbitrators.** Whether appointed by a Party or the AAA, each arbitrator will satisfy the criteria set forth in this Section to the maximum extent possible. In all cases, each arbitrator should be a person with no less than ten (10) years of biotechnology industry experience and expertise having occupied at least one senior position within a biotechnology company relating to drug discovery, product development, commercialization, or licensing, but under no circumstances will an appointed arbitrator be a current or former employee or consultant of either Party or its Affiliates, or anyone who has provider professional services to either Party or its Affiliates. If the dispute relates primarily to scientific matters, then each arbitrator should also have relevant scientific expertise. If the dispute relates primarily to Patent Rights or other intellectual property, then each arbitrator should also have at least ten (10) years of relevant expertise regarding Patent Rights or other intellectual property. In all cases,

GDSVF&H\

40

****Certain information has been omitted and filed separately with the Commission. Confidential treatment has been requested with respect to the omitted portions.

each arbitrator will be fluent in English.

(iii) Conduct of Arbitrations Proceedings. The following provisions will apply to the conduct of any arbitration proceedings under this Section.

(a) Within **** after an arbitrator or arbitration tribunal, as applicable, is appointed, each Party will provide the arbitrator(s) with its one proposed resolution and a written memorandum in support of its position

- (a) Within **** after an arbitrator or arbitration tribunal, as applicable, is appointed, each Party will provide the arbitrator(s) with its one proposed resolution and a written memorandum in support of its position regarding the dispute and its proposed resolution ("**Opening Brief**"), which will not exceed **** pages in total. In connection with the submission of an Opening Brief, a Party may also submit documentary evidence in support of its position and its proposed resolution, which evidence had both (A) existed prior to commencement of such arbitration and (B) been previously shared with the other Party as part of the Parties' attempts to resolve the dispute. The arbitrator(s) will provide each Party's Opening Brief and supporting documentation, if any, to the other Party after receiving an Opening Brief from both Parties.
- (b) Within **** after a Party receives the other Party's Opening Brief from the arbitrator(s), the receiving Party will have the right to submit to the arbitrator(s) a response to the other Party's Opening Brief ("**Response Brief**"), which will not exceed twenty (20) pages in total. In connection with the submission of a Response Brief, a Party may also submit documentary evidence in support thereof which had both (A) existed prior to commencement of such arbitration and (B) been previously shared with the other Party as part of the Parties' attempts to resolve the dispute. The arbitrator(s) will provide each Party's Response Brief and supporting documentation, if any, to the other Party after receiving a Response Brief from both Parties (or at the expiration of such ten (10) day period if any Party fails to submit a Response Brief).
- (c) Within **** of the receipt by the arbitrator(s) of each Party's Response Brief (or expiration of such **** period if any Party fails to submit a Response Brief), the arbitrator(s) will conduct a single three (3) hour hearing during which each Party will have one (1) hour to present its position. At the hearing, each Party will have the right to call up to two (2) witnesses, one (1) of whom may be an employee, consultant or other advisor to the other Party. Each Party will notify the other Party and the arbitrator(s) of the identity of the witnesses it intends to call at least **** in advance of the hearing.
- (d) There will be no discovery in the arbitration (e.g., document requests, interrogatories, depositions, etc.). The arbitrator(s) will, however, have the right to perform independent research and analysis and to request any Party provide additional documentary evidence based on specific requests for documents that are reasonably necessary for the arbitrator(s) to reach a decision, which documents each Party will provide to the arbitrator(s) to the extent the requested documents are reasonably related to the subject matter of the dispute.
- (e) Within **** of such hearing, or within some other time to which the Parties and the arbitrator(s) agree, the arbitrator(s) will deliver his or her decision regarding the dispute in writing and will briefly state the findings of fact and conclusions

GDSVF&H\

41

****Certain information has been omitted and filed separately with the Commission. Confidential treatment has been requested with respect to the omitted portions.

of law on which it is based. The arbitrator(s) may only select the resolution proposed by one of the Parties. As part of any such decision, the arbitrator(s) will mandate that the Party whose resolution is not selected pay the reasonable attorneys' fees and expenses that the Party whose resolution is selected incurred in connection with the arbitration, as well as the costs and expenses of such arbitration.

- (f) The arbitration proceeding will be conducted in English. The arbitration proceeding will be held and the award/decision will be issued in New York, New York, although the Parties may agree in writing to conduct individual hearings in other locations.
- (g) The arbitration will be confidential. No Party will use or disclose any documents, including the other Party's Opening Brief, Reply Brief, any supporting evidence, and the arbitration decision, obtained in the arbitration for any purpose except in the course of the conduct of the arbitration and (as far as applicable) proceedings before any court, and then only to the extent necessary for the implementation and enforcement of any award of the arbitrator(s) and subject to appropriate confidentiality protections.
- (h) In addition to damages, the arbitrator(s) may award any remedy provided under Law and the terms of this Agreement, including, without limitation, specific performance but not injunctive relief. The arbitrator(s) is/are not empowered to award damages in excess of compensatory damages, and each Party hereby irrevocably waives any right to recover punitive, treble, or similar damages with respect to any dispute.
- (i) The arbitration decision may be entered and enforced in any court having competent jurisdiction. The arbitration award will be final and binding on the Parties and will not be appealable to any court in any jurisdiction.
- (j) Notwithstanding the arbitration provisions set forth above, the following disputes will be determined by courts of competent jurisdiction.
- (i) Any dispute concerning the ownership or inventorship of any Patent Rights arising hereunder in a given jurisdiction will be determined by the courts of the jurisdiction in question. In all cases, the Parties agree that inventorship will be determined in accordance with the patent laws of the United States.

GDSVF&H\

42

****Certain information has been omitted and filed separately with the Commission. Confidential treatment has been requested with respect to the omitted portions.

(ii) In the event of a threatened or actual breach of the provisions of Article VII, either Party may bring an action in any court of competent jurisdiction to obtain equitable relief, including, without limitation, an injunction relief or specific performance, to prevent the disclosure or dissemination of a Disclosing Party's Confidential Information. Each Party acknowledges and agrees that any threatened or actual breach of the provisions of this Agreement protecting the confidentiality of the Disclosing Party's Confidential Information would cause substantial and irreparable harm to the Disclosing Party, entitling the Disclosing Party to seek and obtain the equitable relief provided under this Section. Any equitable relief granted pursuant to this Section, will be in addition to, and not exclusive of, any other legal or equitable remedies available to the Disclosing Party.

Section 12.04 **Force Majeure**. Neither Party shall be liable to the other for any failure or delay in the fulfillment of its obligations under this Agreement (other than the payment of monies due and owing to a Party under this Agreement), when any such failure or delay is caused by fire, flood, earthquakes, explosions, sabotage, terrorism, civil commotions, riots, invasions, wars, peril of the sea or requirements of Governmental Authorities (each, a "**Force Majeure Event**"). In the event that either Party is prevented from discharging its obligations under this Agreement on account of a Force Majeure Event, the Party so prevented by such Force Majeure Event shall (i) promptly notify the other Party and (ii) use good faith efforts to discharge its obligations, even if in a partial or compromised manner.

Section 12.05 **Expenses**. Except as otherwise expressly provided herein or mutually agreed, all costs and expenses incurred in connection with this Agreement and the transactions contemplated hereby shall be borne by the Party incurring such costs and expenses.

Section 12.06 **No Agency**. Nothing herein contained shall be deemed to create an agency, joint venture, amalgamation, partnership or similar relationship between Histogenics and MEDINET. Notwithstanding any of the provisions of this Agreement, neither Party shall at any time enter into, incur, or hold itself out to Third Parties as having authority to enter into or incur, on behalf of the other Party, any commitment, expense, or liability whatsoever, and all contracts, expenses and liabilities undertaken or incurred by one Party in connection with or relating to the Development, manufacture or Commercialization of Product shall be undertaken, incurred or paid exclusively by that Party, and not as an agent or representative of the other Party.

Section 12.07 **No Third Party Beneficiaries**. The warranties and agreements contained in this Agreement are for the sole benefit of the Parties, and in MEDINET's case, MEDINET's Affiliates, and their respective successors and permitted assigns, and they shall not be construed as conferring any rights to any other Persons.

Section 12.08 **Entire Agreement; Amendment**. This Agreement (including all schedules and exhibits hereto), along with the Master Quality, Supply and Pharmacovigilance Agreement constitutes the entire agreement between the Parties with respect to the subject matter hereof and supersedes all prior agreements or understandings, oral or written, with respect to such matters.

GDSVF&H\

43

****Certain information has been omitted and filed separately with the Commission. Confidential treatment has been requested with respect to the omitted portions.

For clarity, the Confidentiality Agreement dated December 6, 2017 shall be superseded by this Agreement as of the Effective Date, and all information exchanged thereunder shall be considered Confidential Information exchanged between the Parties under this Agreement. The Parties acknowledge that this Agreement has not been entered into wholly or partly in reliance on, nor has either Party been given, any warranty, statement, promise or representation by the other or on its behalf other than as expressly set out in this Agreement. All warranties, conditions, terms and representations not set out in this Agreement whether implied by statute or otherwise are excluded to the extent permitted by law. This Agreement may be amended or modified only by a writing signed by both Parties.

Section 12.09 Severability. If any provision of this Agreement is held to be illegal, invalid or unenforceable under any present or future law and if the rights or obligations of either Party under this Agreement will not be materially and adversely affected thereby, (a) such provision shall be fully severable, (b) this Agreement shall be construed and enforced as if such illegal, invalid or unenforceable provisions of this Agreement shall remain in full force and effect and shall not be affected by the illegal, invalid or unenforceable provision or by its severance herefrom, and (d) in lieu of such illegal, invalid or unenforceable provision, there shall be added automatically as a part of this Agreement a legal, valid and enforceable provision as similar in terms to such illegal, invalid or unenforceable provision as may be possible and reasonably acceptable to the Parties. To the fullest extent permitted by Applicable Law, each Party hereby waives any provision of law that would render any provision hereof illegal, invalid or unenforceable in any respect.

Section 12.10 **Extension; Waiver**. At any time, either Histogenics or MEDINET may (a) with respect to obligations owed to it or the performance of other acts for its benefit, extend the time for the performance of such obligations or such other acts to be performed hereunder by the other, (b) waive any inaccuracies in the representations and warranties of the other contained herein or in any document delivered pursuant hereto and (c) waive compliance with any of the conditions to the obligations of the other contained herein. Any agreement on the part of either Party to any such extension or waiver shall be valid only if set forth in an instrument executed by such Party. No such waiver shall be operative as a waiver of any other subsequent requirement of this Agreement. The failure of any Party to assert any of its rights under this Agreement or otherwise shall not constitute a waiver of such rights.

GDSVF&H\

Section 12.11 **Notices**. All communications required to be made under this Agreement shall be effective upon receipt, and shall be sent to the addresses set out below, or to such other addresses as may be designated by one Party to the other by notice pursuant hereto, by (a) internationally recognized overnight courier; (b) prepaid registered or certified US mail, return receipt requested; or (c) facsimile transmission or other electronic means of communication with confirmation by letter sent by the close of business on or before the next following Business Day at the address set forth below, or such other address as may be designated in writing hereafter, in the same manner, by such Party as follows:

If to Histogenics: President and CEO 830 Winter Street Waltham, MA 02451 USA FAX: +**** E-mail: ****

If to MEDINET: President and CEO 2-3-12 Shinyokohama, Kohoku-ku, Yokohama-shi, Kanagawa-ken 222-0033

FAX: **** E-mail: ****

- Section 12.12 **No Strict Construction**. This Agreement shall be construed as if it were drafted jointly by the Parties.
- Section 12.13 **English Language Only**. All written communications, notices, reports, and other documentation to be exchanged between the Parties or to be provided by one Party to the other Party in as required by or in connection with this Agreement shall be in the English language only.
- Section 12.14 **Headings**. The headings herein are for convenience purposes only and shall not be used to interpret any of the provisions hereof.
- Section 12.15 **Counterparts.** This Agreement may be executed in any number of counterparts, each of which shall be deemed an original and all of which taken together shall be deemed to constitute one and the same instrument. An executed signature page of this Agreement delivered by facsimile transmission or by electronic mail in "portable document format" (".pdf") shall be as effective as an original executed signature page.
- Section 12.16 **Non-Exclusive Remedies**. The remedies set forth in this Agreement shall be in addition to, and shall not be to the exclusion of, any other remedies available to the Parties at law, in equity or under this Agreement.

[Remainder of the page intentionally left blank; signature page follows]

GDSVF&H\

Histogenics Corporation

MEDINET Co., Ltd.

/s/Adam Gridley

/s/Yoshiji Kimura

Name: ADAM GRIDLEY

Name: YOSHIJI KIMURA

Function: PRESIDENT & CEO

Date: DECEMBER 20, 2017

Date: DECEMBER 21, 2017

GDSVF&H\

EXHIBIT A – LICENSED PATENTS and Documents

1. LICENSED PATENTS

2. Documents

GDSVF&H\

47

****Certain information has been omitted and filed separately with the Commission. Confidential treatment has been requested with respect to the omitted portions.

EXHIBIT B – TRANSFER PRICE

GDSVF&H\

48

****Certain information has been omitted and filed separately with the Commission. Confidential treatment has been requested with respect to the omitted portions.

CONFIDENTIAL TREATMENT REQUESTED EXHIBIT C

GDSVF&H\

49

****Certain information has been omitted and filed separately with the Commission. Confidential treatment has been requested with respect to the omitted portions.

EXHIBIT D

[Press release(s)]

HISTOGENICS CORPORATION AND MEDINET CO., LTD ENTER INTO LICENSING AGREEMENT FOR DEVELOPMENT AND COMMERCIALIZATION OF NEOCART FOR THE JAPANESE MARKET

- Transaction Terms Include a \$10 Million Up-front Payment with a Potential of \$87 Million in Total Milestones, and Tiered
 Royalties on Sales –
- Japanese Cartilage Repair Market is Large and Growing with Established Reimbursement, and Physicians and Patients Seeking
 Improved Treatments for Cartilage Defects that may Prevent the Progression to Knee Osteoarthritis
- Plans to Initiate Phase 3 Clinical Trial in Japan in the Second Half of 2018 with Potential Commercialization in Japan in 2021 -

WALTHAM, Mass., December 21, 2017 /**GLOBE NEWSWIRE**/ – Histogenics Corporation (Histogenics) (Nasdaq: HSGX), a leader in the development of restorative cell therapies that may offer rapid-onset pain relief and restored function, announced that it has entered into an agreement with MEDINET Co., Ltd. (MEDINET), a pioneering leader in the development and commercialization of cancer immuno-cell therapy technologies, for the development and commercialization of NeoCart® for the Japanese market.

"This transformative collaboration for Histogenics is a clear validation of the value NeoCart potentially provides to the physicians and patients who suffer from painful cartilage defects and related loss of function. MEDINET is one of the leaders of the burgeoning regenerative medicine sector in Japan, with strong capabilities in development and manufacturing of cell therapy products. We believe their recent initiatives to further develop their therapeutic capabilities with the addition of innovative products such as NeoCart will provide a rapid entry into the Japanese market," stated Adam Gridley, President and Chief Executive Officer of Histogenics. "Our ability to leverage our long clinical and translational medicine history in the U.S. in markets such as Japan was a first step in bringing NeoCart to other regions, and we look forward to expanding our global presence more broadly in 2018 into other potential territories in Asia and Europe."

Histogenics' formal consultations with the Office of Cellular and Tissue-based Products of the Japan Pharmaceuticals and Medical Devices Agency (the PMDA) concluded in the second quarter of 2017 and the positive conclusion of those consultations played an integral role in enabling this collaboration. Formal feedback from the PMDA regarding the development and approval pathway for NeoCart in Japan included:

GDSVF&H\

US-DOCS\97178923.5

50

- A 30-patient, one-year confirmatory clinical trial in Japanese patients, comparing NeoCart to microfracture, would be sufficient for applying for full Marketing and Manufacturing Authorization in Japan in conjunction with data from Histogenics' fully enrolled U.S. Phase 3 clinical trial.
- NeoCart would be regulated as a Regenerative Medical Product, as covered by the recently enacted laws in Japan, and Histogenics can supply the confirmatory clinical trial from the U.S. using the current good manufacturing process (cGMP) for NeoCart.

"I am excited about the potential to bring this exciting therapy to Japanese patients and physicians through this new partnership," stated Dr. Shuichi Mizuno, Ph.D., a scientific founder of NeoCart, Assistant Professor, Orthopedic Surgery, Brigham and Women's Hospital, and Harvard Medical School, in whose laboratory the underlying technology for NeoCart was discovered.

Japanese Cartilage Repair Market

The Japanese cartilage repair market is estimated to be the second largest market in the world after the U.S. and it is estimated that there may be at least 10,000 NeoCart treatments per year. If left untreated, cartilage defects may result in Osteoarthritis (OA) and ultimately, total knee replacements. Market forecasts predict that the number of OA patients in Japan aged 40 and older amounts to more than 25 million and is expected to accelerate as the population ages.

In the first half of 2017, Histogenics conducted market research in Japan with approximately 80 leading surgeons with the findings summarized below:

- Approximately 60% of patients with knee cartilage defects are either not treated, or treated solely for temporary pain relief.
- Approximately 60-70% of patients with knee cartilage defects that are left untreated will likely progress to OA in the knee.
- Cartilage defects are believed to have caused OA in 15-20% of patients suffering from knee OA.
- More than 85% of orthopedic surgeons are not satisfied with the current options to treat knee cartilage defects.
- Approximately 80% of orthopedic surgeons consider early improvement in pain and function to be important and more than half of the surgeons feel they would prescribe NeoCart based on published data.

"This licensing deal has been realized based on our longtime close relationship with Histogenics. I am excited about and proud of, the big challenge to enter into the regenerative medical product market with NeoCart in collaboration with the excellent team of Histogenics," stated Yoshiji

GDSVF&H\

Kimura, Chief Executive Officer of MEDINET. "We believe this restorative cell therapy will contribute to better treatment by the physicians and quality life, of the patients with knee cartilage defects in Japan."

Locust Walk served as transaction advisor to Histogenics.

Conference Call and Webcast Information

Histogenics' management will host a conference call on Thursday, December 21, 2017 at 9:00 a.m. ET. A question-and-answer session will follow Histogenics' remarks. To participate on the live call, please dial 877-930-8064 (domestic) or 253-336-8040 (international) and provide the conference ID: 5982636 five to ten minutes before the start of the call.

A live audio webcast of the presentation will be available via the "Investor Relations" page of the Histogenics website, <u>www.histogenics.com</u>, or by <u>clicking here</u>. A replay of the webcast will be archived on Histogenics' website for approximately 45 days following the presentation.

About Histogenics Corporation

Histogenics (Nasdaq: HSGX) is a leader in the development of restorative cell therapies that may offer rapid-onset pain relief and restored function. Histogenics' lead investigational product, NeoCart, is designed to rebuild a patient's own knee cartilage to treat pain at the source and potentially prevent a patient's progression to osteoarthritis. NeoCart is one of the most rigorously studied restorative cell therapies for orthopedic use. Histogenics recently completed enrollment of its NeoCart Phase 3 clinical trial and expects to report top-line, one-year superiority data in the third quarter of 2018. NeoCart is designed to perform like articular hyaline cartilage at the time of treatment, and as a result, may provide patients with more rapid pain relief and accelerated recovery as compared to the current standard of care. Histogenics' technology platform has the potential to be used for a broad range of additional restorative cell therapy indications. For more information on Histogenics and NeoCart, please visit www.histogenics.com.

GDSVF&H\

About MEDINET Co., Ltd.

MEDINET is a pioneering leader in the development and commercialization of cancer immuno-cell therapies. MEDINET is also rigorously preparing to enter into the regenerative medical product market to leverage its long clinical and translational medicine history responding to the expected aging of the population. MEDINET went public in October, 2003 on the MOTHERS, Tokyo Stock Exchange. For more information, visit http://www.medinet-inc.co.jp/english/.

GDSVF&H\

US-DOCS\97178923.5

53

Histogenics Corporation Forward-Looking Statements

Various statements in this release are "forward-looking statements" under the securities laws. Words such as, but not limited to, "anticipate," "believe," "can," "could," "expect," "estimate," "design," "goal," "intend," "may," "might," "objective," "plan," "predict," "project," "target," "likely," "should," "will," and "would," or the negative of these terms and similar expressions or words, identify forward-looking statements. Forward-looking statements are based upon current expectations that involve risks, changes in circumstances, assumptions and uncertainties.

Important factors that could cause actual results to differ materially from those reflected in Histogenics' forward-looking statements include, among others: the timing and success of Histogenics' NeoCart Phase 3 clinical trial, including, without limitation, possible delays in generating the data from the clinical trial; the ability to obtain and maintain regulatory approval of NeoCart or any product candidates, and the labeling for any approved products; NeoCart's regulation as a Regenerative Medical Product; the market size and potential patient population in Japan; the scope, progress, expansion, and costs of developing and commercializing Histogenics' product candidates; the ability to obtain and maintain regulatory approval regarding the comparability of critical NeoCart raw materials following our technology transfer and manufacturing location transition; the size and growth of the potential markets for Histogenics' product candidates and the ability to serve those markets; Histogenics' expectations regarding its expenses and revenue; and other factors that are described in the "Risk Factors" and "Management's Discussion and Analysis of Financial Condition and Results of Operations" sections of Histogenics' Annual Report on Form 10-K for the year ended December 31, 2016 and Quarterly Report on Form 10-Q for the quarter ended September 30, 2017, which are on file with the Securities and Exchange Commission (SEC) and available on the SEC's website at www.sec.gov. In addition to the risks described above and in Histogenics' annual report on Form 10-K and quarterly reports on Form 10-Q, current reports on Form 8-K and other filings with the SEC, other unknown or unpredictable factors also could affect Histogenics' results.

There can be no assurance that the actual results or developments anticipated by Histogenics will be realized or, even if substantially realized, that they will have the expected consequences to, or effects on, Histogenics. Therefore, no assurance can be given that the outcomes stated in such forward-looking statements and estimates will be achieved.

All written and verbal forward-looking statements attributable to Histogenics or any person acting on its behalf are expressly qualified in their entirety by the cautionary statements contained or referred to herein. Histogenics cautions investors not to rely too heavily on the forward-looking statements Histogenics makes or that are made on its behalf. The information

GDSVF&H\

in this release is provided only as of the date of this release, and Histogenics undertakes no obligation, and specifically declines any obligation, to update or revise publicly any forward-looking statements, whether as a result of new information, future events or otherwise.

Contact:

Investor Relations Tel: +1 (781) 547-7909

InvestorRelations@histogenics.com SOURCE: Histogenics Corporation

GDSVF&H\

US-DOCS\97178923.5

55

пп	2017[]12[]21[]
	000000237000000 0000 0000000 00 0 0000 045 - 478 - 0041
NeoCa	rt®
	rt
NeoCart	30000000000000000000000000000000000000
DDDDDDDDDDDDDDDDDDDDDDDDDDDDDDDDDDDDDD	00000000000000000000000000000000000000
	□□□□□□□□□□□□□□□□□□□□□□□□□□□□□□□□□□□□□
GDSVF&H\ 56	

EXHIBIT E

PMDA Requests & Necessary Actions by Histogenics

****	***	****	****	****
****	****	****	****	***
		****	****	****
		****	****	****
		****	****	****

GDSVF&H\

57

****CERTAIN INFORMATION HAS BEEN OMITTED AND FILED SEPARATELY WITH THE COMMISSION. CONFIDENTIAL TREATMENT HAS BEEN REQUESTED WITH RESPECT TO THE OMITTED PORTIONS.

****	4444	****	Lia da sta sta	ale ale ale
****	***	****	***	****
		****	****	****
				1010101
		****	****	****
		****	****	****
****	****	****	****	****
			1	
****	****	****	****	****
		****	***	****
		-1111-		electede.
****	****	****	****	****
	ירי ירי ירי ירי	****	دار دار دار دار	ጥጥ ተ
	1	l	1	l

****	****	****	****	****

GDSVF&H\

58

****Certain information has been omitted and filed separately with the Commission. Confidential treatment has been requested with respect to the omitted portions.

****	****	****	****	****
****	****	****	****	****
****	****	****	****	****
****	****	****	***	****

Other PMDA Requests & Necessary Actions by Histogenics

****	****	***
****	***	****
****	***	****

GDSVF&H\

59

****CERTAIN INFORMATION HAS BEEN OMITTED AND FILED SEPARATELY WITH THE COMMISSION. CONFIDENTIAL TREATMENT HAS BEEN REQUESTED WITH RESPECT TO THE OMITTED PORTIONS.

CONSENT OF INDEPENDENT REGISTERED PUBLIC ACCOUNTING FIRM

We have issued our report dated March 15, 2018, with respect to the consolidated financial statements included in the Annual Report of Histogenics Corporation on Form 10-K for the year ended December 31, 2017. We consent to the incorporation by reference of said report in the Registration Statements of Histogenics Corporation on Forms S-3 (File No. 333-213980 and File No. 333-216741) and on Forms S-8 (File No. 333-201552, File No. 333-210075, File No. 333-212358, and File No. 333-216743).

/s/ GRANT THORNTON LLP

Hartford, Connecticut March 15, 2018

CERTIFICATION

I, Adam Gridley, certify that:

- 1. I have reviewed this annual report on Form 10-K of Histogenics Corporation;
- 2. Based on my knowledge, this report does not contain any untrue statements of a material fact or omit to state a material fact necessary to make the statements made, in light of the circumstances under which such statements were made, not misleading with respect to the period covered by this report;
- 3. Based on my knowledge, the consolidated financial statements, and other financial information included in this report, fairly present in all material respects the financial condition, results of operations and cash flows of the registrant as of, and for, the periods presented in this report;
- 4. The registrant's other certifying officer and I are responsible for establishing and maintaining disclosure controls and procedures (as defined in Exchange Act Rules 13a-15(e) and 15d-15(e)) and internal control over financial reporting (as defined in Exchange Act Rules 13a-15(f) and 15d-15(f)) for the registrant and have:
 - a. designed such disclosure controls and procedures, or caused such disclosure controls and procedures to be designed under our supervision, to ensure that material information relating to the registrant, including its consolidated subsidiaries, is made known to us by others within those entities, particularly during the period in which this report is being prepared;
 - b. designed such internal control over financial reporting, or caused such internal control over financial reporting to be designed under our supervision, to provide reasonable assurance regarding the reliability of financial reporting and the preparation of financial statements for external purposes in accordance with generally accepted accounting principles;
 - c. evaluated the effectiveness of the registrant's disclosure controls and procedures and presented in this report our conclusions about the effectiveness of the disclosure controls and procedures, as of the end of the period covered by this report based on such evaluation; and
 - d. disclosed in this report any change in the registrant's internal control over financial reporting that occurred during the registrant's most recent fiscal quarter (the registrant's fourth fiscal quarter in the case of an annual report) that has materially affected, or is reasonably likely to materially affect, the registrant's internal control over financial reporting.
- 5. The registrant's other certifying officer(s) and I have disclosed, based on our most recent evaluation of internal control over financial reporting, to the registrant's auditors and the audit committee of the registrant's board of directors (or persons performing the equivalent functions):
 - a. all significant deficiencies and material weaknesses in the design or operation of internal control over financial reporting which are reasonably likely to adversely affect the registrant's ability to record, process, summarize and report financial information; and
 - b. any fraud, whether or not material, that involves management or other employees who have a significant role in the registrant's internal control over financial reporting.

Date: March 15, 2018 /s/ Adam Gridley

Adam Gridley
President and Chief Executive Officer
(Principal Executive Officer)

CERTIFICATION

I, Jonathan Lieber, certify that:

- 1. I have reviewed this annual report on Form 10-K of Histogenics Corporation;
- 2. Based on my knowledge, this report does not contain any untrue statements of a material fact or omit to state a material fact necessary to make the statements made, in light of the circumstances under which such statements were made, not misleading with respect to the period covered by this report;
- 3. Based on my knowledge, the consolidated financial statements, and other financial information included in this report, fairly present in all material respects the financial condition, results of operations and cash flows of the registrant as of, and for, the periods presented in this report;
- 4. The registrant's other certifying officer and I are responsible for establishing and maintaining disclosure controls and procedures (as defined in Exchange Act Rules 13a-15(e) and 15d-15(e)) and internal control over financial reporting (as defined in Exchange Act Rules 13a-15(f) and 15d-15(f)) for the registrant and have:
 - a. designed such disclosure controls and procedures, or caused such disclosure controls and procedures to be designed under our supervision, to ensure that material information relating to the registrant, including its consolidated subsidiaries, is made known to us by others within those entities, particularly during the period in which this report is being prepared;
 - b. designed such internal control over financial reporting, or caused such internal control over financial reporting to be designed under our supervision, to provide reasonable assurance regarding the reliability of financial reporting and the preparation of financial statements for external purposes in accordance with generally accepted accounting principles;
 - c. evaluated the effectiveness of the registrant's disclosure controls and procedures and presented in this report our conclusions about the effectiveness of the disclosure controls and procedures, as of the end of the period covered by this report based on such evaluation; and
 - d. disclosed in this report any change in the registrant's internal control over financial reporting that occurred during the registrant's most recent fiscal quarter (the registrant's fourth fiscal quarter in the case of an annual report) that has materially affected, or is reasonably likely to materially affect, the registrant's internal control over financial reporting.
- 5. The registrant's other certifying officer(s) and I have disclosed, based on our most recent evaluation of internal control over financial reporting, to the registrant's auditors and the audit committee of the registrant's board of directors (or persons performing the equivalent functions):
 - a. all significant deficiencies and material weaknesses in the design or operation of internal control over financial reporting which are reasonably likely to adversely affect the registrant's ability to record, process, summarize and report financial information; and
 - b. any fraud, whether or not material, that involves management or other employees who have a significant role in the registrant's internal control over financial reporting.

Date: March 15, 2018 /s/ Jonathan Lieber

Jonathan Lieber Chief Financial Officer (Principal Financial and Accounting Officer)

CERTIFICATION

In connection with the Annual Report of Histogenics Corporation (the "Registrant") on Form 10-K for the annual period ended December 31, 2017 as filed with the Securities and Exchange Commission on the date hereof (the "Report"), the undersigned, Adam Gridley, President, Chief Executive Officer and Director of the Registrant, and Jonathan Lieber, Chief Financial Officer of the Registrant, certify, pursuant to 18 U.S.C. Section 1350, as adopted pursuant to Section 906 of the Sarbanes-Oxley Act of 2002, that to their respective knowledge:

- (1) The Report fully complies with the requirements of section 13(a) or 15(d) of the Securities Exchange Act of 1934; and
- (2) The information contained in the Report fairly presents, in all material respects, the financial condition and results of operations of the Registrant.

Date: March 15, 2018 /s/ Adam Gridley

Adam Gridley
President and Chief Executive Officer
(Principal Executive Officer)

Date: March 15, 2018 /s/ Jonathan Lieber

Jonathan Lieber Chief Financial Officer (Principal Financial and Accounting Officer)

This certification is made solely for the purposes of 18 U.S.C. Section 1350, subject to the knowledge standard contained therein, and not for any other purpose. A signed original of this written statement required by Section 906 has been provided to the Registrant and will be retained by the Registrant and furnished to the United States Securities and Exchange Commission or its staff upon request.

This certification accompanies the Form 10-K to which it relates, is not deemed filed with the Securities and Exchange Commission and is not to be incorporated by reference into any filing of the Registrant under the Securities Act of 1933 or the Securities Exchange Act of 1934, each as amended (whether made before or after the date of the Form 10-K), irrespective of any general incorporation language contained in such filing.